

# HPE Aruba Networking EdgeConnect SD-Branch

Address the entire remote branch user experience from edge to cloud with unified management, AlOps and security for wired, wireless and WAN networking



### Key features

- Unified SASE with HPE Aruba Networking SSE or orchestrated SSE integrations
- Policy enforcement firewall, Deep Packet Inspection, and IDS/IPS
- Web content classification, URL filtering, IP reputation, and geolocation filtering
- Scalable, cloud-native, multitenant orchestration with support of hub and spoke, hub mesh and branch mesh topologies
- High performance branch gateways with Zero Touch Provisioning (ZTP)

Address the entire remote branch user experience from edge to cloud with unified management, AlOps and security for wired, wireless and WAN networking.

As enterprises shift to cloud-based services and hybrid working, Software-Defined WAN (SD-WAN), a key component of Security Access Service Edge (SASE), is the answer to support cloud-based architectures and protect organizations from increasing cybersecurity risks.

HPE Aruba Networking EdgeConnect SD-Branch is an all-in-one solution that enables organizations to seamlessly deploy networking and security capabilities in branches and simplify local operations. The solution benefits from a tight integration with HPE Aruba Networking SSE (Security Service Edge) to form a unified SASE platform while offering advanced built-in security features such as IDS/IPS and web content filtering. It also integrates with other

technology components from HPE Aruba Networking such as wireless networking and switching, managed via a single console, HPE Aruba Networking Central, providing a consolidated, secure network infrastructure. Thanks to its advanced SD-WAN capabilities, EdgeConnect SD-Branch optimizes routing decisions and improves visibility across the LAN and WAN edge. Security features based on end-user roles, device type, and location context combined with intelligent LAN and WAN management make EdgeConnect SD-Branch solution ideal for branches in distributed enterprises.

Any organization with lean and centralized network teams can improve the time to deploy, manage and maintain branch networks, while enhancing the user experience and business operations. EdgeConnect SD-Branch Gateways are cloud-managed and enable organizations to deploy a full software defined branch (SD-Branch) solution.



#### Key features (continued)

- Licenses with unrestricted bandwidth for every SD-WAN gateway
- Policy-based routing for 3700+ applications and protocols
- Dynamic path optimization for high priority SaaS apps
- Optimized for Microsoft 365
- Virtual gateways and hub routing available for Amazon Web Services (AWS), Microsoft Azure and Google Cloud

# Intelligent LAN and WAN management

Through simplified workflows, managing a WAN can be completely orchestrated to improve the speed of deployment, network performance, and ongoing configuration changes. HPE Aruba Networking Central, an Al-powered network operations, assurance, and security platform, provides a single point of control to oversee every aspect of wired and wireless LAN, SD-WAN, and cloud across campus, branch, remote, and data center locations. Cloud advantages make it easy to configure and deploy and see data from branch gateways, headend gateways, and virtual gateways from HPE Aruba Networking. There is no on-premises management equipment to update or maintain.

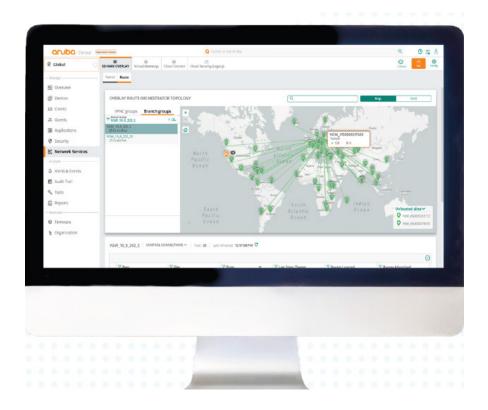
Additionally, HPE Aruba Networking Central includes a full-service AlOps solution that automates common troubleshooting activities. AlOps include Network Insights to automatically diagnose common network issues, Al Search to search troubleshooting tips and solution guides using natural language, and Al Assist to automatically collect log files and troubleshooting data. HPE Aruba Networking Central also offers third-party integrations with other IT platforms through APIs and webhooks.

# **Cloud-based orchestration**

Based on a cloud-native, multi-tenant architecture, HPE Aruba Networking Central provides end-to-end orchestration to easily distribute routes and build scalable and secure tunnels. WAN links are automatically discovered, and tunnels are orchestrated based on business and topological needs. The orchestrator only sets up tunnels between sites that need them. Similarly, routes are only advertised between gateways that have reachability between each other. The orchestrator also simplifies the deployment of virtual gateways within Amazon AWS, Google Cloud and Microsoft Azure public cloud infrastructure by automating cloud discovery, onboarding, and management.

#### **Unrestricted bandwidth**

Unlike other SD-WAN vendors, the HPE Aruba Networking EdgeConnect SD-Branch solution offers unrestricted bandwidth per every gateway license<sup>1</sup>. This means organizations have access to full hardware performance capabilities right out of the box—no upgrade purchases required.



<sup>&</sup>lt;sup>1</sup> Except for virtual gateways in the cloud

# **SD-Branch gateways**

#### **Gateways for Branch**

HPE Aruba Networking Branch Gateways are designed to support multiple WAN connections across broadband, MPLS, and LTE cellular links. The HPE Aruba Networking 9004-LTE Gateway includes integrated hardware-based LTE. All other Branch Gateways support USB port-based LTE. Software features include the ability to route and prioritize traffic being sent to the data center, public cloud infrastructure or the Internet. Each gateway also supports High Availability (HA) requirements (e.g., active/active and active/standby), making it ideal for sites that need full redundancy.

#### **Gateways for headend**

HPE Aruba Networking Gateways deployed in headend/data center environments act as VPN concentrators (VPNCs) to terminate traffic from branch sites, microbranch (access points only) sites and VPN end points. These gateways offer support for thousands of branch sites. For example, one or more headend gateways can be used to terminate IPsec tunnels established from branch gateways in a hub-and-spoke topology.

### Gateways for public cloud

HPE Aruba Networking virtual gateways are deployed in public cloud infrastructures, such as a Microsoft Azure Virtual Network (VNET), Amazon Web Services virtual private cloud (AWS VPC) or Google Cloud Virtual Private Cloud (Google VPC). These gateways serve as a virtual instance of a headend gateway, and enable seamless and secure connectivity for all branch and data center locations connecting to public clouds. Virtual gateways support public Internet and private connections such as Direct Connect.

Virtual gateways are managed by HPE Aruba Networking Central and include full orchestration that completely automates VNET/VPC discovery, subnet management, gateway onboarding, HA configuration and status monitoring.

Virtual gateways support up to 4 Gbps of throughput, with 1, 3, and 5 year subscription options.

# SD-WAN integration with public multi-cloud network

EdgeConnect SD-Branch gateway provides orchestrated secure branch connectivity directly to public cloud provider global backbone networks. This greatly simplifies the SD-WAN overlay by connecting branch locations directly to regional points of presence (PoPs) providing access to cloud resources within a region and across regions. The overlay also supports branch-to-branch communication without virtual gateways at each VPC. Cloud Connect, a service within HPE Aruba Networking Central, provides a single dashboard to streamline the management and operation of SD-WAN integrations with AWS Transit Gateway Network Manager and Microsoft Azure Virtual WAN.

#### **Microsoft features**

HPE Aruba Networking's integration with Microsoft 365, Teams and Skype for Business enables unique application insight that detects and prioritizes Microsoft traffic over less critical applications. HPE Aruba Networking Central also includes specific call quality heuristics for additional visibility.

## **Microsoft preferred solution**

HPE Aruba Networking Virtual Gateways are a Microsoft preferred solution on the <u>Azure Marketplace</u>. This means the gateway application has been validated by Microsoft experts as having proven competencies and capabilities that meet customer needs.

# Policy-based routing and supported protocols

With Policy-based Routing (PBR), traffic can be routed across multiple private or public WAN uplinks based on application type and link health, device profile, user role, and destination. Supported protocols include BGP, OSPF and static routes.

# SaaS optimization

SaaS Express ensures high-priority SaaS applications such as Microsoft 365, Dropbox, and Slack are operating at the highest level of performance when transiting over multiple Internet provider links. The solution uses the DPI engine to classify applications on the first packet.

SaaS Express connects users from a branch site to SaaS applications in a seamless and secure way, and constantly monitors the SaaS Quality of Experience (QoE). The interface includes a drill-down dashboard so the user can identify and perform root-cause analysis on SaaS performance-related issues.

This feature requires the HPE Aruba Networking Central SD-WAN Advanced License. For more information, please refer to the latest HPE Aruba Networking Central Order Guide.

# **Key WAN features**

#### **Overlay and Hybrid WAN Management**

HPE Aruba Networking EdgeConnect SD-Branch managed by HPE Aruba Networking Central introduces a new architecture that provides a network overlay for WAN connections to improve visibility and control across private and public connections (hybrid WAN).

#### **Orchestrated SD-WAN topologies**

HPE Aruba Networking Central provides route and tunnel orchestration to build different topologies (Hub and Spoke, Hub Mesh, Branch Mesh) that simplify the connectivity between all locations while providing resiliency and maximum flexibility. Hub and Spoke topologies easily allow branches to take the shortest path to the right resources, Hub Mesh allows building a fully transitive backbone network, and Branch Mesh seamlessly enables direct communications between network spokes (or branches).

#### **Site-to-Site VPNs**

Secure connections can also be established from one branch site to another, over a public Internet connection. This allows users from different locations to access network resources hosted within the corporate network without going through the data center.



Figure 1. HPE Aruba Networking Central WAN Health Dashboard

#### **Dynamic Path Steering (DPS)**

WAN traffic can be automatically routed over the best available uplink based on characteristics, such as WAN throughput, latency, jitter and packet loss. The solution also supports Forward Error Correction (FEC), to compensate any packet loss during traffic flow, improving application performance.

#### **WAN visibility**

With deep packet inspection technology, HPE Aruba Networking Central provides monitoring for application traffic that enters and exits a branch network – regardless of the uplink type. This makes it easy for IT to manage WAN environments that increasingly utilize public WAN connections.

#### **WAN compression**

Ideal for use during periods of network congestion, this WAN compression feature allows IT to send more traffic through the same WAN circuit at any given moment or timeframe.

#### **Unrestricted bandwidth**

HPE Aruba Networking Central licenses provide access to the full bandwidth specification for each gateway. No additional license upgrades required.

# **Key configuration features**

#### Simplified installation wizard

For easy configuration of branch gateways, HPE Aruba Networking Central provides users with a step-by-step navigation that simplifies provisioning of the network.

# **Configuration hierarchy**

Network settings can be pre-configured and customized in HPE Aruba Networking Central based on branch-specific requirements. Zero Touch Provisioning (ZTP) provides an easy and error-free deployment model.

#### **Zero Touch Provisioning (ZTP)**

Using Zero Touch Provisioning, the hardware gateways can be factory-shipped and deployed using HPE Aruba Networking Central. Settings can be applied based on configuration and other network-specific requirements.

#### Simple, mobile provisioning

The HPE Aruba Networking mobile installer app allows on-site personnel to easily onboard gateways. A central IT team can verify device location, licenses, and status with no additional steps required. This is available for iOS and Android.

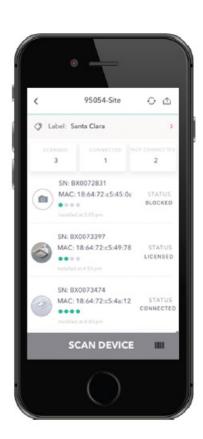
Data sheet Page 6

# **Key security features**

#### **Dynamic Segmentation**

To simplify and better secure wired and wireless network access, the branch gateway can automatically enforce per-user and per-device roles on wired and wireless networks. Integration with ClearPass Policy Manager allows for centralized role and policy management. This ensures consistent policy regardless of user role and device type, and eliminates the need to configure unnecessary SSIDs, ACLs, VLANs and subnets at every node in the network. HPE Aruba Networking Client Insights accurately identifies and classifies all wired and Wi-Fi connected user and IoT endpoints with Al-based insights for policy enforcement.

Large organizations often operate across complex, globally distributed networks. HPE Aruba Networking Central NetConductor automatically builds and orchestrates intelligent overlays using EVPN, VXLAN and BGP protocols, enabling role-based micro-segmentation and policy enforcement across complex, distributed networks. For more information on HPE Aruba Networking Dynamic Segmentation, please refer to the solution overview.



**Figure 2.** Example of the HPE Aruba Networking mobile installer app for device onboarding

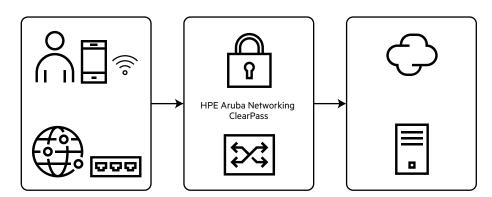


Figure 3. Isolate mobile from IoT traffic with Dynamic Segmentation

Data sheet Page 7

#### **Policy Enforcement Firewall (PEF)**

Included within the Foundational license, PEF allows for wired and wireless user and application traffic to be sent to a branch gateway through GRE tunnels for inspection.

Enforcement of policies based on user role, device type, application and location is accomplished through Dynamic Segmentation.

#### **Application visibility and control**

Also included in the Foundational license is an application visibility feature that uses Deep Packet Inspection (DPI) technology to evaluate and optimize performance and QoS policies for over 3700 applications and protocols, including encrypted and hidden traffic.

#### Web content filtering

The Web Content Classification (WebCC) bundle is part of the Foundational license and includes URL filtering, IP reputation, and geolocation filtering. URL filtering classifies more than 80 site categories by leveraging machine learning for speed and accuracy. The IP reputation service uses contextual and behavioral trends to determine an IP Reputation Index and makes a classification into five reputation tiers including Trustworthy, Low Risk, Moderate Risk, Suspicious, and High Risk. The geolocation filtering service associates source/destination IP addresses with location to allow or drop communications with certain known malicious countries.

#### Firewall logging

The HPE Aruba Networking Central firewall logging dashboard provides graphical and tabular displays of the effectiveness of gateway-enforced firewall rules across the corporate network. It starts with a global view of gateways with most blocked sessions. From there, drill-down for detailed blocked session information by source and destination IP address, and policy rule being enforced. Firewall logging is also included in the Foundational license.

#### Threat defense with IDS/IPS

To improve security against a growing attack surface, gateways deployed in SD-WAN mode add role and identity-based intrusion detection and prevention capabilities (IDS/IPS) on top of existing security features.

An advanced security dashboard provides IT teams with network-wide visibility, multi-dimensional threat metrics, threat intelligence data, correlation and incident management. This feature requires the appropriate HPE Aruba Networking Central security subscription license. Threat events can also be streamed to Security Information and Events Management (SIEM) systems such as Splunk to provide advanced visibility and monitoring.

#### **Unified SASE**

To enable hybrid working and tackle the security challenges of cloud computing, HPE Aruba Networking EdgeConnect SD-Branch integrates with HPE Aruba Networking SSE to build a unified SASE platform, meeting the increasing demand for integrated networking and security. As a unified SASE solution, it is easy to deploy thanks to a single, tightly integrated solution, including a simplified management.

HPE Aruba Networking SSE provides least-privilege access to users and authorized third-party users thanks to agent and agentless ZTNA (Zero Trust Network Access). It protects internet users against cyber threats with Secure Web Gateway (SWG), and ensures sensitive data remains protected in SaaS applications while preventing data from being lost with Cloud Access Security Broker (CASB). It offers an enhanced digital experience and productivity with Digital Experience Monitoring (DEM).

ZTNA, SWG, CASB and DEM share a single codebase where all policies are managed from a single user interface, making access control incredibly simple for IT admins. Additionally, the solution harmonizes access across the world via a cloud-backbone of Amazon Web Services (AWS), Microsoft Azure, Google Cloud and Oracle Cloud.

EdgeConnect SD-Branch also seamlessly integrates with third-party security vendors. The orchestration is fully automated using the Cloud Connect service from HPE Aruba Networking. HPE Aruba Networking gateways assume the role of an on-premises agent of centrally-hosted firewalls such as those provided by Palo Alto Networks and Check Point Software, or web security gateways such as Zscaler and Symantec.

Data sheet Page 8

# **Technical specifications\***

HPE Aruba Networking Branch Gateways (small and medium)

| Features                             | 9004                        | 9012¹                       | 7005                     | 7008                     | 7010             | 7024             |
|--------------------------------------|-----------------------------|-----------------------------|--------------------------|--------------------------|------------------|------------------|
| Deployment mode                      | Small/Medium                | Small/Medium                | Small                    | Small                    | Medium           | Medium           |
| Maximum clients                      | Up to 2,048 <sup>2</sup>    | Up to 2,048 <sup>2</sup>    | Up to 1,024 <sup>2</sup> | Up to 1,024 <sup>2</sup> | 2,048            | 2,048            |
| Maximum VLANs                        | 4096                        | 4096                        | 4096                     | 4096                     | 4096             | 4096             |
| Firewall throughput                  | 4 Gbps                      | 6 Gbps                      | 2 Gbps                   | 2 Gbps                   | 8 Gbps           | 8 Gbps           |
| Encrypted<br>throughput<br>(AES-CBC) | 4 Gbps                      | 4 Gbps                      | 1.2 Gbps                 | 1.2 Gbps                 | 2.6 Gbps         | 2.6 Gbps         |
| Active firewall sessions             | 64K/128K <sup>3</sup>       | 64K/128K <sup>3</sup>       | 64K                      | 64K                      | 32K              | 32K              |
| IDS/IPS throughput                   | Up to 1.1 Gbps <sup>4</sup> | Up to 1.1 Gbps <sup>4</sup> | N/A                      | N/A                      | N/A              | N/A              |
| WAN/LAN<br>Interfaces                | 4                           | 12                          | 4                        | 8                        | 16               | 24               |
| PoE in/out                           | _                           | Out; 120W                   | In; EO                   | Out; 100W                | Out; 150W        | Out; 400W        |
| USB (WAN)                            | Yes (1); USB 3.0            | Yes (1); USB 3.0            | Yes (1); USB 2.0         | Yes (2); USB 2.0         | Yes (2); USB 2.0 | Yes (1); USB 2.0 |
| Form factor/<br>footprint            | Desktop/1RU <sup>5</sup>    | Desktop/1RU                 | Desktop/1RU              | Desktop/1RU              | 1RU              | 1RU              |

 $<sup>^{1}</sup>$  9012 can be deployed as branch gateway or Headend Gateway with IDS/IPS (with appropriate license)

HPE Aruba Networking Branch Gateways (large)

| Features                       | 7030             | 7210             | 7220             | 7240XM           | 9114                       | 9240             |
|--------------------------------|------------------|------------------|------------------|------------------|----------------------------|------------------|
| Deployment mode                | Large            | Large            | Large            | Large            | Large                      | Large            |
| Maximum clients                | 4096             | 16K              | 24K              | 32K              | 10K                        | 32K              |
| Maximum VLANs                  | 4096             | 4096             | 4096             | 4096             | 4096                       | 4096             |
| Firewall throughput            | 8 Gbps           | 20 Gbps          | 40 Gbps          | 40 Gbps          | 20 Gbps                    | 20 Gbps          |
| Encrypted throughput (AES-CBC) | 2.6 Gbps         | 6 Gbps           | 20 Gbps          | 30 Gbps          | 20 Gbps                    | 20 Gbps          |
| Active firewall sessions       | 64K              | 2M               | 2M               | 2M               | 2M                         | 4M               |
| WAN/LAN Interfaces             | 8 (combo)        | 2 (combo)        | 2 (combo)        | 2 (combo)        | 4 (combo); 4 x 10G<br>SFP+ | 4 x 25G SFP28    |
| USB (WAN)                      | Yes (1); USB 2.0 | Yes (2); USB 3.0           | Yes (2); USB 3.0 |
| Form factor/footprint          | 1 RU                       | 1 RU             |

**HPE Aruba Networking Headend Gateways** 

| Features                             | 7010/7024               | 7030     | 7210   | 7220    | 7240XM  | 7280    | 9012     | 9114    | 9240    |
|--------------------------------------|-------------------------|----------|--------|---------|---------|---------|----------|---------|---------|
| Deployment<br>mode                   | VPN Concentrator (VPNC) | VPNC     | VPNC   | VPNC    | VPNC    | VPNC    | VPNC     | VPNC    | VPNC    |
| Encrypted<br>throughput<br>(AES-CBC) | 2.6 Gbps                | 2.6 Gbps | 7 Gbps | 22 Gbps | 30 Gbps | 45 Gbps | 3.5 Gbps | 20 Gbps | 20 Gbps |
| Maximum<br>tunnels                   | 256                     | 512      | 1,024  | 4,096   | 6,144   | 8,192   | 512      | 16,000  | 32,000  |
| Route scale                          | 4K                      | 4K       | 8K     | 16K     | 32K     | 32K     | 12K      | 12K     | 32K     |
| Form factor/<br>footprint            | 1RU                     | 1RU      | 1RU    | 1RU     | 1RU     | 1RU     | 1RU      | 1RU     | 1RU     |

 $<sup>\</sup>ensuremath{^{*}\text{For}}$  complete hardware specifications, please see the related datasheets.

 $<sup>^{\</sup>rm 2}$  The 9004 and 7005/7008 offers a base capacity license for up to 75 clients

<sup>&</sup>lt;sup>3</sup> 64K sessions with IDS/IPS and 128K without IDS/IPS

 $<sup>^4</sup>$  IDS/IPS throughput results based upon iMix traffic with zero loss input for AOS SD-WAN image 2.3 or AOS 10.2

<sup>&</sup>lt;sup>5</sup> RU can support two 9004 gateways side-by-side using an optional mount kit

#### **Data sheet**

HPE Aruba Networking Virtual Gateways (public cloud infrastructure)

| Features                    | Amazon Web Services<br>(AWS)   | Microsoft Azure  | Google Cloud   | VMware ESXi                          |
|-----------------------------|--|--|--|--------------------------------------|
| Deployment mode             | EC2 instance in VPC  | Linux VM instance in VNET  | VM instance in VPC   | VM instance using vSphere            |
| Virtual Gateway models      | 500 Mbps,<br>2 Gbps, 4 Gbps  | 500 Mbps,<br>2 Gbps, 4 Gbps  | 500 Mbps,<br>2 Gbps, 4 Gbps  | 500 Mbps,<br>2 Gbps, 4 Gbps          |
| Firewall throughput         | 500 Mbps,<br>2 Gbps, 4 Gbps  | 500 Mbps,<br>2 Gbps, 4 Gbps  | 500 Mbps,<br>2 Gbps, 4 Gbps  | 500 Mbps,<br>2 Gbps, 4 Gbps          |
| Virtual CPUs                | 4, 8 and 16 vCPU   | 4, 8 and 16 vCPU   | 4, 8 and 16 vCPU   | 4, 8 and 16 vCPU                     |
| Memory                      | 7.5 GB, 15 GB and 30 GB  | 14 GB, 16 GB and 32 GB   | 16 GB, 32 GB and 64 GB   | 7 GB, 15 GB and 30 GB                |
| Storage                     | 15 GB, 30 GB and 60 GB   | 15 GB, 30 GB and 60 GB   | 15 GB, 30 GB and 60 GB   | 15 GB, 30 GB and 60 GB               |
| Number of interfaces        | 4 (including a management interface)                                   | 4 (including a management interface)                                   | 4 (including a management interface)                                   | 4 (including a management interface) |
| Maximum tunnels (per model) | 1600, 4096 and 8192  | 1600, 4096 and 8192  | 1600, 4096 and 8192  | 1600, 4096 and 8192                  |
| Infrastructure costs        | BYOL + hosted service costs including compute, storage and egress data | BYOL + hosted service costs including compute, storage and egress data | BYOL + hosted service costs including compute, storage and egress data | N/A                                  |

For additional information on ordering and full gateway hardware specifications, please refer to:

- HPE Aruba Networking Central Ordering Guide
- HPE Aruba Networking 7000 Series Mobility Controller Data Sheet
- HPE Aruba Networking 7200 Series Mobility Controller Data Sheet
- HPE Aruba Networking 9000 Series Gateways Data Sheet
- HPE Aruba Networking Virtual Gateway Deployment Guide

Make the right purchase decision. Contact our presales specialists.



Visit ArubaNetworks.com

