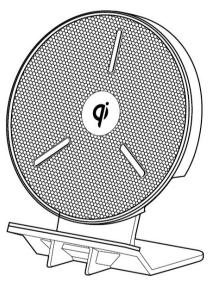


Hard-to-find made easy®

Wireless Charging Stand - 15W



Actual product may vary from photos

User Manual SKU#: QWCHSTAND

For the latest information and specifications visit www.startech.com/QWCHSTAND



Compliance Statements

FCC Compliance Statement

This equipment has been tested and found to comply with the limits for a Class B digital device, pursuant to part 15 of the FCC Rules. These limits are designed to provide reasonable protection against harmful interference in a residential installation. This equipment generates, uses and can radiate radio frequency energy and, if not installed and used in accordance with the instructions, may cause harmful interference to radio communications. However, there is no guarantee that interference will not occur in a particular installation. If this equipment does cause harmful interference to radio or television reception, which can be determined by turning the equipment off and on, the user is encouraged to try to correct the interference by one or more of the following measures:

Reorient or relocate the receiving antenna.

Increase the separation between the equipment and receiver.

Connect the equipment into an outlet on a circuit different from that to which the receiver is connected.

Consult the dealer or an experienced radio/TV technician for help

This device complies with part 15 of the FCC Rules. Operation is subject to the following two conditions: (1) This device may not cause harmful interference, and (2) this device must accept any interference received, including interference that may cause undesired operation. Changes or modifications not expressly approved by StarTech.com could void the user's authority to operate the equipment.

Industry Canada Statement

This Class B digital apparatus complies with Canadian ICES-003.

Cet appareil numérique de la classe [B] est conforme à la norme NMB-003 du Canada.

CAN ICES-3 (B)/NMB-3(B)

This device complies with Industry Canada licence-exempt RSS standard(s). Operation is subject to the following two conditions:

(1) This device may not cause interference, and (2) This device must accept any interference, including interference that may cause undesired operation of the device.

Le présent appareil est conforme aux CNR d'Industrie Canada applicables aux appareils radio exempts de licence. L'exploitation est autorisée aux deux conditions suivantes:

(1) l'appareil ne doit pas produire de brouillage, et (2) l'utilisateur de l'appareil doit accepter tout brouillage radioélectrique subi, même si le brouillage est susceptible d'en compromettre le fonctionnement.

IC Radiation Exposure Statement

This equipment complies with IC RSS-102 radiation exposure limit set forth for an uncontrolled environment. This equipment should be installed and operated with minimum distance 0.5cm between the radiator and your body.

Use of Trademarks, Registered Trademarks, and other Protected Names and Symbols

This manual may make reference to trademarks, registered trademarks, and other protected names and/or symbols of third-party companies not related in any way to StarTech.com. Where they occur these references are for illustrative purposes only and do not represent an endorsement of a product or service by StarTech.com, or an endorsement of the product(s) to which this manual applies by the third-party company in question. Regardless of any direct acknowledgement elsewhere in the body of this document, StarTech.com hereby acknowledges that all trademarks, registered trademarks, service marks, and other protected names and/or symbols contained in this manual and related documents are the property of their respective holders.



Safety Statements

Safety Measures

- Wiring terminations should not be made with the product and/or electric lines under power.
- Cables (including power and charging cables) should be placed and routed to avoid creating electric, tripping or safety hazards.

Mesures de sécurité

- Les terminaisons de câblâge ne doivent pas être effectuées lorsque le produit et/ou les câbles électriques sont sous tension.
- Les câbles (y compris les câbles d'alimentation et de chargement) doivent être placés et acheminés de façon à éviter tout risque électrique, de chute ou de sécurité

安全対策

- ・ 電源が入っている状態の製品または電線の終端処理を行わないでください。
- 、ケーブル(電源ケーブルと充電ケーブルを含む)は、適切な配置と引き回し を行い、電気障害やつまづきの危険性など、安全上のリスクを回避するよう にしてください。

Misure di sicurezza

- I terminiali dei fili elettrici non devono essere realizzate con il prodotto e/o le linee elettriche sotto tensione.
- I cavi (inclusi i cavi di alimentazione e di ricarica) devono essere posizionati e stesi in modo da evitare pericoli di inciampo, rischi di scosse elettriche o pericoli per la sicurezza.

Säkerhetsåtgärder

- Montering av kabelavslutningar får inte göras när produkten och/eller elledningarna är strömförda.
- Kablar (inklusive elkablar och laddningskablar) ska dras och placeras på så
 sätt att risk för snubblingsolyckor och andra olyckor kan undvikas.

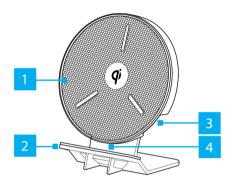


Table of Contents

Compliance Statements	1
Safety Statements	2
Product Diagram	4
Product Information	5
Package Content	5
Requirements	5
Powering the Wireless Charging Stand	6
Using the Wireless Charging Stand	7
LED Indicators	8



Product Diagram



1	Wireless Charging Pad
2	Stand
3	AC Power Connector (side)
4	LED Indicator (bottom)



Product Information

Package Content

- Wireless Charging Stand x 1
- AC Power Adapter x 1

Requirements

For the latest requirements, please visit <u>www.startech.com/</u> <u>QWCHSTAND</u>


Devices

- Samsung[™] 10W Fast Charge
- iPhone 7.5W Fast Charge
- Qi 5W



Powering the Wireless Charging Stand

• Connect the AC Power Adapter to the AC Power Connector on the Wireless Charging Stand and the other end to an AC Electrical Outlet.




Connecting the AC Power Adapter



Using the Wireless Charging Stand

 (Optional) Adjust the height of the Wireless Charging Stand by pulling the Wireless Charging Pad up, away from the Stand.



Adjusting the Height

 When you have the Wireless Charging Stand at the correct height, place the Device you want to charge on the stand either horizontally or vertically. Ensure that the back of the Device is resting against the Charging Pad at the proper height.



Charging a Device



LED Indicators

LED	Function	
Blue	Indicates that the device is properly charging.	
Blue Flashing	Indicates that the device is charging at a lower voltage.	
Red	Indicates that the Wireless Charging Stand is not working correctly. You may need to reposition the Device .	
Red Flashing	Indicates that the device you are trying to charge is not compatible with the Wireless Charging Stand.	
Off	Indicates that the device is fully charged.	



Warranty Information

This product is backed by a two-year warranty.

For further information on product warranty terms and conditions, please refer to <u>www.startech.com/warranty</u>.

Limitation of Liability

In no event shall the liability of StarTech.com Ltd. and StarTech.com USA LLP (or their officers, directors, employees or agents) for any damages (whether direct or indirect, special, punitive, incidental, consequential, or otherwise), loss of profits, loss of business, or any pecuniary loss, arising out of or related to the use of the product exceed the actual price paid for the product.

Some states do not allow the exclusion or limitation of incidental or consequential damages. If such laws apply, the limitations or exclusions contained in this statement may not apply to you.



Hard-to-find made easy. At StarTech.com, that isn't a slogan. It's a promise.

StarTech.com is your one-stop source for every connectivity part you need. From the latest technology to legacy products — and all the parts that bridge the old and new — we can help you find the parts that connect your solutions.

We make it easy to locate the parts, and we quickly deliver them wherever they need to go. Just talk to one of our tech advisors or visit our website. You'll be connected to the products you need in no time.

Visit www.startech.com for complete information on all StarTech.com products and to access exclusive resources and time-saving tools.

StarTech.com is an ISO 9001 Registered manufacturer of connectivity and technology parts. StarTech.com was founded in 1985 and has operations in the United States, Canada, the United Kingdom and Taiwan servicing a worldwide market.

Reviews

Share your experiences using StarTech.com products, including product applications and setup, what you love about the products, and areas for improvement.

StarTech.com Ltd.	StarTech.com LLP	StarTech.com Ltd.	
45 Artisans Cres.	2500 Creekside Pkwy.	Unit B, Pinnacle	
London, Ontario	Lockbourne, Ohio	15 Gowerton Rd.,	
N5V 5E9	43137 Brackmills		
Canada U.S.A	U.S.A.	Northampton	
		NN4 7BW	
		United Kingdom	
FR: startech.com/fr	ES: startech.com/es	IT: <u>startech.com/it</u>	
DE: startech.com/de	NL: startech.com/nl	JP: <u>startech.com/jp</u>	