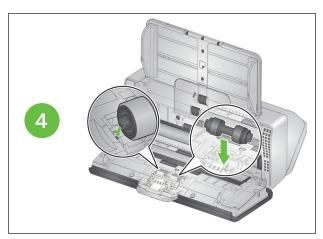
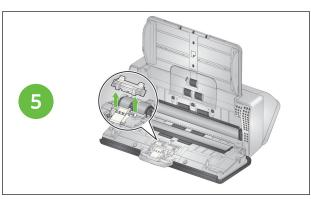
Cleaning and replacing the separation roller





Support Information

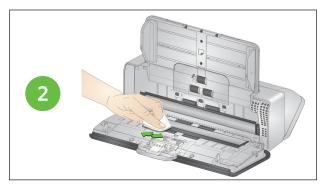
www.AlarisWorld.com/go/E1025support www.AlarisWorld.com/go/E1035support

When contacting support, have the following available:

- A description of your problem
- Scanner model and serial number
- Computer configuration
- Software application you are using

Cleaning the imaging area





Supplies and Consumables

www.AlarisWorld.com/go/E1025support www.AlarisWorld.com/go/E1035support

© 2018 Kodak Alaris Inc. TM/MC/MR: Alaris A-61908 / Part #5K7834 September 2018

All trademarks and trade names used are the property of their respective holders. The Kodak trademark and trade dress are used under license from Eastman Kodak Company.



Alaris

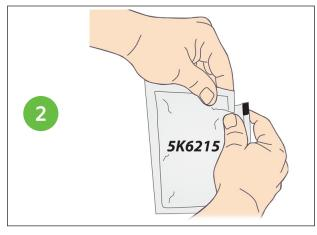
E1000 Series Scanners

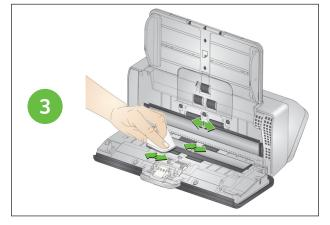
Reference Guide



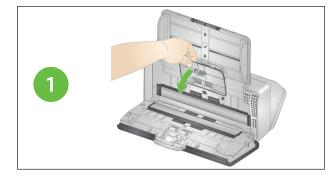
Cleaning the rollers





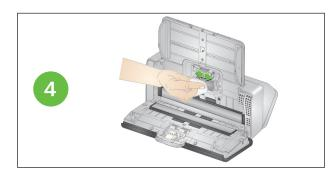


Cleaning the feed rollers









Cleaning and replacing the separation roller

