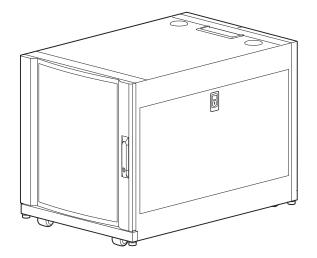


NetShelter[™] SX 12 U and 18 U Cabinets

Guide for Receiving, Unpacking, and Moving

AR3003, AR3006, AR3103, AR3106



IMPORTANT SAFETY INSTRUCTIONS

A CAUTION

HEAVY EQUIPMENT HAZARD

• Do NOT attempt to move the cabinet without assistance. Use a pallet jack or forklift to move the cabinet while it is still on its shipping pallet.

- Use caution when moving the cabinet on its casters.
- Push the cabinet from the front or back to move it.

Failure to follow these instructions can result in injury or equipment damage.



Receiving

Inspect the exterior packaging

Before unpacking the shipment, verify that the labeled boxes match the bill of lading and carefully inspect the exterior of the shipment immediately upon receipt.

Inspect the Equipment

Once you have unpacked the cabinet, carefully inspect it for visible signs of shipping damage. If you detect shipping damage, contact your shipping company and APC by Schneider Electric Customer Support at the number listed on the yellow label on the front of the cabinet or at **www.apc.com**.

Tools Required (not provided)


12/2018

2809-066

© 2018 APC by Schneider Electric. All rights reserved.



Unpacking



NOTICE

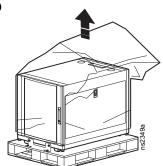
Leaving the cabinet uncovered and exposed to the elements will cause damage and void the factory warranty.



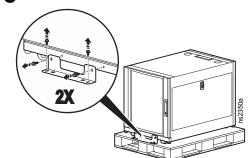
The shipping materials are recyclable. Save them for later use, or dispose of them appropriately.



6



6



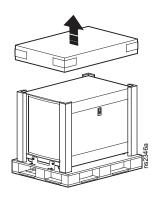
Customer support and warranty information is available at www.apc.com.

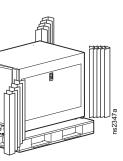
Worldwide Customer Support

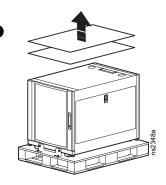
<u>`</u>```

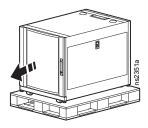
0











Ø