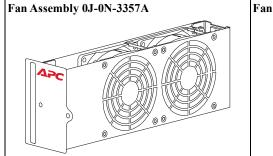
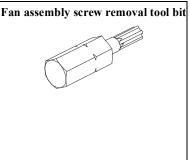


by Schneider Electric

Smart-UPS[™] Industrial UPS Fan Assembly Replacement Guide

Package Contents





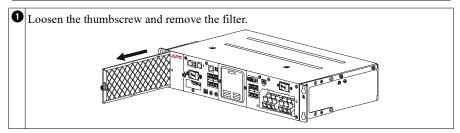
Fan Assembly Replacement

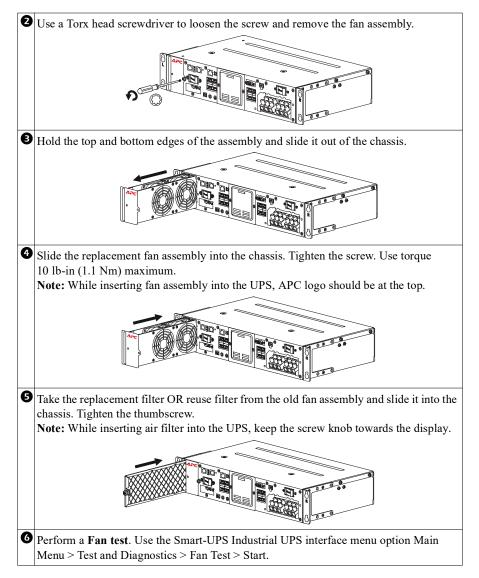
RISK OF ELECTRIC SHOCK

- Removing the fan assembly without shutting down the UPS will expose live parts within the UPS enclosure.
- Turn off the output, mains supply and battery circuit breaker before removing the fan assembly.
 Note: If Service Bypass Panel (SBP) used, transfer the load from UPS to SBP, then turn off the output and battery circuit breaker before

to SBP, then turn off the output and battery circuit breaker before replacing the fan.

Failure to follow these instructions could result in minor or moderate injury.





User Documentation Link

Refer the link or scan the QR code to access the user documentation: https://d.go2se.com/indups2k



© 2019 APC by Schneider Electric. APC, the APC logo, and Smart-UPS Industrial UPS are owned by Schneider Electric Industries S.A.S. or their affiliated companies. All other trademarks are property of their respective owners.

EN 990-6209 08/2019