
# Overview

# HP ProDesk 400 G4 Desktop Mini Business PC



- 1. USB 3.1 Gen 1 port
- 2. USB 3.1 Gen 1 (charge support up to 5V/1.5A)
- 3. Headphone Jack

### <u>Not Shown</u>

(2) M.2 (1 as M.2 2230 socket for WLAN/BT and 1 as M.2 2280/2230 socket for storage)

(1) 2.5" internal storage drive bay

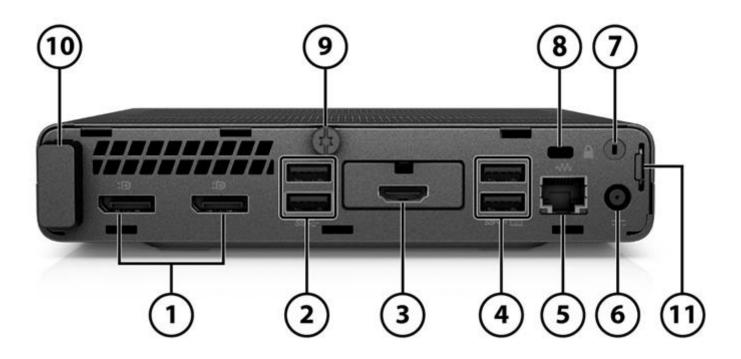
1. Upgradeable to USB 3.1 Gen 2 port if configured with additional video port

- 4. Universal Audio Jack with CTIA headset support
- 5. Hard drive activity light
- 6. Dual-state power button



Overview

# HP ProDesk 400 G4 Desktop Mini Business PC



- 1. (2) Dual-Mode DisplayPort<sup>™</sup> 1.2 (DP++)<sup>2</sup>
- 2. (2) USB 3.1 Gen 1 ports <sup>3</sup>
- Configurable I/O Port (Choice of DisplayPort<sup>™</sup> 1.2, HDMI<sup>™</sup> 2.0, VGA, USB Type-C<sup>™</sup> with Display Output or Serial)<sup>2</sup>
- 4. (2) USB 2.0 ports (Supporting wake from S4/S5 with keyboard/mouse connected and enabled in BIOS)
- 5. RJ45 network connector
- 6. Power connector
- 1. Must be configured at time of purchase

2. When configurable I/O port has been configured, one DisplayPort™ may be blocked in select configurations

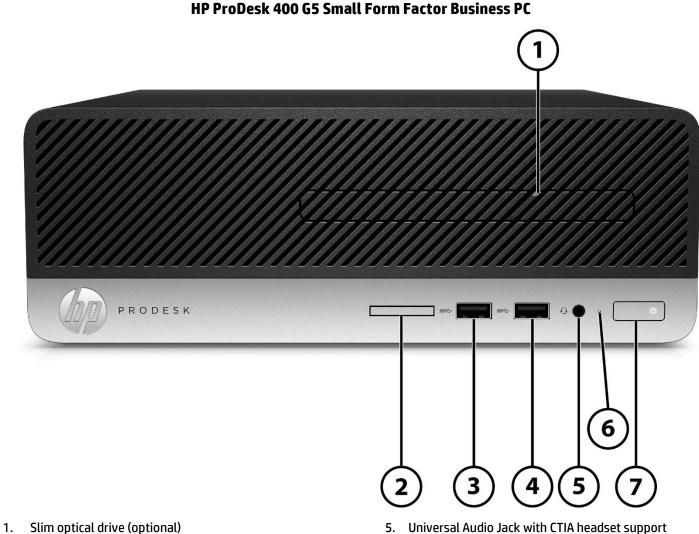
3. Upgradeable to USB 3.1 Gen 2 ports if configured with additional video port.

- 7. External WLAN antenna opening<sup>1</sup>
- 8. Standard lock slot (10 mm)
- 9. Cover release thumbscrew
- 10. Internal WLAN antenna cover
- 11. Padlock loop



### Overview

QuickSpecs



- 2. SD card 3.0 reader (optional)
- 3. USB 3.1 Gen 1 port
- 4. USB 3.1 Gen 1 port (charge support up to 5V/1.5A)

### Not Shown

(1) PCI Express x16

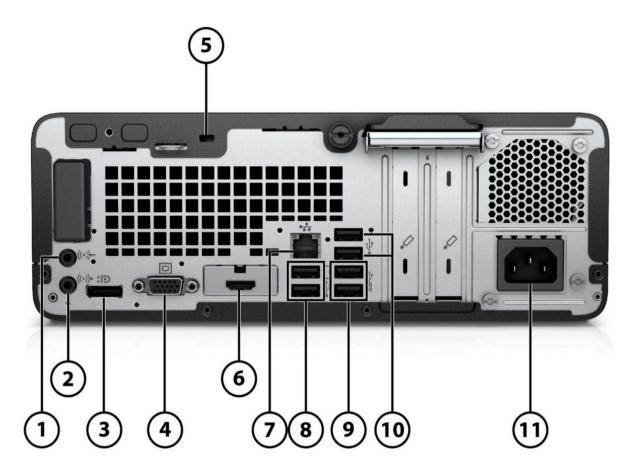
(1) PCI Express x1

(2) M.2 (1 as M.2 2230 socket for WLAN/BT and 1 as M.2 2280/2230 socket for storage)

- 5. Universal Audio Jack with CTIA headset support
- 6. Hard drive activity light
- 7. Dual-state power button

### Overview

# HP ProDesk 400 G5 Small Form Factor Business PC



- 1. Audio-in connector
- 2. Audio-out connector
- 3. (1) Dual-Mode DisplayPort<sup>™</sup> 1.2 (DP++)
- 4. (1) VGA Port
- 5. Standard lock slot
- (1) Configurable I/O Port (Choice of DisplayPort<sup>™</sup> 1.2, HDMI<sup>™</sup> 2.0, VGA, USB Type-C<sup>™</sup> with Display Output, and Serial Port)

### <u>Not Shown</u>

### Port

Optional PS/2 (2ports) & serial port card (connected with PCA via flyer cable)

Optional 4 Serial Port PCIe Card" under

- 7. RJ-45 (network) jack
- 8. (2) USB2.0 ports (Supporting wake from S4/S5 with keyboard/mouse connected and enabled in BIOS)
- 9. (2) USB 3.1 Gen 1 port
- 10. (2) USB2.0 ports
- 11. Power cord connector

### Bay

(1) 9.5mm internal optical drive bay

(1) 3.5" internal storage drive bay or (2) 2.5"  $^{\rm 1}$  internal storage drive bays


1. SFF can be configured with either (1) 3.5" or (2) 2.5" internal storage drive (2.5-inch drive needs adapter that can only be purchased when configuring the PC from factory with a 2.5" drive)



### Overview

QuickSpecs

### HP ProDesk 400 G5 Microtower Business PC



4.

5.

6.

Universal Audio Jack with CTIA headset support

(2) USB 3.1 Gen 1 port<sup>1</sup>

SD card 3.0 reader (optional)

- 1. Slim optical drive (optional)
- 2. Dual-state power button
- 3. Hard drive activity light

#### **Not Shown**

(1) PCI Express x16

(2) PCI Express x1<sup>2</sup>


(2) M.2 (1 as M.2 2230 socket for WLAN/BT and 1 as M.2 2280/2230 socket for storage)

1. The four USB 3.1 Gen 1 ports on MT will all be moved to front side on HP ProDesk 480 G5 Microtower 2. It will be PCI Express x1 and PCI on HP ProDesk 480 G5 Microtower



# Overview

QuickSpecs



### HP ProDesk 400 G5 Microtower Business PC

- 1. Audio-out connector
- 2. (1) Dual-Mode DisplayPort<sup>™</sup> 1.2 (DP++)
- 3. (1) VGA Port
- (1) Configurable I/O Port (Choice of DisplayPort<sup>™</sup> 1.2, HDMI<sup>™</sup>
   2.0, VGA, USB Type-C<sup>™</sup> with Display Output, and Serial Port)
- 5. (2) USB2.0 ports (Supporting wake from S4/S5 with keyboard/mouse connected and enabled in BIOS)
- 6. (2) USB 3.1 Gen 1 port<sup>1</sup>

#### **Not Shown**

#### Port

Optional PS/2 (2 ports) & serial port card (connected with PCA via flyer cable)<sup>2</sup>

Optional 4 Serial Port PCIe Card" under

- 7. Audio-in connector
- 8. Standard lock slot
- 9. RJ-45 (network) jack
- 10. Serial Port<sup>2</sup> (Optional)
- 11. (2) USB2.0 ports
- 12 Power cord connector

#### Bay


(1) 9.5mm internal optical drive bay
(1) 3.5" internal storage drive bay
(1) 3.5" internal storage drive bay or (1) 2.5" internal storage drive bay

- 1. The rear USB3.1 Gen1 ports will be moved to the front side on HP ProDesk 480 G5 Microtower
- 2. Only one of "(1) Serial port" or "PS/2 and serial port card" may be configured at the same time



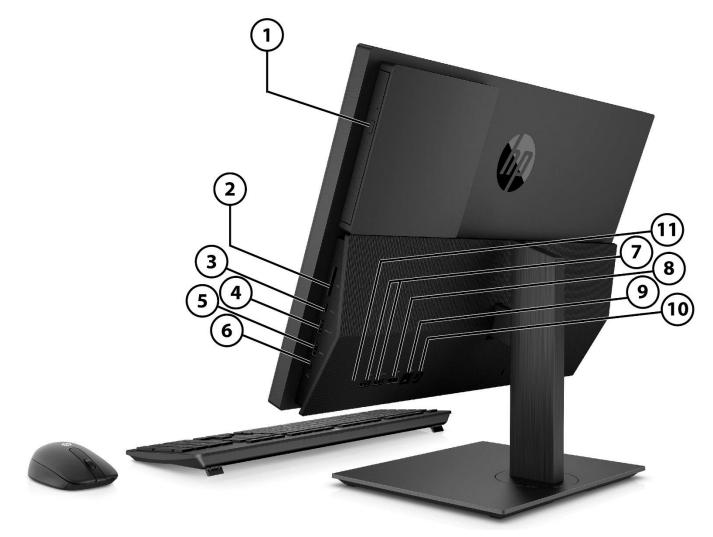


Overview



### Overview

QuickSpecs



HP ProOne 400 G4 23.8" All-in-One Business PC (Non-Touch)


### **Rear and side components**

- 1. Optical disc drive (optional)
- 2. SD media card reader
- USB 2.0 or 3.1 Gen 2 Type-C<sup>™</sup> port<sup>1</sup> (charge support up to 5V/3A)
- 4. USB 3.1 Gen 1 or Gen 2 (charge support up to 5V/1.5A)<sup>1</sup>
- 5. USB 3.1 Gen 1 or Gen 2 port<sup>1</sup>
- 6. Universal Audio Jack with CTIA headset support
- (2) USB 3.1 Gen 1 port (Supporting wake from S4/S5 with keyboard/mouse connected and enabled in BIOS)
- 8. Dual-Mode DisplayPort<sup>™</sup> 1.2 (DP++)
- 9. RJ45 network connector
- 10. Power connector
- 11. Configurable I/O Port (Choice of DisplayPort<sup>™</sup> 1.2, HDMI<sup>™</sup> 2.0 or Serial)

1. Upgradeable to USB 3.1 Gen 2 port if configured with additional video port and/or Intel® vPro™



Overview



- 1. Webcam light
- 2. HD webcam (optional)
- 3. Webcam privacy shutter

- 4. Microphone
- 5. Speakers (optional)

### Overview

QuickSpecs



# HP ProOne 400 G4 20.0" All-in-One Business PC (Non-Touch)

### **Rear and side components**

7.

- 1. Optical disc drive (optional)
- 2. SD media card reader
- USB 2.0 or 3.1 Gen 2 Type-C<sup>™</sup> port<sup>1</sup> (charge support up 8. to 5V/3A)
   9.
- 4. USB 3.1 Gen 1 or Gen 2 (charge support up to 5V/1.5A)<sup>1</sup>
- 5. USB 3.1 Gen 1 or Gen 2 port<sup>1</sup>
- 6. Universal Audio Jack with CTIA headset support
- (2) USB 3.1 Gen 1 port (Supporting wake from S4/S5 with keyboard/mouse connected and enabled in BIOS)
- Dual-Mode DisplayPort™ 1.2 (DP++)
- RJ45 network connector
- 9. RJ45 network connector
- 10. Power connector
- Configurable I/O Port (Choice of DisplayPort<sup>™</sup>1.2) HDMI<sup>™</sup>
   2.0 or Serial)

1. Upgradeable to USB 3.1 Gen 2 port if configured with additional video port and/or Intel® vPro™



# Standard Features and Configurable Components (availability may vary by country)

### AT A GLANCE

- Choice of four form factors: Microtower, Small Form Factor, Desktop Mini, and All-in-One
- HP developed and engineered UEFI v2.6 BIOS supporting security, manageability and software image stability
- Latest Intel<sup>®</sup> 300 Series chipsets supporting latest Intel<sup>®</sup> 8 Generation Core<sup>™</sup> processors<sup>1</sup>, featuring integrated Intel<sup>®</sup> UHD Graphics
- Processor support up to 65W for MT/SFF/AiO and up to 35W for Desktop Mini
- Intel<sup>®</sup> Optane<sup>™</sup> memory available as optional feature
- Choice of Windows 10 Professional, Windows 10 Home, and FreeDOS
- Integrated 10/100/1000 Ethernet Controller, with optional 802.11ac Wi-Fi and/or Bluetooth® 5.0
- Up to 32GB of DDR4 Synchronous Dynamic Random Access Memory (SDRAM)
- Support for up to three video outputs via two standard video connectors and an optional third video port connector which provides the following choices: DisplayPort<sup>™</sup> 1.2, HDMI<sup>™</sup> 2.0, VGA, or USB Type-C<sup>™</sup> with Display Output on MT/SFF/DM
- Optional Serial port available on all form factors
- Optimized chassis design for 400 G5 SFF enabling dual 2.5" internal storage drives
- New stylish micro-edge display bezel on 23.8" display variant All-in-One
- Optional Intel<sup>®</sup> vPro<sup>™</sup> Technology on All-in-Ones (vPro<sup>™</sup> is optional and requires factory configuration, available with Core i5 and Core i7 processors only)<sup>4</sup>
- Trusted Platform Module (TPM) 2.0<sup>2</sup>
- HP BIOSphere Gen4
- HP Client Security Manager Gen4
- HP Sure Click
- HP Manageability Integration Kit Gen2
- HP Image Assistant Gen3
- HP Support Assistant
- High efficiency energy saving power supply
- ENERGY STAR<sup>®</sup> certified. EPEAT <sup>®</sup> 2019 registered where applicable. EPEAT <sup>®</sup> registration varies by country. See <a href="http://www.epeat.net">http://www.epeat.net</a> for registration status by country.<sup>5</sup> Search keyword generator on HP's 3rd party option store for solar generator accessories at <a href="http://www.hp.com/go/options">http://www.hp.com/go/options</a>.
- Optimized for Skype<sup>®</sup> for Business for All-in-One
- PC chassis and all internal components and modules are manufactured with low halogen content<sup>3</sup> (Desktop Mini and Allin-One only)
- Low halogen<sup>3</sup>
- Dust filter available for MT/SFF/DM
- Protected by HP Services, including limited warranties up to 3-3-3 (terms and conditions vary by country; certain restrictions and exclusions apply); Care Packs available with up to 5 years Next Business Day Onsite Hardware Support
- Compliance with CE (Class B) / FCC (Class B) / UL (UL609501) / CSA (CSA C22.2 No.60950-1-07) / ICES-003 / CCC / VCCI (Class B) / KCC (Class B)

1. Multi core is designed to improve performance of certain software products. Not all customers or software applications will necessarily benefit from use of this technology. Performance and clock frequency will vary depending on application workload and your hardware and software configurations. Intel's numbering, branding and/or naming is not a measurement of higher performance

2. In some scenarios, machines pre-configured with Windows OS might ship with TPM turned off

3. External power supplies, power cords, cables and peripherals are not low halogen. Service parts obtained after purchase may not be low halogen. 4. Some functionality of vPro technology, such as Intel Active management technology and Intel Virtualization technology, requires additional 3rd party software in order to run. Availability of future "virtual appliances" applications for Intel vPro technology is dependant on 3rd party software providers. Compatibility of this generation of Intel vPro technology-based hardware with with future "virtual appliances" is yet to be determined. 5. Based on US EPEAT® registration according to IEEE 1680.1-2018 EPEAT®. Status varies by country. Visit http://www.epeat.net for more information.

# NOTE: See important legal disclosures for all listed specs in their respective features sections.



### **PRODUCT NAME**

HP ProDesk 400 G4 DM Business PC HP ProDesk 400 G5 SFF HP ProDesk 400 G5 MT HP ProOne 400 G4 20.0-inch All-in-One Business PC; HP ProOne 400 G4 23.8-inch All-in-One Business PC

### **OPERATING SYSTEM**

Preinstalled

Windows® 10 Pro 64<sup>1</sup> Windows® 10 Pro 64 (National Academic License)<sup>1,2</sup> Windows® 10 Home 64<sup>1</sup> Windows® 10 Home Single Language 64<sup>1</sup> FreeDos

1. Not all features are available in all editions or versions of Windows. Systems may require upgraded and/or separately purchased hardware, drivers, software or BIOS update to take full advantage of Windows functionality. Windows 10 is automatically updated, which is always enabled. ISP fees may apply and additional requirements may apply over time for updates. See http://www.windows.com/.

2. Some devices for academic use will automatically be updated to Windows 10 Pro Education with the Windows 10 Anniversary Update. Features vary; see https://aka.ms/ProEducation for Windows 10 Pro Education feature information.

**NOTE:** Your product does not support Windows 8 or Windows 7. In accordance with Microsoft's support policy, HP does not support the Windows® 8 or Windows 7 operating system on products configured with Intel® and AMD 7th generation and forward processors or provide any Windows® 8 or Windows 7 drivers on http://www.support.hp.com

### CHIPSET

	<u>DM</u>	<u>SFF</u>	<u>MT</u>	<u>Ai0</u>
Intel® Q370				X
Intel® B360	X	X	X	

### PROCESSORS

Intel® 8th Generation Core™ Processors	<u>DM</u>	<u>SFF</u>	<u>MT</u>	<u>Ai0</u>
Intel <sup>®</sup> Core <sup>™</sup> i7 8700 Processor <sup>1,</sup> 65W 3.2 GHz base frequency Up to 4.6 GHz max. turbo frequency with Intel <sup>®</sup> Turbo Boost Technology <sup>3</sup> 12 MB cache, 6 cores, 12 threads		X	X	X
Intel® UHD Graphics 630 Supports DDR4 memory up to 2666 MT/s data rate				
Intel <sup>®</sup> Core <sup>™</sup> i7+ 8700 Processor (Core i7 and Intel <sup>®</sup> Optane <sup>™</sup> ) <sup>1,2</sup> 65W 3.2 GHz base frequency Up to 4.6 GHz max. turbo frequency with Intel <sup>®</sup> Turbo Boost Technology <sup>3</sup> 12 MB cache, 6 cores, 12 threads Intel <sup>®</sup> UHD Graphics 630 Supports DDR4 memory up to 2666 MT/s data rate		X	X	X
Intel <sup>®</sup> Core <sup>™</sup> i7 8700T Processor <sup>1</sup> 35W 2.4 GHz base frequency Up to 4.0 GHz max. turbo frequency with Intel <sup>®</sup> Turbo Boost Technology <sup>3</sup> 12 MB cache, 6 cores, 12 threads Intel <sup>®</sup> UHD Graphics 630 Supports DDR4 memory up to 2666 MT/s data rate	X			X
Intel <sup>®</sup> Core <sup>™</sup> i7+ 8700T Processor (Core i7 and Intel <sup>®</sup> Optane <sup>™</sup> ) <sup>1,2</sup> 35W 2.4 GHz base frequency Up to 4.0 GHz max. turbo frequency with Intel <sup>®</sup> Turbo Boost Technology <sup>3</sup> 12 MB cache, 6 cores, 12 threads Intel <sup>®</sup> UHD Graphics 630 Supports DDR4 memory up to 2666 MT/s data rate	X			X
Intel® Core™ i5 8600 Processor <sup>1</sup> 65W 3.1 GHz base frequency Up to 4.3 GHz max. turbo frequency with Intel® Turbo Boost Technology <sup>3</sup> 9 MB cache, 6 cores, 6 threads Intel® UHD Graphics 630 Supports DDR4 memory up to 2666 MT/s data rate		X	X	X



	DM	SFF	МТ	AiO
Intel <sup>®</sup> Core <sup>™</sup> i5+ 8600 Processor (Core i5 and Intel <sup>®</sup> Optane <sup>™</sup> ) <sup>1,2</sup> 65W 3.1 GHz base frequency Up to 4.3 GHz max. turbo frequency with Intel <sup>®</sup> Turbo Boost Technology <sup>3</sup>		x	X	X
9 MB cache, 6 cores, 6 threads Intel® UHD Graphics 630 Supports DDR4 memory up to 2666 MT/s data rate				
Intel <sup>®</sup> Core <sup>™</sup> i5 8600T Processor <sup>1</sup> 35W 2.3 GHz base frequency Up to 3.7 GHz max. turbo frequency with Intel <sup>®</sup> Turbo Boost Technology <sup>3</sup> 9 MB cache, 6 cores, 6 threads Intel <sup>®</sup> UHD Graphics 630 Supports DDR4 memory up to 2666 MT/s data rate	X			X
Intel <sup>®</sup> Core <sup>™</sup> i5+ 8600T Processor (Core i5 and Intel <sup>®</sup> Optane <sup>™</sup> ) <sup>1,2</sup> 35W 2.3 GHz base frequency Up to 3.7 GHz max. turbo frequency with Intel <sup>®</sup> Turbo Boost Technology <sup>3</sup> 9 MB cache, 6 cores, 6 threads Intel <sup>®</sup> UHD Graphics 630 Supports DDR4 memory up to 2666 MT/s data rate	X			X
Intel® Core™ i5 8500 Processor <sup>1</sup> 65W 3.0 GHz base frequency Up to 4.1 GHz max. turbo frequency with Intel® Turbo Boost Technology <sup>3</sup> 9 MB cache, 6 cores, 6 threads Intel® UHD Graphics 630 Supports DDR4 memory up to 2666 MT/s data rate		X	X	X
Intel <sup>®</sup> Core <sup>™</sup> i5+ 8500 Processor (Core i5 and Intel <sup>®</sup> Optane <sup>™</sup> ) <sup>1,2</sup> 65W 3.0 GHz base frequency Up to 4.1 GHz max. turbo frequency with Intel <sup>®</sup> Turbo Boost Technology <sup>3</sup> 9 MB cache, 6 cores, 6 threads Intel <sup>®</sup> UHD Graphics 630 Supports DDR4 memory up to 2666 MT/s data rate		X	X	X



	DM	SFF	МТ	AiO
Intel <sup>®</sup> Core <sup>™</sup> i5 8500T Processor <sup>1</sup>	X			X
35W				
2.1 GHz base frequency				
Up to 3.5 GHz max. turbo frequency with Intel® Turbo Boost				
Technology <sup>3</sup>				
9 MB cache, 6 cores, 6 threads				
Intel® UHD Graphics 630				
Supports DDR4 memory up to 2666 MT/s data rate				
Intel <sup>®</sup> Core <sup>™</sup> i5+ 8500T Processor (Core i5 and Intel <sup>®</sup> Optane <sup>™</sup> ) <sup>1,2</sup>	Х			X
35W				
2.1 GHz base frequency				
Up to 3.5 GHz max. turbo frequency with Intel® Turbo Boost				
Technology <sup>3</sup>				
9 MB cache, 6 cores, 6 threads				
Intel <sup>®</sup> UHD Graphics 630				
Supports DDR4 memory up to 2666 MT/s data rate				
Intel <sup>®</sup> Core™ i3 8300 Processor <sup>1</sup>		X	Х	X
62W				
3.7 GHz base frequency				
8 MB cache, 4 cores, 4 threads				
Intel® UHD Graphics 630 Supports DDR4 memory up to 2400 MT/s data rate				
Intel <sup>®</sup> Core™ i3 8300T Processor <sup>1</sup>	Х			х
35W				
3.2 GHz base frequency				
8 MB cache, 4 cores, 4 threads				
Intel® UHD Graphics 630 Supports DDR4 memory up to 2400 MT/s data rate				
Intel <sup>®</sup> Core™ i3 8100 Processor <sup>1</sup>		X	Х	X
65W				
3.6 GHz base frequency				
6 MB cache, 4 cores, 4 threads				
Intel® UHD Graphics 630				
Supports DDR4 memory up to 2400 MT/s data rate				
Intel <sup>®</sup> Core™ i3 8100T Processor <sup>1</sup>	Х			X
35W				
3.1 GHz base frequency				
6 MB cache, 4 cores, 4 threads				
Intel® UHD Graphics 630				
Supports DDR4 memory up to 2400 MT/s data rate				

Intel <sup>®</sup> 8th Generation Pentium <sup>®</sup> Processors	<u>DM</u>	<u>SFF</u>	<u>MT</u>	<u>AiO</u>
Intel <sup>®</sup> Pentium <sup>®</sup> Gold G5600 Processor <sup>1</sup>		X	X	Х
54W				
3.9 GHz base frequency				
4 MB cache, 2 cores, 4 threads				
Intel <sup>®</sup> UHD Graphics 630				
Supports DDR4 memory up to 2400 MT/s data rate				
Intel <sup>®</sup> Pentium <sup>®</sup> Gold G5500 Processor <sup>1</sup>		X	X	X
54W				
3.8 GHz base frequency				
4 MB cache, 2 cores, 4 threads				
Intel <sup>®</sup> UHD Graphics 630				
Supports DDR4 memory up to 2400 MT/s data rate				
Intel <sup>®</sup> Pentium <sup>®</sup> Gold G5500T Processor <sup>1</sup>	X			Х
35W				
3.2 GHz base frequency				
4 MB cache, 2 cores, 4 threads				
Intel <sup>®</sup> UHD Graphics 630				
Supports DDR4 memory up to 2400 MT/s data rate				
Intel <sup>®</sup> Pentium <sup>®</sup> Gold G5400 Processor <sup>1</sup>		X	X	X
54W				
3.7 GHz base frequency				
4 MB cache, 2 cores, 4 threads				
Intel® UHD Graphics 610				
Supports DDR4 memory up to 2400 MT/s data rate				
Intel <sup>®</sup> Pentium <sup>®</sup> Gold G5400T Processor <sup>1</sup>	X			Х
35W				
3.1 GHz base frequency				
4 MB cache, 2 cores, 4 threads				
Intel <sup>®</sup> UHD Graphics 610				
Supports DDR4 memory up to 2400 MT/s data rate				



Intel® 8th Generation Celeron™ Processors	<u>DM</u>	<u>SFF</u>	<u>MT</u>	<u>Ai0</u>
Intel® Celeron® G4900 Processor <sup>1</sup> 54W 3.1 GHz base frequency 2 MB cache, 2 cores, 2 threads Intel® UHD Graphics 610		X	X	X
Supports DDR4 memory up to 2400 MT/s data rate				
Intel® Celeron® G4900T Processor <sup>1</sup> 35W 2.9 GHz base frequency 2 MB cache, 2 cores, 2 threads Intel® UHD Graphics 610 Supports DDR4 memory up to 2400 MT/s data rate	X			X

1: Multi-core is designed to improve performance of certain software products. Not all customers or software applications will necessarily benefit from use of this technology. Performance and clock frequency will vary depending on application workload and your hardware and software configurations. Intel's numbering, branding and/or naming is not a measurement of higher performance.

2. Intel<sup>®</sup> Optane<sup>™</sup> memory system acceleration does not replace or increase the DRAM in your system and requires configuration with an optional Intel<sup>®</sup> Core<sup>™</sup> i(5 or 7)+ processor.

3. Intel<sup>®</sup> Turbo Boost technology requires a PC with a processor with Intel Turbo Boost capability. Intel Turbo Boost performance varies depending on hardware, software and overall system configuration. See www.intel.com/technology/turboboost for more information.

### GRAPHICS

Integrated Graphics	DM	<u>SFF</u>	<u>MT</u>	<u>Ai0</u>
Intel® UHD Graphics 630 (integrated on 8th gen Core i7/i5/i3 processors and Pentium® Gold G5600, G5500, G5500T)	x	x	x	x
Intel® UHD Graphics 610 (integrated on Pentium® Gold G5400, G5400T, Celeron® G4900, G4900T)	x	x	x	x

tional Discrete Graphics Solutions	DM	<u>SFF</u>	<u>MT</u>	<u>Ai0</u>
AMD <sup>®</sup> Radeon™ R7 430 2GB 2DP		X	X	
AMD® Radeon™ R7 430 2GB DP+VGA		X	X	
AMD R7 430 64bits card (2DP)		X	X	
AMD R7 430 64bits card (DV+VGA)		X	X	
AMD <sup>®</sup> Radeon™ RX550 4GB FH 2DP+HDMI			X	
AMD <sup>®</sup> Radeon™ RX550X 4GB DP+HDMI		X		
AMD <sup>®</sup> Radeon™ 535 with 2GB GDDR5*			X	X
AMD <sup>®</sup> Radeon™ 520 1GB VGA + DP Graphics Card			X	
NVIDIA <sup>®</sup> GeForce <sup>®</sup> GT730 2GB DP+DVI		X	<b>X</b> <sup>1</sup>	

\*AMD<sup>®</sup> Radeon<sup>™</sup> 535 with 2GB GDDR5 must be configured at purchase.

1. The MT can support a single graphics card up to 75W. When configured with dual graphics cards support is limited to 35W for each.

Adapters and Cables	<u>DM</u>	<u>SFF</u>	<u>MT</u>	<u>Ai0</u>
HP DisplayPort™ Cable	X	X	X	X
HP DisplayPort™ to DVI-D Adapter	X	X	X	X
HP DisplayPort™ to HDMI True 4K Adapter	X	X	X	X



HP DisplayPort™ to VGA Adapter	X	X	X	X
HP USB-C™ to USB 3.0	X	X	X	X
HP USB to Serial Port Adapter	X	X	X	X
HP Type-C to DisplayPort™ Adapter		X	X	

### STORAGE

3.5 inch SATA Hard Disk Drives (HDD)	DM	<u>SFF</u>	<u>MT</u>	<u>Ai0</u>
500GB 7200RPM 3.5in SATA HDD		X	X	
1TB 7200RPM 3.5in SATA HDD		X	X	
2TB 7200RPM 3.5in SATA HDD		X	X	

2.5 inch SATA Hard Disk Drives (HDD)	DM	<u>SFF</u>	<u>MT</u>	<u>Ai0</u>
500GB 7200RPM 2.5in SATA HDD	X	X	X	X
1TB 7200RPM 2.5in SATA HDD	X	X	X	X
2TB 5400RPM 2.5in SATA HDD	X			X
500GB 7200RPM 2.5in Self Encrypted OPAL2 SATA HDD*	X	X	X	X
500GB 7200RPM 2.5in Self Encrypted Federal Information Processing Standard SATA HDD*	X	X	X	X

**NOTE\*:** Storage Drivelock does not work with Self Encrypting or Optane based storage.

2.5 inch SATA Solid State Hybrid Drives (SSHD)	<u>DM</u>	<u>SFF</u>	<u>MT</u>	<u>Ai0</u>
500GB 5400RPM 2.5in SATA SSHD	X	X	X	X
1TB 5400RPM 2.5in SATA SSHD	X	X	X	X
2TB 5400RPM 2.5in SATA SSHD	X			X

inch Solid State Drives (SSD)	DM	<u>SFF</u>	<u>MT</u>	<u>Ai0</u>
256GB 2.5in SATA Three Layer Cell SSD	X	X	X	X
512GB 2.5in SATA Three Layer Cell SSD	X	X	X	X
256GB 2.5in SATA Self Encrypted OPAL2 Three Layer Cell SSD*	X	X	X	X
512GB 2.5in SATA Self Encrypted OPAL2 Three Layer Cell SSD*	X	X	X	X
256GB 2.5in SATA Self Encrypted Federal Information Processing Standard SSD*	X	X	X	X
512GB 2.5in SATA Self Encrypted Federal Information Processing Standard SSD*	X	X	X	X

**NOTE\*:** Storage Drivelock does not work with Self Encrypting or Optane based storage.

M.2 PCIe NMVe Solid State Drives (SSD)	<u>DM</u>	<u>SFF</u>	<u>MT</u>	<u>Ai0</u>
128GB M.2 2280 PCIe NVMe SSD	X	X	X	X
256GB M.2 2280 PCIe NVMe SSD	X	X	X	X
512GB M.2 2280 PCIe NVMe SSD	X	X	X	X



128GB M.2 2280 PCIe NVMe Three Layer Cell SSD	X	X	X	X
256GB M.2 2280 PCIe NVMe Three Layer Cell SSD	X	X	X	X
512GB M.2 2280 PCIe NVMe Three Layer Cell SSD	X	X	X	X
1TB M.2 2280 PCIe NVMe Three Layer Cell SSD				X
256GB M.2 2280 PCIe NVMe Self Encrypted OPAL2 Three Layer Cell SSD*	X	X	X	X
512GB M.2 2280 PCIe NVMe Self Encrypted OPAL2 Three Layer Cell SSD*	v	v	v	Y

**NOTE\*:** Storage Drivelock does not work with Self Encrypting or Optane based storage.

Optical Disc Drives	DM	<u>SFF</u>	<u>MT</u>	<u>Ai0</u>
HP 9.5mm Slim DVD-ROM Drive <sup>1</sup>		Х	X	X
HP 9.5mm Slim DVD Writer Drive <sup>2</sup>		X	X	X
HP 9.5mm Slim Blu-Ray Writer Drive <sup>3</sup>		Х	X	X

1. HD-DVD disks cannot be played on this drive. No support for DVD-RAM. Actual speeds may vary. Don't copy copyright-protected materials. Double Layer discs can store more data than single layer discs. Discs burned with this drive may not be compatible with many existing single-layer DVD drives and players.

2. Don't copy copyright-protected materials.

3. With Blu-Ray, certain disc, digital connection, compatibility and/or performance issues may arise, and do not constitute defects in the product. Flawless playback on all systems is not guaranteed. In order for some Blu-ray titles to play, they may require a DVI or HDMI digital connection and your display may require HDCP support. HD-DVD movies cannot be played on this Desktop PC.

Media Card Reader	DM	<u>SFF</u>	<u>MT</u>	<u>Ai0</u>
SD 3.0 with 4-in-1 Interface (Supports SD, SDXC, SDHC, UHS-I)		X	X	X

**NOTE:** For hard drives and solid state drives, GB = 1 billion bytes. TB = 1 trillion bytes. Actual formatted capacity is less. Up to 36 GB (for Windows 10) of system disk is reserved for the system recovery software.

### MEMORY

	<u>DM</u>	<u>SFF</u>	<u>MT</u>	<u>Ai0</u>
DDR4-2666 (Transfer rates up to 2666 MT/s), 32 GB, 2 SODIMM	Х			X
DDR4-2666 (Transfer rates up to 2666 MT/s), 32 GB, 2 DIMM		X	X	
Memory Configuration				
4 GB (4 GB x 1)	Х	X	X	X
8 GB (4 GB x 2)	Х	X	X	X
8 GB (8 GB x 1)	Х	X	X	X
16 GB (8 GB x 2)	X	X	X	X
16 GB (16 GB x 1)	Х	X	X	X
32 GB (16 GB x 2)	X	X	X	X

**NOTE:** For systems configured with more than 3 GB of memory and a 32-bit operating system, all memory may not be available due to system resource requirements. Addressing memory above 4 GB requires a 64-bit operating system.

Memory modules support data transfer rates up to 2666 MT/s; actual data rate is determined by the system's configured processor. See processor specifications for supported memory data rate.

**NOTE:** All memory slots are customer accessible / upgradeable.



### **NETWORKING/COMMUNICATIONS**

### Ethernet (RJ-45)

Ethernet (RJ-45)	<u>DM</u>	<u>SFF</u>	<u>MT</u>	<u>Ai0</u>
Intel <sup>®</sup> I219-LM Gigabit Network Connection (standard)				X
Realtek RTL8111HSH-CG Gigabit Network Connection (standard)	X	X	X	
Intel <sup>®</sup> I210-T1 PCIe x1 Gigabit Network Interface Card (optional)		X	X	
Wireless <sup>1</sup>				
Intel® 9560 802.11ac 2x2 with Bluetooth® M.2 Combo Card vPro™				X
Intel <sup>®</sup> 9560 802.11ac 2x2 with Bluetooth <sup>®</sup> M.2 Combo Card non-vPro™	X	Х	X	X
Intel <sup>®</sup> 7265 802.11ac 2x2 with Bluetooth <sup>®</sup> M.2 Combo Card	X	Х		
Intel <sup>®</sup> 3168 802.11ac 1x1 with Bluetooth <sup>®</sup> M.2 Combo Card	X	X		
Realtek RTL8822BE 802.11ac 2x2 with Bluetooth® M.2 Combo Card	X			X
Realtek RTL8821CE 802.11ac 1x1 with Bluetooth <sup>®</sup> M.2 Combo Card	X	X	X	X
Realtek RTL8723DE 802.11b/g/n 1x1 with Bluetooth® M.2 Combo Card	X	X	X	X

1. Wireless access point and Internet service required and not included. Availability of public wireless access points limited. The specifications for the 802.11ac WLAN are draft specifications and are not final. If the final specifications differ from the draft specifications, it may affect the ability of the notebook to communicate with other 802.11ac WLAN devices

### **KEYBOARDS AND POINTING DEVICES**

Keyboards	DM	<u>SFF</u>	<u>MT</u>	<u>Ai0</u>
HP PS/2 Business Slim Standalone Wired Keyboard		X	X	
HP USB Business Slim Standalone Wired Keyboard	X	X	X	X
HP USB Business Slim Wired SmartCard CCID Keyboard	X	X	X	X
HP USB & PS/2 Washable Standalone Wired Keyboard	X	X	X	X
HP Premium Standalone Wireless Keyboard		X	X	
HP Collaboration Wireless Keyboard	X	X	X	X
HP USB Collaboration Wired Keyboard	X	X	X	X
HP USB Conferencing Wired Keyboard	X	X	X	X
HP USB Wired Keyboard	X	X	X	X
Standalone Wired Keyboard Value		X	X	X
Keyboard & Mouse Combo	<u>DM</u>	<u>SFF</u>	<u>MT</u>	<u>Ai0</u>
HP Premium Wireless Keyboard and Mouse	X	X	X	X
HP Premium USB Wired Keyboard and Mouse		X	X	
HP Business Slim Wireless Keyboard and Mouse	X	X	X	X
HP USB Keyboard and Mouse Healthcare Edition	X	X	X	X
HP USB Keyboard and Mouse Wired Value	X	X	X	X
HP USB PS/2 Washable Keyboard and Mouse Wired		X	X	

# Standard Features and Configurable Components (availability may vary by country)

se	DM	<u>SFF</u>	<u>MT</u>	<u>Ai0</u>
HP USB Universal Wired Mouse	X	X	X	X
HP PS/2 Mouse		X	X	
HP USB Optical Mouse	X	X	X	X
HP USB Hardened Mouse	X	X	X	X
HP USB 1000dpi Laser Mouse	X	X	X	X
HP USB & PS/2 Washable Wired Mouse Standalone	X	X	X	X
HP USB Premium Wired Mouse	X	X	X	
HP USB Fingerprint Reader Wired Mouse	X	X	X	X

#### **NOTE:** Availability may vary by country

### SECURITY

	<u>DM</u>	<u>SFF</u>	<u>MT</u>	<u>Ai0</u>
Trusted Platform Module (TPM) 2.0 (Infineon SLB9670). Common Criteria EAL4+ Certified. Convertible to FIPS 140-2 Certified mode.	X	X	X	X
Intrusion Sensor (Optional)				X
Intrusion Sensor for DM (integrated in the mainboard, can be enabled/disabled through BIOS)	X			
Support for chassis cable lock devices	<b>X</b> (10 mm or smaller)	Х	X	X
Support for chassis padlocks devices	X	Х	X	
Support for table lock				X
SATA port disablement (via BIOS)	X	Х	X	X
Serial, USB enable/disable (via BIOS)	X	Х	X	X
Intel <sup>®</sup> Identify Protection Technology (IPT) <sup>1</sup>				X
Removable media write/boot control	X	Х	X	X
Power-on password (via BIOS)	X	Х	X	X
Setup password (via BIOS)	X	Х	X	X

1. Models configured with Intel<sup>®</sup> Core<sup>™</sup> processors have the ability to utilize advanced security protection for online transactions. IPT, used in conjunction with participating web sites, provides double identity authentication by adding a hardware component in addition to the usual user name and password. IPT is initialized through an HP Client Security module



### PORTS

ernal Slots and Ports	DM	<u>SFF</u>	<u>MT</u>	<u>Ai0</u>
M.2 PCIe	(1) M.2 PCIe	(1) M.2 PCIe	(1) M.2 PCIe	(1) M.2 PCIe
	x1 2230 (for	x1 2230 (for	x1 2230 (for	x1 2230 (for
	WLAN)	WLAN)	WLAN)	WLAN)
	(1) M.2 PCIe	(1) M.2 PCIe	(1) M.2 PCIe	(1) M.2 PCIe
	x4 2280/2230	x4 2280/2230	x4 2280/2230	x4 2280/2230
	Combo (for	Combo (for	Combo (for	Combo (for
	storage)	storage)	storage)	storage)
PCI Express v3.0 x1		1	2 <sup>1</sup>	
PCI Express v3.0 x4				
PCI Express v3.0 x16 (wired as x4)				
PCI Express v3.0 x16		1	1	
SATA port		3	3	
DM SATA storage connector	1			
AiO SATA storage connector				1

**NOTE:** For Desktop Mini with M.2 Storage config, there will be no SATA drive bracket. If you plan to use or upgrade the storage with any 2.5" SATA drive, please select a DM SATA Drive Bracket (available as both factory configured and after market option).

Bays	DM	<u>SFF</u>	<u>MT</u>	<u>Ai0</u>
5.25" Half Height				
9mm Slim Optical Disc Drive (ODD)		1	1	1 <sup>2</sup>
SD Card Reader		1	1	1
2.5" Internal Storage Drive	1	2 <sup>3</sup>	14	1
3.5" Internal Storage Drive		1	24	



ser Accessible Ports	DM	<u>SFF</u>	<u>MT</u>	<u>AiO</u>
USB 2.0	2 (rear)	4 (rear)	4 (rear)	
USB Type-C™ 2.0				1 (side) <sup>8</sup>
USB 3.1 Gen 1	2 (front) <sup>6</sup> 2 (rear) <sup>7</sup>	2 (front) 2 (rear)	2 (front)⁵ 2 (rear)⁵	2 (side) <sup>8</sup> 2 (rear)
USB Type-C™ 3.1 Gen 1 (15W)				
USB 3.1 Gen 2				
USB Type-C™ 3.1 Gen 2	1 (rear) (optional) <sup>9</sup>	1 (rear) (optional)	1 (rear) (optional)	
Video	2 DisplayPort <sup>™</sup> 1.2 (rear) <sup>9</sup> 1 Optional configurable video port (rear) (Choice of DisplayPort <sup>™</sup> 1.2, HDMI <sup>™</sup> 2.0, VGA, or USB Type-C <sup>™</sup> with display output) <sup>9</sup>	video port (rear)		1 DisplayPort™ 1.2 (rear) 1 Optional configurable video port <sup>3</sup> (rear) (Choice of DisplayPort™ 1.2 or HDMI™ 2.0)

Audio	(front) 1 Universal Audio Jack with CTIA		Universal Audio Jack with CTIA headset	1 Universal Audio Jack with CTIA headset support (side)
Network Interface	RJ45	RJ45	RJ45	RJ45
Serial (RS-232)	1 (rear) (optional)	2 (rear) (optional)	2 (rear) (optional)	1 (rear) (optional)

1. It will be PCI Express x1 and PCI on HP ProDesk 480 G5 Microtower

2. Must be configured at time of purchase

3. SFF can be configured with either (1) 3.5" or (2) 2.5" internal storage drive (2.5-inch drive needs adapter that can only be purchased when configuring the PC from factory with a 2.5" drive.)

4. Configuration will be (1) 3.5" internal storage drive bay or (1) 2.5" internal storage drive bay and (1) 3.5" internal storage drive bay

5. The four USB 3.1 Gen 1 ports will be moved to front side on HP ProDesk 480 G5 Microtower

6. One port upgradeable to USB 3.1 Gen 2 port if configured with additional video port

7. Upgradeable to USB 3.1 Gen 2 port if configured with additional video port

8. Upgradeable to USB 3.1 Gen 2 port if configured with additional video port and/or Intel® vPro™

9. When configurable I/O port has been configured, one DisplayPort may be blocked in select configurations



# SOFTWARE COMPONENTS AND APPLICATIONS WITH WINDOWS

### **Preinstalled Software**

HP BIOSphere Gen4<sup>17</sup> HP DriveLock & Automatic DriveLock<sup>20</sup> BIOS Update via Network

### **Master Boot Record Security**

Power On Authentication Absolute Persistence Module<sup>19</sup> Pre-boot Authentication HP Wireless Wakeup

### Software

HP Native Miracast Support<sup>15</sup> HP Hotkey Support HP Recovery Manager HP JumpStarts HP Support Assistant<sup>21</sup> HP Noise Cancellation Software Buy Office (sold separately) Manageability Features HP Driver Packs<sup>22</sup> HP System Software Manager (SSM) HP BIOS Config Utility (BCU)

### **HP Client Catalog**

HP Manageability Integration Kit Gen2<sup>23</sup> Ivanti Management Suite<sup>24</sup> HP Cloud Recovery<sup>38</sup>

### **Client Security Software**

HP Client Security Manager Gen4<sup>25</sup> including: HP Security Manager<sup>26</sup> (including Credential Manager, HP Password Manager, HP Spare Key) HP Device Access Manager HP Power On Authentication Windows Defender<sup>27</sup>

### Security Management

HP Secure Erase<sup>18</sup> USB enable/disable (via BIOS) Power-on password (via BIOS) Setup password (via BIOS) Support for chassis padlocks and cable lock devices HP Sure Click<sup>37</sup>

15. Miracast is a wireless technology your PC can use to project your screen to TVs, projectors, and streaming

17. HP BIOSphere Gen4 features may vary depending on the PC platform and configurations requires 8th Gen Intel® processors.

18. For the methods outlined in the National Institute of Standards and Technology Special Publication 800-88 "Clear" sanitation method. 19. Absolute agent is shipped turned off, and will be activated when customers activate a purchased subscription. Subscriptions can be purchased for terms ranging multiple years. Service is limited, check with Absolute for availability outside the U.S. The Absolute Recovery Guarantee is a limited warranty. Certain conditions apply. For full details visit:

http://www.absolute.com/company/legal/agreements/computrace-agreement. Data Delete is an optional service provided by



### Standard Features and Configurable Components (availability may vary by country)

Absolute Software. If utilized, the Recovery Guarantee is null and void. In order to use the Data Delete service, customers must first sign a Pre-Authorization Agreement and either obtain a PIN or purchase one or more RSA SecurID tokens from Absolute Software.

20. Storage Drivelock does not work with Self Encrypting or Optane based storage.

21. HP Support Assistant requires Windows and Internet access.

22. HP Driver Packs not preinstalled, however available for download at http://www.hp.com/go/clientmanagement.

23. HP Manageability Integration Kit can be downloaded from http://www8.hp.com/us/en/ads/clientmanagement/overview.html 24. Ivanti Management Suite subscription required.

25. HP Client Security Suite Gen 4 requires Windows and Intel® or AMD 8th generation processors.

26. HP Password Manager requires Internet Explorer or Chrome or FireFox. Some websites and applications may not be supported. User may need to enable or allow the add-on / extension in the internet browser.

27. Windows Defender Opt In, Windows 10, and internet connection required for updates.

37. HP Sure Click is available on most HP PCs and supports Microsoft® Internet Explorer and Chromium™. Supported attachments include Microsoft Office (Word, Excel, PowerPoint) and PDF files in read only mode, when Microsoft Office or Adobe Acrobat are installed.

Check http://h20195.www2.hp.com/v2/GetDocument.aspx?docname=4AA7-0922ENW for all compatible platforms as they become available.

38. HP Cloud Recovery is available for HP Elite and Pro desktops and laptops PCs with Intel® or AMD processors and requires an open, wired network connection. Note: You must back up important files, data, photos, videos, etc. before use to avoid loss of data. Detail please refer to: https://support.hp.com/us-en/document/c05115630



### **ENVIRONMENTAL & INDUSTRY**

ENERGY STAR<sup>®</sup> certified models available

EPEAT<sup>®</sup> 2019 registered where applicable. EPEAT <sup>®</sup> registration varies by country. See <a href="http://www.epeat.net">http://www.epeat.net</a> for registration status by country. Search keyword generator on HP's 3rd party option store for solar generator accessories at <a href="http://www.hp.com/qo/options">http://www.epeat.net</a> for registration waries by country. See <a href="http://www.epeat.net">http://www.epeat.net</a> for solar generator accessories at <a href="http://www.epeat.net"/">http://www.epeat.net</a> for s

Low halogen (chassis, all internal components and modules)<sup>2</sup>

TAA compliant models available

1. Based on US EPEAT<sup>®</sup> registration according to IEEE 1680.1-2018 EPEAT<sup>®</sup>. Status varies by country. Visit http://www.epeat.net for more information.

2. External power supplies, power cords, cables and peripherals are not Low Halogen. Service parts obtained after purchase may not be Low Halogen.

### UNIT ENVIRONMENT AND OPERATING CONDITIONS

**General Unit Operating Guidelines** 

- Keep the computer away from excessive moisture, direct moisture and the extremes of heat and cold, to ensure that unit is operated within the specified operating range.
- Leave a 10.2 cm (4 in) clearance on all vented sides of the computer to permit the required airflow.
- Never restrict airflow into the computer by blocking any vents or air intakes.
- Do not stack computers on top of each other or place computers so near each other that they are subject to each other's re-circulated or preheated air.
- Occasionally clean the air vents on the front, back, and any other vented side of the computer. Lint, dust and other foreign matter can block the vents and limit the airflow.
- If the computer is to be operated within a separate enclosure, intake and exhaust ventilation must be provided on the enclosure, and the same operating guidelines listed above will still apply.

Temperature Range	Operating: 50° to 95° F (10° to 35° C)¹ Non-operating: -22° to 140° F(-30° to 60° C)
Relative Humidity	Operating: 10% to 90% (non-condensing at ambient) Non-operating: 5% to 95% (non-condensing at ambient)
Maximum Altitude (unpressurized)	Operating: 5000m Non-operating: 50000ft (15240 m)

1. Operating temperature is de-rated 1.0 deg C per 300 m (1000 ft) to 3000 m (10,000 ft) above sea level, no direct sustained sunlight. Maximum rate of change is 10 deg C/Hr. The upper limit may be limited by the type and number of options installed.

#### HP ProDesk 400 Desktop Mini G4 series

Eco-Label Certifications	This product has received or is in the process of being certified to the following approvals and may be
& declarations	labeled with one or more of these marks:
	• IT ECO declaration
	• US ENERGY STAR <sup>®</sup>
	• EPEAT <sup>®</sup> 2019 registered where applicable. EPEAT <sup>®</sup> registration varies by country. See
	<ul> <li>http://www.epeat.net for registration status in your country*. Search keyword generator on HP's 3rd party option store for solar generator accessories at http://www.hp.com/go/options.</li> <li>TCO Certified</li> </ul>
	*Based on US EPEAT® registration according to IEEE 1680.1-2018 EPEAT®. Status varies by country. Visit http://www.epeat.net for more information.
System Configuration	The configuration used for the Energy Consumption and Declared Noise Emissions data for the
	Notebook model is based on a "Typically Configured Notebook.



Energy Consumption (in accordance with US ENERGY STAR® test				
method)	115VAC, 60Hz	230VAC,	50Hz	100VAC, 60Hz
Normal Operation (Short idle)	5.77 W	5.83 W		5.65 W
Normal Operation (Long idle)	5.44 W	5.47	W	5.39 W
Sleep	0.65 W	0.69	W	0.63 W
Off	0.53 W	0.59	W	0.53 W
	NOTE: Energy efficiency data liste model family. HP computers mark U.S. Environmental Protection Age family does not offer ENERGY STA for a typically configured PC featu Microsoft Windows® operating sys	ed with the ENERGY ency (EPA) ENERGY S R® compliant config ring a hard disk driv	Y STAR® Logo are STAR® specificati jurations, then e	compliant with the applicable ons for computers. If a model nergy efficiency data listed is
Heat Dissipation*	115VAC, 60Hz	230VAC,	50Hz	100VAC, 50Hz
Normal Operation (Short idle)	20 BTU/hr	20 BTU/hr		20 BTU/hr
Normal Operation (Long idle)	19 BTU/hr	19 BTU/hr		18 BTU/hr
Sleep	2 BTU/hr	2 BTU/hr		2 BTU/hr
Off	2 BTU/hr	2 BTU		2 BTU/hr
	<b>NOTE:</b> Heat dissipation is calculate attained for one hour.	ed based on the mea	asured watts, as	suming the service level is
Declared Noise Emissions	Sound PowerSound Pressure(LwAd, bels)(LpAm, decibels)			
(in accordance with ISO 7779 and ISO 9296)				
Typically Configured – Idle	2.8			19
Fixed Disk – Random writes	2.8			19
Longevity and Upgrading	This product can be upgraded, pos features and/or components cont			eral years. Upgradeable
	Spare parts are available throughout the warranty period and or for up to "5" years after the end production.			o to "5" years after the end of
Batteries	This battery(s) in this product com	ply with EU Directiv	e 2006/66/EC	
	Batteries used in the product do n	ot contain:		
	Mercury greater than 1ppm by we Cadmium greater than 20ppm by	ight		
	Battery size: CR2032 (coin cell) Battery type: Lithium			



Additional Information	2011/65/EC • This HP pro Directive – 2 • This produ and Toxic En • Plastics pa • This produ	oduct is designed to comply with the Waste Electri	ical and Electronic Equipment (WEEE) State of California; Safe Drinking Water re marked per ISO11469 and ISO1043. 7 wt.)
Packaging Materials	External:	PAPER/Corrugated	322 g
	Internal:	PLASTIC/EPE (Expanded Polyethylene)	33 g
Material Usage		PLASTIC/Polyethylene low density does not contain any of the following substances	5 g
Packaging Usage	the HP General Specification for the Environment at http://www.hp.com/hpinfo/globalcitizenship/environment/pdf/gse.pdf): Asbestos Certain Azo Colorants Certain Brominated Flame Retardants – may not be used as flame retardants in plastics Cadmium Chlorinated Hydrocarbons Chlorinated Paraffins Formaldehyde Halogenated Diphenyl Methanes Lead carbonates and sulfates Lead ard Lead compounds Mercuric Oxide Batteries Nickel – finishes must not be used on the external surface designed to be frequently handled or carried by the user. Ozone Depleting Substances Polybrominated Biphenyl Ethers (PBBEs) Polybrominated Biphenyl States (PBBEs) Polybrominated Biphenyl Oxides (PBBOS) Polychlorinated Biphenyl (PCB) Polychlorinated Terphenyls (PCT) Polychlorinated Terphenyls (PCT) Polyvinyl Chloride (PVC) – except for wires and cables, and certain retail packaging has been voluntarily removed from most applications. Radioactive Substances Tributyl Tin (TBT), Triphenyl Tin (TPT), Tributyl Tin Oxide (TBTO) HP follows these guidelines to decrease the environmental impact of product packaging:		flame retardants in plastics esigned to be frequently handled or ertain retail packaging has been TO)
	<ul> <li>Eliminate t materials.</li> <li>Eliminate t</li> <li>Design pac</li> <li>Maximize t</li> <li>Use readily</li> <li>Reduce siz</li> </ul>	he use of heavy metals such as lead, chromium, m he use of ozone-depleting substances (ODS) in pa kaging materials for ease of disassembly. he use of post-consumer recycled content materia recyclable packaging materials such as paper and e and weight of packages to improve transportation kaging materials are marked according to ISO 114	nercury and cadmium in packaging ackaging materials. als in packaging materials. d corrugated materials. on fuel efficiency.
End-of-life Management and Recycling	recycle your	s end-of-life HP product return and recycling prog product, please go to: http://www.hp.com/go/rec Products returned to HP will be recycled, recovere	use-recycle or contact your nearest HP



The EU WEEE directive (2002/95/EC) requires manufacturers to provide treatment information for each product type for use by treatment facilities. This information (product disassembly instructions) is posted on the Hewlett Packard web site at: http://www.hp.com/go/recyclers. These instructions may be used by recyclers and other WEEE treatment facilities as well as HP OEM customers who integrate and re-sell HP equipment. Global Citizenship Report http://www.hp.com/hpinfo/globalcitizenship/gcreport/index.html
Eco-label certifications http://www8.hp.com/us/en/hp-information/environment/ecolabels.html
ISO 14001 certificates:
http://www.hp.com/hpinfo/globalcitizenship/environment/pdf/PC_GBU_Product_Design_ISO_14K_ Certificate.pdf
and
http://www.hp.com/hpinfo/globalcitizenship/environment/pdf/cert.pdf

### HP ProDesk 400 G5 Small Form Factor Business PC

Eco-Label Certifications & declarations	This product has received or is in the process of being certified to the following approvals and may be labeled with one or more of these marks: • IT ECO declaration • US ENERGY STAR® • EPEAT® 2019 registered where applicable. EPEAT® registration varies by country. See http://www.epeat.net for registration status in your country*. Search keyword generator on HP's 3rd party option store for solar generator accessories at http://www.hp.com/go/options. • TCO Certified *Based on US EPEAT® registration according to IEEE 1680.1-2018 EPEAT®. Status varies by country. Visit http://www.epeat.net for more information.			
System Configuration	The configuration used for the En Notebook model is based on a Typ	ergy Consumption and Declared Nois pically Configured Notebook.	e Emissions data for the	
Energy Consumption (in accordance with US ENERGY STAR® test				
method)	115VAC, 60Hz	230VAC, 50Hz	100VAC, 60Hz	
Normal Operation (Short idle)	11.49 W	11.52W	11.42W	
Normal Operation (Long idle)	11.13 W	11.23 W	10.72 W	
Sleep	0.91W	0.91W	0.90 W	
Off	0.83W	0.83 W	0.81 W	
	<b>NOTE:</b> Energy efficiency data listed is for an ENERGY STAR <sup>®</sup> compliant product if offered within the model family. HP computers marked with the ENERGY STAR <sup>®</sup> Logo are compliant with the applicable U.S. Environmental Protection Agency (EPA) ENERGY STAR <sup>®</sup> specifications for computers. If a model family does not offer ENERGY STAR <sup>®</sup> compliant configurations, then energy efficiency data listed is for a typically configured PC featuring a hard disk drive, a high efficiency power supply, and a Microsoft Windows <sup>®</sup> operating system.			
Heat Dissipation*	115VAC, 60Hz	230VAC, 50Hz	100VAC, 60Hz	
Normal Operation (Short idle)	39 BTU/hr	39 BTU/hr	39 BTU/hr	
Normal Operation (Long idle)	38 BTU/hr	38 BTU/hr	36 BTU/hr	
Sleep	3 BTU/hr	3 BTU/hr	3 BTU/hr	
Off	3 BTU/hr	3 BTU/hr	3 BTU/hr	

oduct can be up es and/or compo 3 ports card slot (type I/ pressCard/54 slo E 1394 Port DIMM memory sl onal expansion b lti-bay II storage changeable HDD parts are availat ction. attery(s) in this p ry greater than um greater than um greater than y size: CR2032 (or y type: Lithium product is in con 55/EC.	und Power wAd, bels) 3.3 3.4 agraded, possibly exter onents contained in the /II) ot lots base docking station e port ble throughout the war product comply with El product do not contain: 1ppm by weight a 20ppm by weight coin cell)	nding its useful life by seve e product may include: rranty period and or for up U Directive 2006/66/EC	Sound Pressure (L <sub>pAm</sub> , decibels) 23 24 Peral years. Upgradeable
es and/or compo 3 ports card slot (type I/ oressCard/54 slo E 1394 Port DIMM memory slo nal expansion b lti-bay II storage changeable HDD parts are availat tery(s) in this p ry greater than um greater than y size: CR2032 (or y type: Lithium product is in con 55/EC.	3.4 ograded, possibly exter onents contained in the /II) ot lots base docking station e port ) ble throughout the war product comply with El product do not contain: 1ppm by weight a 20ppm by weight coin cell)	e product may include: rranty period and or for up U Directive 2006/66/EC	24 Teral years. Upgradeable
es and/or compo 3 ports card slot (type I/ oressCard/54 slo E 1394 Port DIMM memory slo nal expansion b lti-bay II storage changeable HDD parts are availat tery(s) in this p ry greater than um greater than y size: CR2032 (or y type: Lithium product is in con 55/EC.	ograded, possibly exter onents contained in the /II) ot lots base docking station e port ) ble throughout the war product comply with El product do not contain: 1ppm by weight a 20ppm by weight coin cell)	e product may include: rranty period and or for up U Directive 2006/66/EC	eral years. Upgradeable
es and/or compo 3 ports card slot (type I/ oressCard/54 slo E 1394 Port DIMM memory slo nal expansion b lti-bay II storage changeable HDD parts are availat tery(s) in this p ry greater than um greater than y size: CR2032 (or y type: Lithium product is in con 55/EC.	onents contained in the /II) ot lots base docking station e port ) ble throughout the war product comply with El product do not contain: 1ppm by weight a 20ppm by weight coin cell)	e product may include: rranty period and or for up U Directive 2006/66/EC	
attery(s) in this p bes used in the p by greater than 1 um greater than y size: CR2032 (o y type: Lithium product is in con 55/EC.	product do not contain: 1ppm by weight 1 20ppm by weight coin cell)		
55/EC.	npliance with the Resti		
ve – 2002/96/E0 product is in con xic Enforcement ics parts weighin product contains	C. npliance with California t Act of 1986). ng over 25 grams usec s 0% post-consumer re	the Waste Electrical and E a Proposition 65 (State of	stances (RoHS) directive – Electronic Equipment (WEEE) California; Safe Drinking Water of per ISO11469 and ISO1043. of life.
al: PAPER/	/Corrugated		
		-	
oduct does not General Specific www.hp.com/hp stos in Azo Colorants in Brominated F nium inated Hydrocar	contain any of the follo cation for the Environr pinfo/globalcitizenship s Flame Retardants – ma rbons	owing substances in exces ment at p/environment/pdf/gse.pc	df):
	al: PLASTI PLASTI roduct does not General Specifi (www.hp.com/h stos ain Azo Colorant ain Brominated F nium	al: PLASTIC/EPE (Expanded Poly PLASTIC/Polyethylene low de roduct does not contain any of the foll General Specification for the Environe /www.hp.com/hpinfo/globalcitizenship stos ain Azo Colorants ain Brominated Flame Retardants – ma nium rinated Hydrocarbons	al:       PLASTIC/EPE (Expanded Polyethylene)         PLASTIC/Polyethylene low density         roduct does not contain any of the following substances in exceed         General Specification for the Environment at         /www.hp.com/hpinfo/globalcitizenship/environment/pdf/gse.p         stos         ain Azo Colorants         ain Brominated Flame Retardants – may not be used as flame renium         rinated Hydrocarbons



	<ul> <li>Halogenated Diphenyl Methanes</li> <li>Lead carbonates and sulfates</li> <li>Lead and Lead compounds</li> <li>Mercuric Oxide Batteries</li> <li>Nickel – finishes must not be used on the external surface designed to be frequently handled or carried by the user.</li> <li>Ozone Depleting Substances</li> <li>Polybrominated Biphenyls (PBBs)</li> <li>Polybrominated Biphenyl Ethers (PBBEs)</li> <li>Polybrominated Biphenyl Oxides (PBBOs)</li> <li>Polychlorinated Biphenyl (PCB)</li> <li>Polychlorinated Terphenyls (PCT)</li> </ul>
	<ul> <li>Polyvinyl Chloride (PVC) – except for wires and cables, and certain retail packaging has been voluntarily removed from most applications.</li> <li>Radioactive Substances</li> <li>Tributyl Tin (TBT), Triphenyl Tin (TPT), Tributyl Tin Oxide (TBTO)</li> </ul>
Packaging Usage	<ul> <li>HP follows these guidelines to decrease the environmental impact of product packaging:</li> <li>Eliminate the use of heavy metals such as lead, chromium, mercury and cadmium in packaging materials.</li> <li>Eliminate the use of ozone-depleting substances (ODS) in packaging materials.</li> <li>Design packaging materials for ease of disassembly.</li> <li>Maximize the use of post-consumer recycled content materials in packaging materials.</li> <li>Use readily recyclable packaging materials such as paper and corrugated materials.</li> <li>Reduce size and weight of packages to improve transportation fuel efficiency.</li> <li>Plastic packaging materials are marked according to ISO 11469 and DIN 6120 standards.</li> </ul>
End-of-life Management and Recycling	HP Inc. offers end-of-life HP product return and recycling programs in many geographic areas. To recycle your product, please go to: http://www.hp.com/go/reuse-recycle or contact your nearest HP sales office. Products returned to HP will be recycled, recovered or disposed of in a responsible manner.The EU WEEE directive (2002/95/EC) requires manufacturers to provide treatment information for 
	and http://www.hp.com/hpinfo/globalcitizenship/environment/pdf/cert.pdf

### HP ProDesk 400 G5 Microtower Business

Eco-Label Certifications	This product has received or is in the process of being certified to the following approvals and may be
& declarations	labeled with one or more of these marks:
	IT ECO declaration
	• US ENERGY STAR <sup>®</sup>



	<ul> <li>EPEAT® 2019 registered where applicable. EPEAT® registration varies by country. See http://www.epeat.net for registration status in your country*. Search keyword generator on HP's 3rd party option store for solar generator accessories at http://www.hp.com/go/options.</li> <li>TCO Certified</li> </ul>			
*Based on US EPEAT® registration according to IEEE 1680.1-2018 EPEAT®. Status varies by country http://www.epeat.net for more information.				us varies by country. Visit
System Configuration	The configuration used for the Energy Consumption and Declared Noise Emissions data for the Notebook model is based on a "Typically Configured Notebook.			
Energy Consumption (in accordance with US ENERGY STAR® test				
method)	115VAC, 60Hz	230VAC, 5		100VAC, 60Hz
Normal Operation (Short idle)	14.20 W	13.69		14.99 W
Normal Operation (Long idle)	13.20 W	12.82 W		13.13 W
Sleep	1.10 W	1.11 V	V	1.08 W
Off	0.51 W NOTE: Energy efficiency data liste	0.52 V		0.50 W
	model family. HP computers marked with the ENERGY STAR <sup>®</sup> Logo are compliant with the applicable U.S. Environmental Protection Agency (EPA) ENERGY STAR <sup>®</sup> specifications for computers. If a model family does not offer ENERGY STAR <sup>®</sup> compliant configurations, then energy efficiency data listed is for a typically configured PC featuring a hard disk drive, a high efficiency power supply, and a Microsoft Windows <sup>®</sup> operating system.			
Heat Dissipation*	115VAC, 60Hz	230VAC, 5		100VAC, 60Hz
Normal Operation (Short idle)	51 BTU/hr	47 BTU,	/hr	49 BTU/hr
Normal Operation (Long idle)	45 BTU/hr	44 BTU/	/hr	45 BTU/hr
Sleep	4 BTU/hr	4 BTU/	hr	4 BTU/hr
Off	2 BTU/hr 2 BTU/hr 2 BTU/hr			2 BTU/hr
	<b>NOTE:</b> Heat dissipation is calculat attained for one hour.	ed based on the mea		-
Declared Noise	Sound Power Sound Pressure			
Emissions (in accordance with ISO 7779 and ISO 9296)	(L <sub>WAd</sub> , bels) (L <sub>pAm</sub>		L <sub>pAm</sub> , decibels)	
Typically Configured – Idle	3.3		24	
Fixed Disk – Random writes	3.3			25
Longevity and Upgrading	g This product can be upgraded, possibly extending its useful life by several years. U features and/or components contained in the product may include:			
	Spare parts are available through production.		-	to "5" years after the end of
Batteries	This battery(s) in this product comply with EU Directive 2006/66/EC			
	Batteries used in the product do not contain: Mercury greater than 1ppm by weight Cadmium greater than 20ppm by weight			
	Battery size: CR2032 (coin cell) Battery type: Lithium			

(III)

Additional Information	<ul> <li>This product is in compliance with the Restrictions of Hazardous Substances (RoHS) directive - 2011/65/EC.</li> <li>This HP product is designed to comply with the Waste Electrical and Electronic Equipment (WEEE) Directive - 2002/96/EC.</li> <li>This product is in compliance with California Proposition 65 (State of California; Safe Drinking Water and Toxic Enforcement Act of 1986).</li> <li>Plastics parts weighing over 25 grams used in the product are marked per IS011469 and IS01043.</li> <li>This product contains 0% post-consumer recycled plastic (by wt.)</li> <li>This product is 95.1% recycle-able when properly disposed of at end of life.</li> </ul>			
Packaging Materials	External:	PAPER/Corrugated	1272 g	
	Internal:	PLASTIC/Polyethylene Expanded - EPE	280 g	
		PLASTIC/Polyethylene low density – LDPE	28 g	
Material Usage	the HP Gener http://www.l • Asbestos • Certain Azo • Certain Bro • Cadmium • Chlorinated • Chlorinated • Chlorinated • Formaldehy • Halogenate • Lead carbo • Lead and Le • Mercuric Ox • Nickel – fini carried by the	al Specification for the Environment at np.com/hpinfo/globalcitizenship/environment/pdf/ Colorants minated Flame Retardants – may not be used as fla Hydrocarbons Paraffins /de d Diphenyl Methanes nates and sulfates ead compounds tide Batteries ishes must not be used on the external surface design	/hpinfo/globalcitizenship/environment/pdf/gse.pdf): hts d Flame Retardants – may not be used as flame retardants in plastics carbons ns enyl Methanes hd sulfates upounds teries ust not be used on the external surface designed to be frequently handled or	
	<ul> <li>Polybrominated Biphenyls (PBBs)</li> <li>Polybrominated Biphenyl Ethers (PBBEs)</li> <li>Polybrominated Biphenyl Oxides (PBBOs)</li> <li>Polychlorinated Biphenyl (PCB)</li> <li>Polychlorinated Terphenyls (PCT)</li> <li>Polyvinyl Chloride (PVC) – except for wires and cables, and certain retail packaging has been voluntarily removed from most applications.</li> <li>Radioactive Substances</li> <li>Tributyl Tin (TBT), Triphenyl Tin (TPT), Tributyl Tin Oxide (TBTO)</li> </ul>			
<ul> <li>Packaging Usage</li> <li>HP follows these guidelines to decrease the environmental impact of product packaging usage</li> <li>Eliminate the use of heavy metals such as lead, chromium, mercury and cadmium materials.</li> <li>Eliminate the use of ozone-depleting substances (ODS) in packaging materials.</li> <li>Design packaging materials for ease of disassembly.</li> <li>Maximize the use of post-consumer recycled content materials in packaging material</li> <li>Use readily recyclable packaging materials such as paper and corrugated material</li> <li>Reduce size and weight of packages to improve transportation fuel efficiency.</li> <li>Plastic packaging materials are marked according to ISO 11469 and DIN 6120 star</li> </ul>		ict of product packaging: rcury and cadmium in packaging aging materials. s in packaging materials. orrugated materials. fuel efficiency.		



End-of-life Management and Recycling	HP Inc. offers end-of-life HP product return and recycling programs in many geographic areas. To recycle your product, please go to: http://www.hp.com/go/reuse-recycle or contact your nearest HP sales office. Products returned to HP will be recycled, recovered or disposed of in a responsible manner.
	The EU WEEE directive (2002/95/EC) requires manufacturers to provide treatment information for each product type for use by treatment facilities. This information (product disassembly instructions) is posted on the Hewlett Packard web site at: http://www.hp.com/go/recyclers. These instructions may be used by recyclers and other WEEE treatment facilities as well as HP OEM customers who integrate and re-sell HP equipment. Global Citizenship Report
	http://www.hp.com/hpinfo/globalcitizenship/gcreport/index.html
	Eco-label certifications
	http://www8.hp.com/us/en/hp-information/environment/ecolabels.html ISO 14001 certificates:
	http://www.hp.com/hpinfo/globalcitizenship/environment/pdf/PC_GBU_Product_Design_ISO_14K_ Certificate.pdf
	and
	http://www.hp.com/hpinfo/globalcitizenship/environment/pdf/cert.pdf

### HP ProOne 400 G4 23.8" All-in-One Business PC (Non-Touch)

Eco-Label Certifications & declarations	This product has received or is in the process of being certified to the following approvals and may be labeled with one or more of these marks: • IT ECO declaration • US ENERGY STAR <sup>®</sup> • EPEAT <sup>®</sup> 2019 registered where applicable. EPEAT <sup>®</sup> registration varies by country. See http://www.epeat.net for registration status in your country*. Search keyword generator on HP's 3rd party option store for solar generator accessories at http://www.hp.com/go/options. • TCO Certified *Based on US EPEAT <sup>®</sup> registration according to IEEE 1680.1-2018 EPEAT <sup>®</sup> . Status varies by country. Visit http://www.epeat.net for more information.			
System Configuration	The configuration used for the Energy Consumption and Declared Noise Emissions data for the Desktop model is based on a "Typically Configured Desktop".			
Energy Consumption (in accordance with US ENERGY STAR® test method)	115VAC, 60Hz	230VAC, 50Hz	100VAC, 60Hz	
Normal Operation (Short idle)	22.61 W	22.73 W	22.61 W	
Normal Operation (Long idle)	10.81 W	10.95W	10.84W	
Sleep	0.89 W	0.86 W	0.84 W	
Off	0.78W	0.78W	0.77 W	
	<b>NOTE:</b> Energy efficiency data listed is for an ENERGY STAR <sup>®</sup> compliant product if offered within the model family. HP computers marked with the ENERGY STAR <sup>®</sup> Logo are compliant with the applicable U.S. Environmental Protection Agency (EPA) ENERGY STAR <sup>®</sup> specifications for computers. If a model family does not offer ENERGY STAR <sup>®</sup> compliant configurations, then energy efficiency data listed is for a typically configured PC featuring a hard disk drive, a high efficiency power supply, and a Microsoft Windows <sup>®</sup> operating system.			
Heat Dissipation*	115VAC, 60Hz	230VAC, 50Hz	100VAC, 60Hz	
Normal Operation (Short idle)	77 BTU/hr	78 BTU/hr	77 BTU/hr	



Normal Operation	3	7 BTU/hr	37 BTU/hr	37 BTU/hr
(Long idle)				
Sleep		3 BTU/hr 3 BTU		3 BTU/hr
Off		BTU/hr	3 BTU/hr	3 BTU/hr
	<b>NOTE:</b> Heat attained for		ted based on the measured watts	, assuming the service level is
Declared Noise Emissions (in accordance with ISO 7779 and ISO 9296)	Sound Power (L <sub>WAd</sub> , bels)			Sound Pressure (L <sub>pAm</sub> , decibels)
Typically Configured – Idle		2.9		18
Fixed Disk – Random writes		3.3		21
Longevity and Upgrading	This product can be upgraded, possibly extending its useful life by several years. Upgradeable features and/or components contained in the product may include: Spare parts are available throughout the warranty period and or for up to "5" years after the end of production.			
Batteries		(s) in this product cor	nply with EU Directive 2006/66/E	C
Additional Information	Mercury great Cadmium great Battery size: Battery type • This product 2011/65/EC	ct is in compliance wi	eight weight th the Restrictions of Hazardous	
	<ul> <li>This HP product is designed to comply with the Waste Electrical and Electronic Equipment (WEEE) Directive – 2002/96/EC.</li> <li>This product is in compliance with California Proposition 65 (State of California; Safe Drinking Water and Toxic Enforcement Act of 1986).</li> <li>Plastics parts weighing over 25 grams used in the product are marked per IS011469 and IS01043.</li> <li>This product contains 0% post-consumer recycled plastic (by wt.)</li> <li>This product is 95.1% recycle-able when properly disposed of at end of life.</li> </ul>			
Packaging Materials	External:	PAPER/Corrugate	d	1480 g
	Internal:	PLASTIC/EPE (Exp	anded Polyethylene)	560 g
		PLASTIC/Polyethy		41 g
Material Usage	This product does not contain any of the following substances in excess of regulatory limits (refer to the HP General Specification for the Environment at http://www.hp.com/hpinfo/globalcitizenship/environment/pdf/gse.pdf): • Asbestos • Certain Azo Colorants • Certain Brominated Flame Retardants – may not be used as flame retardants in plastics • Cadmium • Chlorinated Hydrocarbons • Chlorinated Paraffins • Formaldehyde • Halogenated Diphenyl Methanes			
	Lead carbonates and sulfates			
	Lead and Lead compounds			



# Standard Features and Configurable Components (availability may vary by country)

	<ul> <li>Mercuric Oxide Batteries</li> <li>Nickel – finishes must not be used on the external surface designed to be frequently handled or carried by the user.</li> <li>Ozone Depleting Substances</li> <li>Polybrominated Biphenyls (PBBs)</li> <li>Polybrominated Biphenyl Ethers (PBBEs)</li> <li>Polybrominated Biphenyl Oxides (PBBOs)</li> <li>Polychlorinated Biphenyl Oxides (PBBOs)</li> <li>Polychlorinated Terphenyls (PCT)</li> <li>Polyvinyl Chloride (PVC) – except for wires and cables, and certain retail packaging has been voluntarily removed from most applications.</li> <li>Radioactive Substances</li> <li>Tributyl Tin (TBT), Triphenyl Tin (TPT), Tributyl Tin Oxide (TBTO)</li> </ul>
Packaging Usage	<ul> <li>HP follows these guidelines to decrease the environmental impact of product packaging:</li> <li>Eliminate the use of heavy metals such as lead, chromium, mercury and cadmium in packaging materials.</li> <li>Eliminate the use of ozone-depleting substances (ODS) in packaging materials.</li> <li>Design packaging materials for ease of disassembly.</li> <li>Maximize the use of post-consumer recycled content materials in packaging materials.</li> <li>Use readily recyclable packaging materials such as paper and corrugated materials.</li> <li>Reduce size and weight of packages to improve transportation fuel efficiency.</li> <li>Plastic packaging materials are marked according to ISO 11469 and DIN 6120 standards.</li> </ul>
End-of-life Management and Recycling	HP Inc. offers end-of-life HP product return and recycling programs in many geographic areas. To recycle your product, please go to: http://www.hp.com/go/reuse-recycle or contact your nearest HP sales office. Products returned to HP will be recycled, recovered or disposed of in a responsible manner. The EU WEEE directive (2002/95/EC) requires manufacturers to provide treatment information for each product type for use by treatment facilities. This information (product disassembly instructions) is posted on the Hewlett Packard web site at: http://www.hp.com/go/recyclers. These instructions may be used by recyclers and other WEEE treatment facilities as well as HP 0EM customers who integrate and re-sell HP equipment. Global Citizenship Report http://www.hp.com/hpinfo/globalcitizenship/gcreport/index.html Eco-label certifications http://www8.hp.com/us/en/hp-information/environment/ecolabels.html ISO 14001 certificates: http://www.hp.com/hpinfo/globalcitizenship/environment/pdf/PC_GBU_Product_Design_ISO_14K_ Certificate.pdf and http://www.hp.com/hpinfo/globalcitizenship/environment/pdf/cert.pdf

# HP ProOne 400 G4 20.0-in All-in-One Business PC (Non-Touch)

<b>Eco-Label Certifications</b>	This product has received or is in the process of being certified to the following approvals and may be		
& declarations	labeled with one or more of these marks:		
	IT ECO declaration		
	• US ENERGY STAR <sup>®</sup>		
	• EPEAT <sup>®</sup> 2019 registered where applicable. EPEAT <sup>®</sup> registration varies by country. See		
	http://www.epeat.net for registration status in your country*. Search keyword generator on HP's 3rd		
	party option store for solar generator accessories at http://www.hp.com/go/options.		
	TCO Certified		



	*Based on US EPEAT® registration acc http://www.epeat.net for more info		I-2018 EPEAT®. SI	tatus varies by country. Visit
System Configuration	The configuration used for the En Desktop model is based on a "Typ			ise Emissions data for the
Energy Consumption (in accordance with US ENERGY STAR® test method)	115VAC, 60Hz	230VAC		100VAC, 60Hz
Normal Operation (Short idle)	19.55 W	19.85	5 W	19.59 W
Normal Operation (Long idle)	11.10 W	11.24	4 W	11.36 W
Sleep	0.80 W	0.81	W	0.79 W
Off	0.72 W	0.74		0.74 W
	model family. HP computers marked with the ENERGY STAR® Logo are compliant with the applicable U.S. Environmental Protection Agency (EPA) ENERGY STAR® specifications for computers. If a model family does not offer ENERGY STAR® compliant configurations, then energy efficiency data listed is for a typically configured PC featuring a hard disk drive, a high efficiency power supply, and a Microsoft Windows® operating system.			
Heat Dissipation*	115VAC, 60Hz	230VAC,	, 50Hz	100VAC, 60Hz
Normal Operation (Short idle)	67 BTU/hr	67 BTI	U/hr	67 BTU/hr
Normal Operation (Long idle)	38 BTU/hr	38 BTI	-	39 BTU/hr
Sleep	3 BTU/hr	3 BTU	J/hr	3 BTU/hr
Off	2 BTU/hr	3 BTU		3 BTU/hr
	<b>NOTE:</b> Heat dissipation is calculat attained for one hour.	ed based on the me	asured watts, a	ssuming the service level is
Declared Noise Emissions (in accordance with ISO 7779 and ISO 9296)	Sound Power (L <sub>WAd</sub> , bels)		Sound Pressure (L <sub>pAm</sub> , decibels)	
Typically Configured – Idle	3			16
Fixed Disk – Random writes	3.4 22			
Longevity and Upgrading	This product can be upgraded, possibly extending its useful life by several years. Upgradeable features and/or components contained in the product may include: Spare parts are available throughout the warranty period and or for up to "5" years after the end of production.			
Batteries	This battery(s) in this product comply with EU Directive 2006/66/EC Batteries used in the product do not contain: Mercury greater than 1ppm by weight Cadmium greater than 20ppm by weight			
	Battery size: CR2032 (coin cell) Battery type: Lithium			



Additional Information	<ul> <li>This product is in compliance with the Restrictions of Hazardous Substances (RoHS) directive - 2011/65/EC.</li> <li>This HP product is designed to comply with the Waste Electrical and Electronic Equipment (WEEE) Directive – 2002/96/EC.</li> <li>This product is in compliance with California Proposition 65 (State of California; Safe Drinking Water and Toxic Enforcement Act of 1986).</li> </ul>		
	This produce	ts weighing over 25 grams used in the product are t contains 0% post-consumer recycled plastic (by t is 95.1% recycle-able when properly disposed of	wt.)
Packaging Materials	External:	PAPER/Corrugated	1307 g
	Internal:	PLASTIC/EPE (Expanded Polyethylene)	440 g
		PLASTIC/Polyethylene low density	41 g
	PLASTIC/Polyethylene low density         41 g           This product does not contain any of the following substances in excess of regulatory limits (refer to the HP General Specification for the Environment at http://www.hp.com/hpinfo/globalcitizenship/environment/pdf/gse.pdf):           Asbestos         • Certain Azo Colorants           • Certain Brominated Flame Retardants – may not be used as flame retardants in plastics         • Cadmium           • Chlorinated Hydrocarbons         • Chlorinated Hydrocarbons           • Chlorinated Paraffins         • Formaldehyde           • Halogenated Diphenyl Methanes         • Lead carbonates and sulfates           • Lead and Lead compounds         • Mercuric Oxide Batteries           • Nickel – finishes must not be used on the external surface designed to be frequently handled or carried by the user.         • Ozone Depleting Substances           • Polybrominated Biphenyls (PBBs)         • Polybrominated Biphenyl Oxides (PBBcs)         • Polybrominated Biphenyl (PCB)           • Polybroninated Biphenyl (PCCT)         • Polybroninated Terphenyls (PCT)         • Polybroninated Terphenyls (PCT)           • Polyvinyl Chloride (PVC) – except for wires and cables, and certain retail packaging has been voluntarily removed from most applications.         • Radioactive Substances           • Tributyl Tin (TBT), Triphenyl Tin (TPT), Tributyl Tin Oxide (TBTO)         • Tributyl Tin (TBT)		
Packaging Usage	<ul> <li>Eliminate ti materials.</li> <li>Eliminate ti</li> <li>Design paction of the second second</li></ul>	nese guidelines to decrease the environmental imp the use of heavy metals such as lead, chromium, m the use of ozone-depleting substances (ODS) in pac kaging materials for ease of disassembly. The use of post-consumer recycled content materia recyclable packaging materials such as paper and e and weight of packages to improve transportatio	ercury and cadmium in packaging kaging materials. Is in packaging materials. corrugated materials.

End-of-life Management and Recycling	<ul> <li>HP Inc. offers end-of-life HP product return and recycling programs in many geographic areas. To recycle your product, please go to: http://www.hp.com/go/reuse-recycle or contact your nearest HP sales office. Products returned to HP will be recycled, recovered or disposed of in a responsible manner.</li> <li>The EU WEEE directive (2002/95/EC) requires manufacturers to provide treatment information for each product type for use by treatment facilities. This information (product disassembly instructions) is posted on the Hewlett Packard web site at: http://www.hp.com/go/recyclers. These instructions may be used by recyclers and other WEEE treatment facilities as well as HP OEM customers who integrate and re-sell HP equipment.</li> </ul>
HP Inc. Corporate Environmental	For more information about HP's commitment to the environment:
Information	Global Citizenship Report
	http://www.hp.com/hpinfo/globalcitizenship/gcreport/index.html
	Eco-label certifications
	http://www8.hp.com/us/en/hp-information/environment/ecolabels.html
	ISO 14001 certificates:
	http://www.hp.com/hpinfo/globalcitizenship/environment/pdf/PC_GBU_Product_Design_ISO_14K_
	Certificate.pdf
	and
	http://www.hp.com/hpinfo/globalcitizenship/environment/pdf/cert.pdf

### SERVICE AND SUPPORT

On-site Warranty<sup>1</sup>: Three-year (3-3-3) or one-year (1-1-1) limited warranty delivers three years or one year of on-site, next business day<sup>2</sup> service for parts and labor and includes free support 24 x 7<sup>3</sup>. Three-year onsite and labor are not available in all countries. Service offers terms up to 5 years by choosing an optional HP Care Pack. To choose the right level of service for your HP product, visit HP Care Pack Central: http://www.hp.com/go/cpc.<sup>4</sup>

1. Terms and conditions may vary by country. Certain restrictions and exclusions apply. Other warranty variations may be offered in your region.

On-site service may be provided pursuant to a service contract between HP and an authorized HP third-party provider, and is not available in certain countries. Global service response times are based on commercially reasonable best effort and may vary by country.
 Technical telephone support applies only to HP-configured and third-party HP qualified hardware and software. Toll-free calling and 24 x 7 support may not be available in some countries.

4. Service levels and response times for HP Care Packs may vary depending on your geographic location. Service starts on date of hardware purchase. Restrictions and limitations apply. For details, visit www.hp.com/go/cpc. HP services are governed by the applicable HP terms and conditions of service provided or indicated to Customer at the time of purchase. Customer may have additional statutory rights according to applicable local laws, and such rights are not in any way affected by the HP terms and conditions of service or the HP Limited Warranty provided with your HP Product.

### PROCESSORS

#### Intel<sup>®</sup> 8th Generation Core™ Processors

All HP ProDesk & ProOne 400 Business PC models featuring this technology include processors that are part of the Intel® Stable Image Platform Program (SIPP) designed to ensure the stability promise inherent in the value proposition of the HP ProDesk and ProOne 400 Business PC,

Intel<sup>®</sup> Advanced Management Technology (AMT) v12<sup>1</sup> – An advanced set of remote management features and functionality which provides network administrators the latest and most effective tools to remotely discover, heal, and protect networked client systems regardless of the system's health or power state. AMT 12 includes the following advanced management functions:

- Support for configuration of Intel<sup>®</sup> AMT 12.0 new capabilities
- No reset after provisioning
- Support changes to BIOS table 130
- Support for Microsoft Windows Server 2012 R2
- Support for New Microsoft SQL Server Versions including Standard and Enterprise editions
- Support for Intel<sup>®</sup> SSD Prop 2500 Series
- Support for Intel<sup>®</sup> Enterprise Digital Fence
- The Platform Discovery Utility can now discover these additional Intel® products:
- Intel<sup>®</sup> SSD Pro 2500 Series; Enterprise Digital Fence
- Intel<sup>®</sup> Identity Protection Technology with One Time Password; Public Key Infrastructure; Multi Factor Authentication
- Intel<sup>®</sup> Identity Protection Technology with Intel<sup>®</sup> WiGig
- New Profile Editor and Profile Editor Plugin Interface
- New Required Permissions for Solutions Framework

1. Intel<sup>®</sup> Active Management Technology requires an Intel<sup>®</sup> AMT-enabled chipset, network hardware and software, as well as connection with a power source and a corporate network connection. Setup requires configuration by the purchaser and may require scripting with the management console or further integration into existing security frameworks to enable certain functionality. It may also require modifications of implementation of new business processes.



### **DISPLAY PANEL SPECIFICATIONS<sup>1</sup>**

#### HP ProOne 400 G4 AIO PC

#### 23.8" diagonal IPS widescreen WLED backlit anti-glare LCD (1920 x 1080) non-touch

Туре	IPS WLED Backlit LCD
Active area (mm)	527.04 x 296.46
Native Resolution (HxV)	1920 x 1080
Refresh Rate	60 Hz @ 1920 x 1080
Aspect ratio	16:9
Pixel pitch (HxV)(mm)	0.2745 x 0.2745
Contrast ratio (typical)	1000:1
Brightness (typical)	250nits
Viewing angle (typical) (HxV)	178°x 178°
Backlight lamp life (to half brightness)	30,000 hours minimum
Color support	Up to 16.7 million colors with the use of FRC technology
Color gamut (typical)	NTSC 72%
Anti-glare	Yes
Response Time	14ms (typical)
Default color temperature	Warm (6500K)

20.0" diagonal TN widescreen WLED backlit anti-glare LCD (1600 x 900) Non-touch

Туре	TN WLED Backlit LCD
Active area (mm)	442.8 x 249.075
Native Resolution (HxV)	1600 x 900
Refresh Rate	60 Hz @ 1600 x 900
Aspect ratio	16:9
Pixel pitch (HxV)(mm)	0.276 x 0.276
Contrast ratio (typical)	1000:1
Brightness (typical)	250nits
Viewing angle (typical) (HxV)	170°x160°
Backlight lamp life (to half brightness)	30,000 hours minimum
Color support	Up to 16.7 million colors with the use of FRC technology
Color gamut (typical)	NTSC 72%
Anti-glare	Yes
Response Time	5ms (typical)
Default color temperature	Warm (6500K)

1. All specifications represent the typical specifications provided by HP's component manufacturers; actual performance may vary either higher or lower.



### GRAPHICS

### Intel<sup>®</sup> UHD Graphics (integrated)

Graphics Controller	Integrated
DisplayPort™	Multimode capable; supports HDCP, Display Port Audio (2 streams), HBR2 link rates and Multi- Stream Technology for a maximum of 3 displays connected to any output controlled by Intel® Graphics
НДМІ	Supports HDMI 2.0a features Supports HDCP 2.2 Supports audio over HDMI
VGA	VGA output
USB-C™ DP Alt Mode	DisplayPort™ over the USB-C™ module
Memory	The actual amount of maximum graphics memory can be >4GB. System memory is allocated for graphics as needed using Intel's Dynamic Video Memory Technology (DVMT), to provide an optimal balance between graphics and system memory use.
Maximum Color Depth	up to 10 bits/color
Graphics/Video API Support	HEVC 10b Enc/Dec HW VP9 10b Dec HW HDR Rec. 2020 DX12
Max. Resolution (VGA)	2048 x 1536@60Hz
Max. Resolution (HDMI)	4096 x 2160@60Hz
Max. Resolution (DP)	4096 x 2160@60Hz

#### AMD® Radeon™ R7 430 2 GB DP+VGA

Engine Clock	780 MHz
Memory Clock	1100 MHz
Memory Size(width)	2 GB (128-bit)
Memory Type	128M x 32 GDDR5
Max. Resolution(VGA)	2048x1536
Max. Resolution(DP)	4096x2160@60Hz
Multi Display Support	2 displays
HDCP Compliance	Yes
Rear I/O connectors(bracket)	VGA+DP
Cooling(active/passive)	Active fan-sink (Active cooling with dynamic speed)
Total power consumption(W)	<50W
PCB form-factor with bracket	LP PCB with FH/LP bracket



### Standard Features and Configurable Components (availability may vary by country)

### AMD<sup>®</sup> Radeon<sup>™</sup> R7 430 2 GB 2DP

Engine Clock	780 MHz
Memory Clock	1100 MHz
Memory Size(width)	2 GB (128-bit)
Memory Type	128M x 32 GDDR5
Max. Resolution(DP)	4096x2160@60Hz
Multi Display Support	2 displays
HDCP Compliance	Yes
Rear I/O connectors(bracket)	2DP
Cooling(active/passive)	Active fan-sink (Active cooling with dynamic speed)
Total power consumption(W)	<50W
PCB form-factor with bracket	LP PCB with FH/LP bracket

#### AMD R7 430 64bits card (2DP)

Engine Clock	780 MHz
Memory Clock	1100 MHz
Memory Size(width)	2 GB(64-bit)
Memory Type	256M x 32 GDDR5
Max. Resolution(DP)	4096x2160@60Hz
Multi Display Support	2 displays
HDCP Compliance	Yes
Rear I/O connectors(bracket)	2DPx2
Cooling(active/passive)	Active fan-sink (Active cooling with dynamic speed)
Total power consumption(W)	<50W
PCB form-factor with bracket	LP PCB with FH/LP bracket

#### AMD R7 430 64bits card (DV+VGA)

Engine Clock	780 MHz
Memory Clock	1100 MHz
Memory Size(width)	2 GB(64-bit)
Memory Type	256M x 32 GDDR5
Max. Resolution(VGA)	2048x1536@60Hz
Max. Resolution(DP)	4096x2160@60Hz
Multi Display Support	2 displays
HDCP Compliance	Yes
Rear I/O connectors(bracket)	DP + VGA
Cooling(active/passive)	Active fan-sink (Active cooling with dynamic speed)
Total power consumption(W)	<50W
PCB form-factor with bracket	LP PCB with FH/LP bracket



### Standard Features and Configurable Components (availability may vary by country)

### AMD® Radeon™ RX550 4 GB FH 2DP+HDMI

Engine Clock	1183MHz
Memory Clock	7 Gbps
Memory Size(width)	4 GB (128-bit)
Memory Type	GDDR5
Max. Resolution(HDMI)	4096x2160 @ 60Hz
Max. Resolution(DP)	5120x2880 @ 60Hz
Multi Display Support	3 displays
HDCP Compliance	Yes
Rear I/O connectors(bracket)	2DP+HDMI
Cooling(active/passive)	Active fan-sink (Active cooling with dynamic speed)
Total power consumption(W)	<62W
PCB form-factor with bracket	ATX (Full height) PCB with ATX single slot bracket

#### AMD® Radeon™ RX550X 4 GB FH 2DP+HDMI

Engine Clock	1183MHz
Memory Clock	7 Gbps
Memory Size(width)	4 GB(128-bit)
Memory Type	GDDR5
Max. Resolution(HDMI)	4096x2160 @ 60Hz
Max. Resolution(DP)	5120x2880 @ 60Hz
Multi Display Support	2 displays
HDCP Compliance	Yes
Rear I/O connectors(bracket)	DP + HDMI
Cooling(active/passive)	Active fan-sink (Active cooling with dynamic speed)
Total power consumption(W)	<62W
PCB form-factor with bracket	ATX (Full height) PBC with ATX single slot bracket

#### AMD<sup>®</sup> Radeon<sup>™</sup> 535 with 2 GB GDDR5

Memory	2 GB 64-bit wide frame buffer operating at 1125MHz.
Controller Clock Speed	AMD Radeon™ 535 GPU operating at 1024 MHz
Architecture	Hybrid Graphics AMD GPU uses Intel® graphics controller for display control
Bus Connection	PCIE 3.0 x8
Graphics /API support	DIRECTX 12, Open GL 4.5, Open CL2.0, UVD
Display support	Same as for the Intel <sup>®</sup> integrated graphics solution
Max. Resolution (HDMI)	4096 X 2160@60Hz
Max. Resolution (DP)	4096 X 2160@60Hz



### Standard Features and Configurable Components (availability may vary by country)

### AMD® Radeon™ 520 1GB Graphics Card

Engine Clock	780 MHz
Memory Clock	1100 MHz
Memory Size(width)	1GB(32-bit)
Memory Type	256M x 32 GDDR5
Max. Resolution(VGA)	2048x1536
Max. Resolution(DP)	4096x2160@60Hz
Multi Display Support	2 displays
HDCP Compliance	Yes
Rear I/O connectors(bracket)	VGA+DP
Cooling(active/passive)	Active fan-sink (Active cooling with dynamic speed)
Total power consumption(W)	<50W
PCB form-factor with bracket	LP PCB with FH/LP bracket

#### NVIDIA® GeForce® GT730 2GB DP DVI PCIe x8 Graphics Card

Engine Clock	902 MHz
Memory Clock	1250 MHz
Memory Size(width)	2 GB (64-bit)
Memory Type	256Mx32 GDDR5
Max. Resolution(DVI)	2560 x 1600 x 30 bpp @ 60Hz (Dual Link)
Max. Resolution(DP)	4096 x 2160 x 24 bpp @ 60 Hz (DP1.2)
Multi Display Support	Up to 2 displays
HDCP Compliance	Yes
Rear I/O connectors(bracket)	DL DVI-I + DP
Cooling(active/passive)	Active fan-sink (Active cooling with dynamic speed)
Total power consumption(W)	35 W
PCB form-factor with bracket	2-pin fan connector for fan sink power/speed control
Engine Clock	902 MHz



Standard Features and Configurable Components (availability may vary by country)

### STORAGE

### 500 GB 7200RPM 3.5in SATA HDD

Capacity	500 GB
Rotational Speed	7,200 rpm
Interface	SATA 6.0 Gb/s
Buffer Size	16 MB
Logical Blocks	976,773,168
Seek Time	11 ms (Average)
Height (nominal)	1 in/2.54 cm
Width	Media diameter: 3.5 in/8.89 cm Physical size: 4 in/10.2 cm
Operating Temperature	41° to 131° F (5° to 55° C)

**NOTE:** For hard drives and solid state drives, GB = 1 billion bytes. TB = 1 trillion bytes. Actual formatted capacity is less. Up to 36 GB (for Windows 10) of system disk is reserved for the system recovery software.

### 1 TB 7200RPM 3.5in SATA HDD

Capacity	1 TB
Rotational Speed	7,200 rpm
Interface	SATA 6.0 Gb/s
Buffer Size	32 MB
Logical Blocks	1,953,525,168
Seek Time	11 ms (Average)
Height	1 in/2.54 cm
Width	Media diameter: 3.5 in/8.89 cm Physical size: 4 in/10.2 cm
Operating Temperature	41° to 131° F (5° to 55° C)



Standard Features and Configurable Components (availability may vary by country)

### 2 TB 7200RPM 3.5in SATA HDD

Capacity	2 TB
Rotational Speed	7,200 rpm
Interface	SATA 6.0 Gb/s
Buffer Size	64 MB
Seek Time	11 ms (Average)
Height	1.028 in/26.11 mm
Width	4.0 in/101.6 mm
Operating Temperature	41° to 131° F (5° to 55° C)

**NOTE:** For hard drives and solid state drives, GB = 1 billion bytes. TB = 1 trillion bytes. Actual formatted capacity is less. Up to 36 GB (for Windows 10) of system disk is reserved for the system recovery software.

### 500 GB 7200RPM 2.5in SATA HDD

Capacity	500GB
Rotational Speed	7,200 rpm
Interface	SATA 6 Gb/s
Buffer Size	16 MB
Logical Blocks	976,773,168
Seek Time	12 ms (Average)
Height	0.267 in/6.8 mm (nominal)
Width	2.75 in/70 mm (nominal)
Operating Temperature	41° to 131° F (5° to 55° C)



Standard Features and Configurable Components (availability may vary by country)

### 1 TB 7200RPM 2.5in SATA HDD

Capacity	1 TB
Rotational Speed	7,200 rpm
Interface	SATA 6 Gb/s
Buffer Size	32 MB
Logical Blocks	1,953,525,168
Seek Time	12 ms (Average)
Height	0.374 in/9.5 mm (nominal)
Width	2.75 in/70 mm (nominal)
Operating Temperature	41° to 131° F (5° to 55° C)

**NOTE:** For hard drives and solid state drives, GB = 1 billion bytes. TB = 1 trillion bytes. Actual formatted capacity is less. Up to 36 GB (for Windows 10) of system disk is reserved for the system recovery software.

#### 2 TB 5400RPM 2.5in SATA HDD

Capacity	2 TB
Rotational Speed	5,400 rpm
Interface	SATA 6 Gb/s
Buffer Size	128 MB
Logical Blocks	3,907,050,336
Seek Time	12 ms (Average)
Height	0.374 in/9.5 mm (nominal)
Width	2.75 in/70 mm (nominal)
Operating Temperature	41° to 131° F (5° to 55° C)



Standard Features and Configurable Components (availability may vary by country)

### 500 GB 7200RPM 2.5in Self Encrypted OPAL2 SATA HDD

Capacity	500 GB
Rotational Speed	Self-Encrypting (SED) Solid State Drive with SATA interface
Interface	SATA 6 Gb/s
Buffer Size	32 MB
Logical Blocks	976,773,168
Seek Time	12 ms (Average)
Height	0.267 in/6.8 mm (nominal)
Width	2.75 in/70 mm (nominal)
Operating Temperature	41° to 131° F (5° to 55° C)

**NOTE:** For hard drives and solid state drives, GB = 1 billion bytes. TB = 1 trillion bytes. Actual formatted capacity is less. Up to 36 GB (for Windows 10) of system disk is reserved for the system recovery software.

#### 500 GB 7200RPM 2.5in Self Encrypted Federal Information Processing Standard SATA HDD

Capacity	500 GB
Rotational Speed	Self-Encrypting (SED) Solid State Drive with SATA interface
Interface	SATA 6 Gb/s
Buffer Size	32 MB
Logical Blocks	976,773,168
Seek Time	12 ms (Average)
Height	0.267 in/6.8 mm (nominal)
Width	2.75 in/70 mm (nominal)
Operating Temperature	41° to 131° F (5° to 55° C)



Standard Features and Configurable Components (availability may vary by country)

### 500 GB 5400RPM 2.5in SATA SSHD

Capacity	500 GB
Rotational Speed	5,400 rpm
Interface	Solid State Hybrid Drive (SSHD) technology with NAND Flash
Buffer Size	SATA 6 Gb/s
Logical Blocks	64 MB
Seek Time	8 GB
Height	12 ms (Average)
Width	0.267 in/6.8 mm (nominal)
Operating Temperature	2.75 in/70 mm (nominal)

**NOTE:** For hard drives and solid state drives, GB = 1 billion bytes. TB = 1 trillion bytes. Actual formatted capacity is less. Up to 36 GB (for Windows 10) of system disk is reserved for the system recovery software.

#### 1 TB 5400RPM 2.5in SATA SSHD

1 TB
5,400 rpm
Solid State Hybrid Drive (SSHD) technology with NAND Flash
SATA 6 Gb/s
64 MB
8 GB
12 ms (Average)
0.374 in/9.5 mm (nominal)
2.75 in/70 mm (nominal)



Standard Features and Configurable Components (availability may vary by country)

### 2 TB 5400RPM 2.5in SATA SSHD

Capacity	2 TB
Rotational Speed	5,400 rpm
Interface	Solid State Hybrid Drive (SSHD) technology with NAND Flash
Buffer Size	SATA 6 Gb/s
Logical Blocks	128 MB
Seek Time	8 GB
Height	12 ms (Average)
Width	0.374 in/9.5 mm (nominal)
Operating Temperature	2.75 in/70 mm (nominal)

**NOTE:** For hard drives and solid state drives, GB = 1 billion bytes. TB = 1 trillion bytes. Actual formatted capacity is less. Up to 36 GB (for Windows 10) of system disk is reserved for the system recovery software.

#### 128 GB 2.5in SATA Three Layer Cell SSD

Drive Weight	<50g
Capacity	128 GB
Height	7mm
Length	100.45mm
Width	69.85mm
Interface	SATA 3.0 (6Gb/s)
Performance	Up to Random Read/Write = 70K/40K IOPS
Maximum Sequential Read	Up to 530MB/s
Maximum Sequential Write	Up to 380MB/s
Logical Blocks	250,069,680
Operating Temperature	0° to 70°C (32° to 158°F) [ambient temp]
Features	DIPM; TRIM

Standard Features and Configurable Components (availability may vary by country)

### 256 GB 2.5in SATA Three Layer Cell SSD

Drive Weight	<62g
Capacity	256 GB
Height	7mm
Length	100.45mm
Width	69.85mm
Interface	SATA 3.0 (6Gb/s)
Performance	Up to Random Read/Write = 55K/68K IOPS
Maximum Sequential Read	Up to 530MB/s
Maximum Sequential Write	Up to 450MB/s
Logical Blocks	500,118,192
Operating Temperature	0° to 70°C (32° to 158°F) [ambient temp]
Features	DIPM; TRIM

**NOTE:** For hard drives and solid state drives, GB = 1 billion bytes. TB = 1 trillion bytes. Actual formatted capacity is less. Up to 36 GB (for Windows 10) of system disk is reserved for the system recovery software.

#### 512 GB 2.5in SATA Three Layer Cell SSD

Drive Weight	<50g
Capacity	512 GB
Height	7mm
Length	100.45mm
Width	69.85mm
Interface	SATA 3.0 (6Gb/s)
Performance	Up to Random Read/Write = 92K/83K IOPS
Maximum Sequential Read	Up to 530MB/s
Maximum Sequential Write	Up to 500MB/s
Logical Blocks	1,000,215,216
Operating Temperature	0° to 70°C (32° to 158°F) [ambient temp]
Features	DIPM; TRIM



Standard Features and Configurable Components (availability may vary by country)

### 256 GB 2.5in SATA Self Encrypted OPAL2 Three Layer Cell SSD

Drive Weight	<50g
Capacity	256 GB
Height	7mm
Length	100.45mm
Width	69.85mm
Interface	SATA 3.0 (6Gb/s)
Performance	Up to Random Read/Write = 55K/80K IOPS
Maximum Sequential Read	Up to 530MB/s
Maximum Sequential Write	Up to 500MB/s
Logical Blocks	500,118,192
Operating Temperature	0° to 70°C (32° to 158°F) [ambient temp]
Features	DIPM; TRIM; TCG-OPAL2.0 security

**NOTE:** For hard drives and solid state drives, GB = 1 billion bytes. TB = 1 trillion bytes. Actual formatted capacity is less. Up to 36 GB (for Windows 10) of system disk is reserved for the system recovery software.

#### 512 GB 2.5in SATA Self Encrypted OPAL2 Three Layer Cell SSD

Drive Weight	<50g
Capacity	512 GB
Height	7mm
Length	100.45mm
Width	69.85mm
Interface	SATA 3.0 (6Gb/s)
Performance	Up to Random Read/Write = 92K/83K IOPS
Maximum Sequential Read	Up to 530MB/s
Maximum Sequential Write	Up to 500MB/s
Logical Blocks	1,000,215,216
Operating Temperature	0° to 70°C (32° to 158°F) [ambient temp]
Features	DIPM; TRIM; TCG-OPAL2.0 security

Standard Features and Configurable Components (availability may vary by country)

### 256 GB 2.5in SATA Self Encrypted Federal Information Processing Standard SSD

Drive Weight	<40g
Capacity	256 GB
Height	7mm
Length	100.45mm
Width	69.85mm
Interface	SATA 3.0 (6Gb/s)
Performance	Up to Random Read/Write = 55K/83K IOPS
Maximum Sequential Read	Up to 530MB/s
Maximum Sequential Write	Up to 500MB/s
Logical Blocks	500,118,192
Operating Temperature	0° to 70°C (32° to 158°F) [ambient temp]
Features	DIPM; TRIM; FIPS 140-2 security

**NOTE:** For hard drives and solid state drives, GB = 1 billion bytes. TB = 1 trillion bytes. Actual formatted capacity is less. Up to 36 GB (for Windows 10) of system disk is reserved for the system recovery software.

### 512 GB 2.5in SATA Self Encrypted Federal Information Processing Standard SSD

Drive Weight	<45g
Capacity	512 GB
Height	7mm
Length	100.45mm
Width	69.85mm
Interface	SATA 3.0 (6Gb/s)
Performance	Up to Random Read/Write = 92K/83K IOPS
Maximum Sequential Read	Up to 530MB/s
Maximum Sequential Write	Up to 500MB/s
Logical Blocks	1,000,215,216
Operating Temperature	0° to 70°C (32° to 158°F) [ambient temp]
Features	DIPM; TRIM; FIPS 140-2 security

Standard Features and Configurable Components (availability may vary by country)

### 128 GB M.2 2280 PCIe NVMe SSD

Drive Weight	< 10g
Capacity	128 GB
Height	2.38mm
Length	80mm
Width	22mm
Interface	PCIE Gen3
Performance	Up to Random Read/Write = 60K/50K IOPS
Maximum Sequential Read	Up to 1400MB/s
Maximum Sequential Write	Up to 395MB/s
Logical Blocks	250,069,680
Operating Temperature	0° to 70°C (32° to 158°F) [ambient temp]
Features	APST; ASPM L1.2; NVME spec 1.2

**NOTE:** For hard drives and solid state drives, GB = 1 billion bytes. TB = 1 trillion bytes. Actual formatted capacity is less. Up to 36 GB (for Windows 10) of system disk is reserved for the system recovery software.

#### 256 GB M.2 2280 PCIe NVMe SSD

Drive Weight	< 10g
Capacity	256 GB
Height	2.38mm
Length	80mm
Width	22mm
Interface	PCIE Gen3
Performance	Up to Random Read/Write = 120K/170K IOPS
Maximum Sequential Read	Up to 1600MB/s
Maximum Sequential Write	Up to 780MB/s
Logical Blocks	500,118,192
Operating Temperature	0° to 70°C (32° to 158°F) [ambient temp]
Features	APST; ASPM L1.2; NVME spec 1.2



Standard Features and Configurable Components (availability may vary by country)

### 512 GB M.2 2280 PCIe NVMe SSD

Drive Weight	< 10g
Capacity	512 GB
Height	2.38mm
Length	80mm
Width	22mm
Interface	PCIE Gen3
Performance	Up to Random Read/Write = 200K/180K IOPS
Maximum Sequential Read	Up to 1600MB/s
Maximum Sequential Write	Up to 860MB/s
Logical Blocks	1,000,215,216
Operating Temperature	0° to 70°C (32° to 158°F) [ambient temp]
Features	APST; ASPM L1.2; NVME spec 1.2

**NOTE:** For hard drives and solid state drives, GB = 1 billion bytes. TB = 1 trillion bytes. Actual formatted capacity is less. Up to 36 GB (for Windows 10) of system disk is reserved for the system recovery software.

#### 128 GB M.2 2280 PCIe NVMe Three Layer Cell SSD

Drive Weight	< 10g
Capacity	128 GB
Height	2.38mm
Length	80mm
Width	22mm
Interface	PCIE Gen3
Performance	Up to Random Read/Write = 140K/40K IOPS
Maximum Sequential Read	Up to 2800MB/s
Maximum Sequential Write	Up to 600MB/s
Logical Blocks	250,069,680
Operating Temperature	0° to 70°C (32° to 158°F) [ambient temp]
Features	APST; ASPM L1.2; NVME spec 1.2

Standard Features and Configurable Components (availability may vary by country)

### 256GB M.2 2280 PCIe NVMe Three Layer Cell SSD

Drive Weight	< 10g
Capacity	256 GB
Height	2.38mm
Length	80mm
Width	22mm
Interface	PCIE Gen3
Performance	Up to Random Read/Write = 150K/180K IOPS
Maximum Sequential Read	Up to 2700MB/s
Maximum Sequential Write	Up to 1000MB/s
Logical Blocks	500,118,192
Operating Temperature	0° to 70°C (32° to 158°F) [ambient temp]
Features	APST; ASPM L1.2; NVME spec 1.2

**NOTE:** For hard drives and solid state drives, GB = 1 billion bytes. TB = 1 trillion bytes. Actual formatted capacity is less. Up to 36 GB (for Windows 10) of system disk is reserved for the system recovery software.

#### 512 GB M.2 2280 PCIe NVMe Three Layer Cell SSD

Drive Weight	< 10g
Capacity	512 GB
Height	2.38mm
Length	80mm
Width	22mm
Interface	PCIE Gen3
Performance	Up to Random Read/Write = 270K/235K IOPS
Maximum Sequential Read	Up to 2900MB/s
Maximum Sequential Write	Up to 1100MB/s
Logical Blocks	1,000,215,216
Operating Temperature	0° to 70°C (32° to 158°F) [ambient temp]
Features	APST; ASPM L1.2; NVME spec 1.2



Standard Features and Configurable Components (availability may vary by country)

### 1 TB M.2 2280 PCIe NVMe Three Layer Cell SSD

Drive Weight	< 10g
Capacity	1 TB
Height	2.38mm
Length	80mm
Width	22mm
Interface	PCIE Gen3
Performance	Up to Random Read/Write = 290K/240K IOPS
Maximum Sequential Read	Up to 2900MB/s
Maximum Sequential Write	Up to 2100MB/s
Logical Blocks	2,000,409,264
Operating Temperature	0° to 70°C (32° to 158°F) [ambient temp]
Features	APST; ASPM L1.2; NVME spec 1.2

**NOTE:** For hard drives and solid state drives, GB = 1 billion bytes. TB = 1 trillion bytes. Actual formatted capacity is less. Up to 36 GB (for Windows 10) of system disk is reserved for the system recovery software.

#### 256GB M.2 2280 PCIe NVMe Self Encrypted OPAL2 Three Layer Cell SSD

Drive Weight	< 10g
Capacity	256 GB
Height	2.38mm
Length	80mm
Width	22mm
Interface	PCIE Gen3
Performance	Up to Random Read/Write = 150K/180K IOPS
Maximum Sequential Read	Up to 2700MB/s
Maximum Sequential Write	Up to 1000MB/s
Logical Blocks	500,118,192
Operating Temperature	0° to 70°C (32° to 158°F) [ambient temp]
Features	APST; ASPM L1.2; NVME spec 1.2; TCG-OPAL2 security

Standard Features and Configurable Components (availability may vary by country)

### 512 GB M.2 2280 PCIe NVMe Self Encrypted OPAL2 Three Layer Cell SSD

Drive Weight	< 10g
Capacity	512 GB
Height	2.38mm
Length	80mm
Width	22mm
Interface	PCIE Gen3
Performance	Up to Random Read/Write = 270K/235K IOPS
Maximum Sequential Read	Up to 2900MB/s
Maximum Sequential Write	Up to 1100MB/s
Logical Blocks	1,000,215,216
Operating Temperature	0° to 70°C (32° to 158°F) [ambient temp]
Features	APST; ASPM L1.2; NVME spec 1.2; TCG-OPAL2 security

**NOTE:** For hard drives and solid state drives, GB = 1 billion bytes. TB = 1 trillion bytes. Actual formatted capacity is less. Up to 36 GB (for Windows 10) of system disk is reserved for the system recovery software.

### HP 9.5mm Slim DVD-ROM Drive

Height	9.5 mm height
Orientation	Either horizontal or vertical
Interface type	SATA/ATAPI
Dimensions (W x H x D)	5.04 x 0.37 x 5.0 in (128 x 9.5 x 127 mm) without bezel
Weight (max)	Up to 0.31 lb (140g) without bezel
Read Speeds	DVD+R/-R/+RW/
-	-RW/+R DL /-R DL Up to 8X
	DVD-ROM Up to 8X
	CD-ROM, CD-R Up to 24X
	CD-RW Up to 24X
Access time	
(typical reads, including	Random: DVD-ROM: 170 ms (typical), CD-ROM: 170 ms (typical)
settling)	Full stroke: DVD-ROM: 320 ms (typical), CD-ROM: 320 ms (typical)
	Source Slimline SATA DC power receptacle
	DC Power Requirement 5 VDC ± 5%-100 mV ripple p-p
Power	DC Current 5 VDC (< 1000 mA typical, 1600 mA maximum)
	Temperature 41° to 122° F (5° to 50° C)
Environmental conditions	Relative Humidity 10% to 80%
(operating - non-condensing)	Maximum Wet Bulb Temperature 84° F (29° C)



Standard Features and Configurable Components (availability may vary by country)

### HP 9.5mm Slim DVD Writer Drive

Height	9.5 mm height
Orientation	Either horizontal or vertical
Interface type	SATA/ATAPI
Disc recording capacity	Up to 8.5 GB DL or 4.7 GB standard
Dimensions (W x H x D)	5.04 x 0.37 x 5.0 in (128 x 9.5 x 127 mm) without bezel
Weight (max)	0.31 lb (140 q)
weight (max)	DVD-R DL - Up to 6X
	DVD-R DL - Op to 8X DVD+R - Up to 8X
	DVD+RW - Up to 8X
	DVD+R DL - Up to 6X
	DVD-R - Up to 8X
	DVD-RW - Up to 6X
	CD-R - Up to 24X
	CD-RW – Up to 10X
	DVD-RW, DVD+RW - Up to 8X
	DVD-R DL, DVD+R DL - Up to 8X
	DVD+R, DVD-R - Up to 8X
	DVD-ROM DL, DVD-ROM - Up to 8X
Dood Coordo	CD-ROM, CD-R - Up to 24X
Read Speeds	CD-RW - Up to 24X
Access time	Random DVD-ROM: 170 ms (typical), CD-ROM: 170 ms (typical)
(typical reads, including settling)	Full Stroke DVD-ROM: 320 ms (typical), CD-ROM: 320 ms (typical) Stop Time 6 seconds (typical)
	Source Slimline SATA DC power receptacle
	DC Power Requirement 5 VDC ± 5%-100 mV ripple p-p
Power	DC Current 5 VDC (< 1000 mA typical, 1600 mA maximum)
	Temperature 41° to 122° F (5° to 50° C)
Environmental conditions	Relative Humidity 10% to 80%
(operating - non-condensing)	Maximum Wet Bulb Temperature 84° F (29° C)

Standard Features and Configurable Components (availability may vary by country)

### HP 9.5mm Slim Blu-Ray Writer Drive

IIP 9.5IIIII Stilli Btu-Kay W	
Height	9.5 mm height
Orientation	Either horizontal or vertical
Interface type	SATA/ATAPI
Disc recording capacity	Up to 128 GB QL, 100 GB TL, 50 GB DL or 25 GB standard SL
Dimensions (W x H x D)	5.04 x 0.37 x 5.0 in (128 x 9.5 x 127 mm) without bezel
Weight (max)	0.29 lb (132 g)
	BD-R Up to 4X
	BD-RE Up to 2X
	BD-R Up to 6X
	BD-RE Up to 2X
	DVD-R Up to 8X
	DVD-RW Up to 6X
	DVD+R Up to 8X
	DVD+RW Up to 8X DVD-RAM Up to 5X
	CD-R Up to 24X
Write Speeds	CD-RW Up to 10X
•	BD-R Up to 6X
	BD-RE Up to 4X
	BD-ROM Up to 6X
	BD-R Up to 6X
	BD-RE Up to 6X
	DVD-ROM Up to 8X
	DVD-R Up to 8X
	DVD-RW Up to 8X DVD+R Up to 8X
	DVD+RW Up to 8X
	BDMV (AACS Compliant
	Disc)
	Up to 6x/2x (Read/Play)
	DVD-RAM Up to 5x
	DVD-Video (CSS
	Compliant Disc)
	Up to 8x/4x (Read/Play)
Read Speeds	CD-R/RW/ROM Up to 24x CD-DA (DAE) Up to 24X/10X (Read/Play)
Reau Specus	Random BD-ROM: 205 ms (typical), DVD-ROM: 185 ms (typical),
Access time	CD-ROM: 165 ms (typical)
(typical reads, including	Full Stroke BD-ROM: 350 ms (typical), DVD-ROM: 345 ms (typical),
settling)	CD-ROM: 340 ms (typical)
-	Source Slimline SATA DC power receptacle
	DC Power Requirement 5 VDC ± 5%-100 mV ripple p-p
Power	DC Current 5 VDC -1200 mA typical, 2000 mA maximum
	Temperature 41° to 122° F (5° to 50° C)
Environmental conditions	Relative Humidity 10% to 80%
(operating - non-condensing)	Maximum Wet Bulb Temperature 84° F (29° C)



### **NETWORKING AND COMMUNICATIONS**

Intel® I219-LM Gigabit Network Connection (standard)	
Connector	RJ-45
System Interface	PCI (Intel® proprietary) + SMBus
Data rates supported	10 Mbit/s operation (10BASE-T; IEEE 802.3i; IEEE 802.3 clauses 13-14)
	100 Mbit/s operation (100BASE-TX; IEEE 802.3u; IEEE 802.3 clauses 21-30)
	1000 Mbit/s operation (1000BASE-T; IEEE 802.3ab; IEEE 802.3 clauses 40)
	Auto-Negotiation (Automatic Speed Selection)
	Full Duplex Operation at all Speeds, Half Duplex operation at 10 and 100 Mbit/s
IEEE Compliance	IEEE 802.1p QoS (Quality of Service) Support
	IEEE 802.1q VLAN support
	IEEE 802.3x Flow Control (IEEE 802.3 clauses 31-32; configurable)
	IEEE 802.3az EEE (Energy Efficient Ethernet)
Performance	TCP/IP/UDP Checksum Offload (configurable)
	Protocol Offload (ARP & NS)
	Large send offload and Giant send offload
	Receiving Side Scaling
	Jumbo Frame 9K
Power consumption	Cable Disconnection: 25mW
	100Mbps Full Run: 450mW
	1000bp Full Run: 1000mW
	WoL Enable(S3/S4/S5): 50mW
	WoL Disable(S3/S4/S5): 25mW
Power	ACPI compliant – multiple power modes
Management	Situation-sensitive features reduce power consumption
	Advanced link down power saving for reducing link down power consumption
Management Interface	Auto MDI/MDIX Crossover cable detection
IT Manageability	Wake-on-LAN from standby and hibernation (Magic Packet and Microsoft Wake-Up Frame);
	Wake-on-LAN from off (Magic Packet only)
	PXE 2.1 Remote Boot
	Statistics Gathering (SNMP MIB II, Ethernet-like MIB, Ethernet MIB (802.3x, clause 30))
	Comprehensive diagnostic and configuration software suite
	Virtual Cable Doctor for Ethernet cable status
Security & Manageability	Intel <sup>®</sup> vPro™ support with appropriate Intel <sup>®</sup> chipset components

Realtek RTL8111HSH-CG Gi	Realtek RTL8111HSH-CG Gigabit Network Connection (standard)	
Connector	RJ-45	
System Interface	PCIe + SMBus	
Data rates supported	10 Mbit/s operation (10BASE-T; IEEE 802.3i; IEEE 802.3 clauses 13-14)	
	100 Mbit/s operation (100BASE-TX; IEEE 802.3u; IEEE 802.3 clauses 21-30)	
	1000 Mbit/s operation (1000BASE-T; IEEE 802.3ab; IEEE 8023 clauses 40)	
	Auto-Negotiation (Automatic Speed Selection)	
	Full Duplex Operation at all Speeds, Half Duplex operation at 10 and 100 Mbit/s	
IEEE Compliance	IEEE 802.1p QoS (Quality of Service) Support	
	IEEE 802.1q VLAN support	
	IEEE 802.3x Flow Control (IEEE 802.3 clauses 31-32; configurable)	
	IEEE 802.3az EEE (Energy Efficient Ethernet)	
Performance	TCP/IP/UDP Checksum Offload (configurable)	
	Protocol Offload (ARP & NS)	
	Large send offload and Giant send offload	
	Receiving Side Scaling	
	Jumbo Frame 9K	

Power consumption	Cable Disconnection: 25mW
-	100Mbps Full Run: 450mW
	1000bp Full Run: 1000mW
	WoL Enable(S3/S4/S5): 50mW
	WoL Disable(S3/S4/S5): 25mW
Power	ACPI compliant – multiple power modes
Management	Situation-sensitive features reduce power consumption
	Advanced link down power saving for reducing link down power consumption
Management Interface	Auto MDI/MDIX Crossover cable detection
IT Manageability	Wake-on-LAN from standby and hibernation (Magic Packet and Microsoft Wake-Up Frame);
	Wake-on-LAN from off (Magic Packet only) PXE 2.1 Remote Boot
	Statistics Gathering (SNMP MIB II, Ethernet-like MIB, Ethernet MIB (802.3x, clause 30))
	Comprehensive diagnostic and configuration software suite
	Virtual Cable Doctor for Ethernet cable status
Security & Manageability	Intel <sup>®</sup> vPro <sup>™</sup> support with appropriate Intel <sup>®</sup> chipset components

Intel® I210-T1 PCIe x1 Gigabi	it Network Interface Card		
Connector	RJ-45		
System Interface	PCI(Intel <sup>®</sup> proprietary) + SMBus		
Data rates supported	10 Mbit/s operation (10BASE-T; IEEE 802.3i; IEEE 802.3 clauses 13-14)		
	100 Mbit/s operation (100BASE-TX; IEEE 802.3u; IEEE 802.3 clauses 21-30)		
	1000 Mbit/s operation (1000BASE-T; IEEE 802.3ab; IEEE 8023 clauses 40)		
	Auto-Negotiation (Automatic Speed Selection)		
	Full Duplex Operation at all Speeds, Half Duplex operation at 10 and 100 Mbit/s		
IEEE Compliance	IEEE 802.1p QoS (Quality of Service) Support		
	IEEE 802.1q VLAN support		
	IEEE 802.3x Flow Control (IEEE 802.3 clauses 31-32; configurable)		
	IEEE 802.3az EEE (Energy Efficient Ethernet)		
Performance	TCP/IP/UDP Checksum Offload (configurable)		
	Protocol Offload (ARP & NS)		
	Large send offload and Giant send offload		
	Receiving Side Scaling		
	Jumbo Frame 9K		
Power consumption	Cable Disconnection: 25mW		
	100Mbps Full Run: 450mW		
	1000bp Full Run: 1000mW		
	WoL Enable(S3/S4/S5): 50mW		
	WoL Disable(S3/S4/S5): 25mW		
Power	ACPI compliant – multiple power modes		
Management	Situation-sensitive features reduce power consumption		
	Advanced link down power saving for reducing link down power consumption		
Management Interface	Auto MDI/MDIX Crossover cable detection		
IT Manageability	Wake-on-LAN from standby and hibernation (Magic Packet and Microsoft Wake-Up Frame);		
	Wake-on-LAN from off (Magic Packet only)		
	PXE 2.1 Remote Boot		
	Statistics Gathering (SNMP MIB II, Ethernet-like MIB, Ethernet MIB (802.3x, clause 30))		
	Comprehensive diagnostic and configuration software suite		
	Virtual Cable Doctor for Ethernet cable status		
Security & Manageability	Intel <sup>®</sup> vPro <sup>™</sup> support with appropriate Intel <sup>®</sup> chipset components		

Intel® 9560 802.11ac 2x2 with	Bluetooth® M.2 Combo Card vPro™
Wireless LAN Standards	IEEE 802.11a
	IEEE 802.11b
	IEEE 802.11g
	IEEE 802.11n
	IEEE 802.11ac
Interoperability	Wi-Fi certified
Frequency Band	802.11b/g/n
	• 2.402 – 2.482 GHz
	802.11a/n
	• 4.9 – 4.95 GHz (Japan)
	• 5.15 – 5.25 GHz
	• 5.25 – 5.35 GHz
	• 5.47 – 5.725 GHz
	• 5.825 – 5.850 GHz
Data Rates	• 802.11b: 1, 2, 5.5, 11 Mbps
	• 802.11g: 6, 9, 12, 18, 24, 36, 48, 54 Mbps
	• 802.11a: 6, 9, 12, 18, 24, 36, 48, 54 Mbps
	• 802.11n: MCS 0 ~ MCS 15, (20MHz, and 40MHz)
	• 802.11ac: MCS0 ~ MCS9, (1SS, and 2SS) (20MHz, 40MHz, ,80MHz & 160MHz)
Modulation	Direct Sequence Spread Spectrum
	BPSK, QPSK, CCK, 16-QAM, 64-QAM, 256-QAM
Security	• IEEE and WiFi compliant 64 / 128 bit WEP encryption for a/b/g mode only
2	AES-CCMP: 128 bit in hardware
	802.1x authentication
	• WPA, WPA2: 802.1x. WPA-PSK, WPA2-PSK, TKIP, and AES.
	WPA2 certification
	• IEEE 802.11i
	<ul> <li>Cisco Certified Extensions, all versions through CCX4 and CCX Lite</li> </ul>
	• WAPI
Network Architecture	Ad-hoc (Peer to Peer)
Models	Infrastructure (Access Point Required)
Roaming	IEEE 802.11 compliant roaming between access points
Output Power <sup>2</sup>	• 802.11b : +18.5dBm minimum
	• 802.11g: +17.5dBm minimum
	• 802.11a : +18.5dBm minimum
	• 802.11n HT20(2.4GHz) : +15.5dBm minimum
	• 802.11n HT40(2.4GHz) : +14.5dBm minimum
	• 802.11n HT20(5GHz) : +15.5dBm minimum
	• 802.11n HT40(5GHz) : +14.5dBm minimum • 802.11ac VHT80(5GHz) : +11.5dBm minimum
	• 802.11ac VHT160(5GHz) : +11.5dBm minimum
Power Consumption	• Transmit mode 2.0 W
רטאכו נטווטמווףנוטוו	Receive mode 1.6 W
	• Idle mode (PSP) 180 mW (WLAN Associated)
	Idle mode 50 mW (WLAN unassociated)
	Connected Standby 10mW
	Radio disabled 8 mW
Power Management	ACPI and PCI Express compliant power management
- 2	802.11 compliant power saving mode



Dessiver Constitutes	002 11h 1Mhaa		
Receiver Sensitivity <sup>3</sup>		-93.5dBm maximum	
		: -84dBm maximum : -86dBm maximum	
		is : -72dBm maximum	
		-67dBm maximum	
		-64dBm maximum	
		·84dBm maximum	
	802.11ac, MCS9 : -		
Antenna type		tenna with spatial diversity, mounted in the display enclosure	
		al band 2.4/5 GHz antennas are provided to the card to support WLAN	
		ions and Bluetooth communications	
Form Factor	PCI-Express M.2 M		
Dimensions	Type 2230: 2.3 x 2		
Weight	Type 2230: 2.8g		
Operating Voltage	3.3v +/- 9%		
Temperature	Operating	14° to 158° F (–10° to 70° C)	
• • • •	Non-operating	-40° to 176° F (-40° to 80° C)	
Humidity	Operating	10% to 90% (non-condensing)	
-	Non-operating	5% to 95% (non-condensing)	
Altitude	Operating	0 to 10,000 ft (3,048 m)	
	Non-operating	0 to 50,000 ft (15,240 m)	
LED Activity	LED Amber – Radio	o OFF; LED White – Radio ON	
HP Integrated Module with Blueto	oth <sup>®</sup> 4.0/4.1/4.2/5.0 V	Nireless Technology	
Bluetooth <sup>®</sup> Specification	4.0/4.1/4.2/5.0 Cor	npliant	
Frequency Band	2402 to 2480 MHz		
Number of Available Channels	Legacy: 0~79 (1 MHz/CH)		
	BLE: 0~39 (2 MHz/C		
Data Rates and Throughput	Legacy: 3 Mbps data rate; throughput up to 2.17 Mbps		
	BLE: 1 Mbps data ra	te; throughput up to 0.2 Mbps	
	Legacy: Synchronous Connection Oriented links up to 3, 64 kbps, voice channels		
		bus Connection Less links 2178.1 kbps/177.1 kbps asymmetric (3-DH5) or	
	864 kbps symmetri		
Transmit Power	The Bluetooth® co	mponent shall operate as a Class II Bluetooth® device with a maximum	
		4 dBm for BR and EDR.	
Power Consumption	Peak (Tx) 330 mW		
· · · · · · · · · · · · · · · · · · ·	Peak (Rx) 230 mW		
	Selective Suspend	17 mW	
Bluetooth <sup>®</sup> Software Supported	Microsoft Windows	Bluetooth® Software	
Link Topology			
Power Management	Microsoft Windows ACPI, and USB Bus Support		
Certifications		5C, Section 15.247 & 15.249	
	ETS 300 328, ETS 3		
	Low Voltage Direct		
	UL, CSA, and CE Mar		
Bluetooth Profiles Supported	BT4.1-ESR 5/6/7 Co		
	LE Link Layer Ping	•	
	LE Dual Mode		
	LE Link Layer		
		Directed Advertising	
	LE L2CAP Connectio	on Oriented Channels	
	Train Nudging & Int		
	BT4.2 ESR08 Comp		
	LE Secure Connection	on- Basic/Full	



	LE Privacy 1.2 –Link Layer Privacy LE Privacy 1.2 –Extended Scanner Filter Policies
	LE Data Packet Length Extension
	FAX Profile (FAX)
	Basic Imaging Profile (BIP)2
	Headset Profile (HSP)
	Hands Free Profile (HFP)
	Advanced Audio Distribution Profile (A2DP)
Security & Manageability	Intel® vPro™ support with appropriate Intel® chipset components

Intel® 9560 802.11ac 2x2 with Bluetooth® M.2 Combo Card non-vPro™		
Wireless LAN Standards	IEEE 802.11a	
	IEEE 802.11b	
	IEEE 802.11g	
	IEEE 802.11n	
	IEEE 802.11ac	
Interoperability	Wi-Fi certified	
Frequency Band	802.11b/g/n	
	• 2.402 – 2.482 GHz	
	802.11a/n	
	• 4.9 – 4.95 GHz (Japan)	
	• 5.15 – 5.25 GHz	
	• 5.25 – 5.35 GHz	
	• 5.47 – 5.725 GHz	
	• 5.825 – 5.850 GHz	
Data Rates	• 802.11b: 1, 2, 5.5, 11 Mbps	
	• 802.11g: 6, 9, 12, 18, 24, 36, 48, 54 Mbps	
	• 802.11a: 6, 9, 12, 18, 24, 36, 48, 54 Mbps	
	• 802.11n: MCS 0 ~ MCS 15, (20MHz, and 40MHz)	
	• 802.11ac: MCS0 ~ MCS9, (1SS, and 2SS) (20MHz, 40MHz, , 80MHz & 160MHz)	
Modulation	Direct Sequence Spread Spectrum	
	BPSK, QPSK, CCK, 16-QAM, 64-QAM, 256-QAM	
Security	<ul> <li>IEEE and WiFi compliant 64 / 128 bit WEP encryption for a/b/g mode only</li> </ul>	
	AES-CCMP: 128 bit in hardware	
	802.1x authentication	
	• WPA, WPA2: 802.1x. WPA-PSK, WPA2-PSK, TKIP, and AES.	
	WPA2 certification	
	• IEEE 802.11i	
	Cisco Certified Extensions, all versions through CCX4 and CCX Lite	
	• WAPI	
Network Architecture	Ad-hoc (Peer to Peer)	
Models	Infrastructure (Access Point Required)	
Roaming	IEEE 802.11 compliant roaming between access points	
Output Power <sup>2</sup>	• 802.11b : +18.5dBm minimum	
	• 802.11g : +17.5dBm minimum	
	• 802.11a : +18.5dBm minimum	
	• 802.11n HT20(2.4GHz) : +15.5dBm minimum	
	• 802.11n HT40(2.4GHz) : +14.5dBm minimum	
	• 802.11n HT20(5GHz) : +15.5dBm minimum	
	• 802.11n HT40(5GHz) : +14.5dBm minimum	
	• 802.11ac VHT80(5GHz) : +11.5dBm minimum	
	• 802.11ac VHT160(5GHz) : +11.5dBm minimum	
Power Consumption	• Transmit mode2.0 W	



[	Receive mode	1.6.W		
		180 mW (WLAN Associated)		
	• Idle mode 50 mW (WLAN unassociated)			
	Connected Standby 10mW			
	Radio disabled 8 mW			
Power Management	ACPI and PCI Express compliant power management			
· · · · · · · · · · · · · · · · · · ·		power saving mode		
Receiver Sensitivity <sup>3</sup>		-93.5dBm maximum		
		: -84dBm maximum		
		: -86dBm maximum		
		802.11a/g, 54Mbps : -72dBm maximum		
		-67dBm maximum		
		802.11n, MCS15 : -64dBm maximum		
	-	802.11ac, MCS0 : -84dBm maximum		
	802.11ac, MCS9 : -	-59dBm maximum		
Antenna type	High efficiency antenna with spatial diversity, mounted in the display enclosure Two			
	embedded dual ba	and 2.4/5 GHz antennas are provided to the card to support WLAN MIMO		
	communications a	nd Bluetooth communications		
Form Factor	PCI-Express M.2 M	PCI-Express M.2 MiniCard		
Dimensions	Type 2230: 2.3 x 22.0 x 30.0 mm			
Weight	Type 2230: 2.8g			
Operating Voltage	3.3v +/- 9%			
Temperature	Operating	14° to 158° F (–10° to 70° C)		
-	Non-operating	–40° to 176° F (–40° to 80° C)		
Humidity	Operating	10% to 90% (non-condensing)		
-	Non-operating	5% to 95% (non-condensing)		
Altitude	Operating	0 to 10,000 ft (3,048 m)		
	Non-operating	0 to 50,000 ft (15,240 m)		
LED Activity	LED Amber – Radio	o OFF; LED White – Radio ON		

HP Integrated Module with Bluetoo	oth® 4.0/4.1/4.2/5.0 Wireless Technology
Bluetooth <sup>®</sup> Specification	4.0/4.1/4.2/5.0 Compliant
Frequency Band	2402 to 2480 MHz
Number of Available Channels	Legacy: 0~79 (1 MHz/CH) BLE: 0~39 (2 MHz/CH)
Data Rates and Throughput	Legacy: 3 Mbps data rate; throughput up to 2.17 Mbps
	BLE: 1 Mbps data rate; throughput up to 0.2 Mbps
	Legacy: Synchronous Connection Oriented links up to 3, 64 kbps, voice channels Legacy: Asynchronous Connection Less links 2178.1 kbps/177.1 kbps asymmetric (3-DH5) or 864 kbps symmetric (3-EV5)
Transmit Power	The Bluetooth® component shall operate as a Class II Bluetooth® device with a maximum transmit power of +4 dBm for BR and EDR.
Power Consumption	Peak (Tx) 330 mW Peak (Rx) 230 mW Selective Suspend 17 mW
Bluetooth® Software Supported Link Topology	Microsoft Windows Bluetooth® Software
Power Management	Microsoft Windows ACPI, and USB Bus Support
Certifications	FCC (47 CFR) Part 15C, Section 15.247 & 15.249
	ETS 300 328, ETS 300 826
	Low Voltage Directive IEC950
	UL, CSA, and CE Mark
Bluetooth Profiles Supported	BT4.1-ESR 5/6/7 Compliance



(III)

LE Link Layer Ping
LE Dual Mode
LE Link Layer
LE Low Duty Cycle Directed Advertising
LE L2CAP Connection Oriented Channels
Train Nudging & Interlaced Scan
BT4.2 ESR08 Compliance
LE Secure Connection- Basic/Full
LE Privacy 1.2 –Link Layer Privacy
LE Privacy 1.2 – Extended Scanner Filter Policies
LE Data Packet Length Extension
FAX Profile (FAX)
Basic Imaging Profile (BIP)2
Headset Profile (HSP)
Hands Free Profile (HFP)
Advanced Audio Distribution Profile (A2DP)

Intel® 7265 802.11ac 2x2 with Bluetooth® M.2 Combo Card		
Wireless LAN Standards	IEEE 802.11a	
	IEEE 802.11b	
	IEEE 802.11g	
	IEEE 802.11n	
	IEEE 802.11ac	
Interoperability	Wi-Fi certified	
Frequency Band	802.11b/g/n	
	• 2.402 – 2.482 GHz	
	802.11a/n	
	• 4.9 – 4.95 GHz (Japan)	
	• 5.15 – 5.25 GHz	
	• 5.25 – 5.35 GHz	
	• 5.47 – 5.725 GHz	
	• 5.825 – 5.850 GHz	
Data Rates	• 802.11b: 1, 2, 5.5, 11 Mbps	
	• 802.11g: 6, 9, 12, 18, 24, 36, 48, 54 Mbps	
	• 802.11a: 6, 9, 12, 18, 24, 36, 48, 54 Mbps	
	<ul> <li>802.11n: MCS 0 ~ MCS 15, (20MHz, and 40MHz)</li> </ul>	
	• 802.11ac: MCS0 ~ MCS9, (1SS, and 2SS) (20MHz, 40MHz, ,80MHz & 160MHz)	
Modulation	Direct Sequence Spread Spectrum	
	BPSK, QPSK, CCK, 16-QAM, 64-QAM, 256-QAM	
Security <sup>1</sup>	<ul> <li>IEEE and WiFi compliant 64 / 128 bit WEP encryption for a/b/g mode only</li> </ul>	
	AES-CCMP: 128 bit in hardware	
	802.1x authentication	
	<ul> <li>WPA, WPA2: 802.1x. WPA-PSK, WPA2-PSK, TKIP, and AES.</li> </ul>	
	WPA2 certification	
	• IEEE 802.11i	
	<ul> <li>Cisco Certified Extensions, all versions through CCX4 and CCX Lite</li> </ul>	
	• WAPI	
Network Architecture	Ad-hoc (Peer to Peer)	
Models	Infrastructure (Access Point Required)	
Roaming	IEEE 802.11 compliant roaming between access points	
Output Power <sup>2</sup>	• 802.11b: +18.5dBm minimum	
	• 802.11g: +17.5dBm minimum	
	• 802.11a: +18.5dBm minimum	
	• 802.11n HT20(2.4GHz): +15.5dBm minimum	
	• 802.11n HT40(2.4GHz): +14.5dBm minimum	



• 80         • 80         • 80         • 80         • 80         • 80         • 80         • 80         • 80         • 80         • 80         • 80         • 80         • 80         • 80         • 80         • 1dl         • 00         • 802         802         802         802         802         802         802         802         802         802         802         802	02.11n HT40(5GH 02.11ac VHT80(5 02.11ac VHT160( ransmit mode2.0 eceive mode 1.6 lle mode (PSP) 18 lle mode (PSP) 18 lle mode 50 mW ( onnected Standby adio disabled 8 m Pl and PCI Express 2.11 compliant pc 2.11b, 11Mbps: -8 2.11a, MCS07: -6 2.11a/g, 6Mbps: - 2.11a, MCS07: -64 2.11ac, MCS0: -84 2.11ac, MCS9: -59 h efficiency anter o embedded dual	5 W 50 mW (WLAN Associated) WLAN unassociated) y 10mW W s compliant power management ower saving mode 3.5dBm maximum 84dBm maximum •86dBm maximum •72dBm maximum 7dBm maximum 4dBm maximum 4dBm maximum adBm maximum	
• 80         Power Consumption       • Trainest         • Re       • Idl         • Idl       • Idl         • Idl       • Idl         • Ra       • Co         • Ra       • Ra         Power Management       ACP         802       802         Receiver Sensitivity <sup>3</sup> 802         802       802         803       802         804       802         805       802         802       802         803       802 <th>02.11ac VHT80(5 02.11ac VHT80(5 ransmit mode2.0 eceive mode 1.6 lle mode (PSP) 18 lle mode 50 mW ( onnected Standby adio disabled 8 m Pl and PCI Express 2.11b, 1Mbps: -9 2.11b, 1Mbps: -9 2.11b, 1Mbps: -9 2.11a/g, 6Mbps: - 2.11a/g, 54Mbps: 2.11a, MCS07: -6 2.11ac, MCS0: -84 2.11ac, MCS0: -84 2.11ac, MCS9: -59 h efficiency anter o embedded dual 40 communicatio</th> <th>GHz): +11.5dBm minimum 5GHz: +11.5dBm minimum W 5 W 60 mW (WLAN Associated) WLAN unassociated) y 10mW W 5 compliant power management ower saving mode 3.5dBm maximum 34dBm maximum 86dBm maximum -72dBm maximum 7dBm maximum 4dBm maximum 4dBm</th>	02.11ac VHT80(5 02.11ac VHT80(5 ransmit mode2.0 eceive mode 1.6 lle mode (PSP) 18 lle mode 50 mW ( onnected Standby adio disabled 8 m Pl and PCI Express 2.11b, 1Mbps: -9 2.11b, 1Mbps: -9 2.11b, 1Mbps: -9 2.11a/g, 6Mbps: - 2.11a/g, 54Mbps: 2.11a, MCS07: -6 2.11ac, MCS0: -84 2.11ac, MCS0: -84 2.11ac, MCS9: -59 h efficiency anter o embedded dual 40 communicatio	GHz): +11.5dBm minimum 5GHz: +11.5dBm minimum W 5 W 60 mW (WLAN Associated) WLAN unassociated) y 10mW W 5 compliant power management ower saving mode 3.5dBm maximum 34dBm maximum 86dBm maximum -72dBm maximum 7dBm maximum 4dBm	
<ul> <li>800</li> <li>Power Consumption</li> <li>Trans</li> <li>Ree</li> <li>Idl</li> <li>Idl</li> <li>Idl</li> <li>Idl</li> <li>Constant</li> <li>Receiver Management</li> <li>ACP</li> <li>802</li> <li>Receiver Sensitivity<sup>3</sup></li> <li>802</li> <li>803</li> <li>804</li> <li>804</li> <li>804</li> <li>804</li> <li>804</li> <li>805</li> <li>805&lt;</li></ul>	02.11ac VHT160( ransmit mode2.0 eceive mode 1.6 lle mode (PSP) 18 lle mode 50 mW ( onnected Standby adio disabled 8 m Pl and PCI Express 2.11b, 1Mbps: -9 2.11b, 1Mbps: -9 2.11b, 11Mbps: -9 2.11a/g, 6Mbps: 2.11a/g, 54Mbps: 2.11a, MCS07: -67 2.11ac, MCS07: -67 2.11ac, MCS07: -59 2.11ac, MCS07: -59 1.11ac, MCS07: -59 h efficiency anter o embedded dual 40 communicatio	5GHz: +11.5dBm minimum         W         5W         60 mW (WLAN Associated)         WLAN unassociated)         y 10mW         W         s compliant power management         ower saving mode         3.5dBm maximum         84dBm maximum         86dBm maximum         *86dBm maximum         *86dBm maximum         *4dBm maximum         *4dBm maximum         *2dBm maximum         *3dBm maximum         *4dBm maximum         *4dBm maximum         *4dBm maximum         *4dBm maximum         *4dBm maximum         *5dBm maximum	
Power Consumption       • Trail         • Re       • Idl         • Idl       • Idl         • Idl       • Idl         • Ra       • Ra         Power Management       ACP         802       802         Receiver Sensitivity <sup>3</sup> 802         802       802         803       802         804       802         805       802         805       802         805       802         805	ransmit mode2.0 eceive mode 1.6 lle mode (PSP) 18 lle mode 50 mW ( onnected Standby adio disabled 8 m Pl and PCI Express 2.11b, 1Mbps: -93 2.11b, 1Mbps: -93 2.11b, 1Mbps: -93 2.11a/g, 6Mbps: - 2.11a/g, 6Mbps: - 2.11a/g, 54Mbps: 2.11a, MCS07: -63 2.11ac, MCS0: -84 2.11ac, MCS0: -84 2.11ac, MCS9: -59 h efficiency anter o embedded dual 40 communicatio	W 5 W 80 mW (WLAN Associated) WLAN unassociated) y 10mW W s compliant power management ower saving mode 3.5dBm maximum 34dBm maximum 86dBm maximum -72dBm maximum 7dBm maximum 4dBm maximum 4dBm maximum adBm maximum 9dBm maximum 9dBm maximum 9dBm maximum	
<ul> <li>Receiver Sensitivity<sup>3</sup></li> <li>Receiver Sensitivity<sup>3</sup></li> <li>Rover Management</li> <li>ACP</li> <li>802</li> <li>803</li> <li>804</li> <li>804</li> <li>804</li> <li>804</li> <li>805</li> <li>804</li> <li>805</li> <li>805</li></ul>	eceive mode 1.6 lle mode (PSP) 18 lle mode 50 mW ( padio disabled 8 m Pl and PCI Express 2.11b, 1Mbps: -93 2.11b, 1Mbps: -93 2.11b, 11Mbps: -8 2.11a/g, 6Mbps: - 2.11a/g, 54Mbps: 2.11a, MCS07: -63 2.11ac, MCS0: -84 2.11ac, MCS0: -84 2.11ac, MCS9: -59 h efficiency anter o embedded dual 40 communicatio	5 W 50 mW (WLAN Associated) WLAN unassociated) y 10mW W s compliant power management ower saving mode 3.5dBm maximum 84dBm maximum •86dBm maximum •72dBm maximum 7dBm maximum 4dBm maximum adBm maximum	
<ul> <li>Idl</li> <li>Idl</li> <li>Idl</li> <li>Co</li> <li>Ra</li> <li>Power Management</li> <li>ACP</li> <li>802</li> <li< th=""><th>lle mode (PSP) 18 lle mode 50 mW ( onnected Standby <u>adio disabled 8 m</u> Pl and PCI Express 2.11b, 11Mbps: -93 2.11b, 11Mbps: -93 2.11a/g, 6Mbps: - 2.11a/g, 54Mbps: 2.11a/g, 54Mbps: 2.11n, MCS07: -63 2.11n, MCS07: -64 2.11ac, MCS0: -84 2.11ac, MCS0: -84 2.11ac, MCS9: -59 h efficiency anter o embedded dual 40 communicatio</th><th>80 mW (WLAN Associated) WLAN unassociated) y 10mW W S compliant power management ower saving mode 3.5dBm maximum 84dBm maximum •86dBm maximum •72dBm maximum 7dBm maximum 4dBm maximum adBm maximum adBm maximum •</th></li<></ul>	lle mode (PSP) 18 lle mode 50 mW ( onnected Standby <u>adio disabled 8 m</u> Pl and PCI Express 2.11b, 11Mbps: -93 2.11b, 11Mbps: -93 2.11a/g, 6Mbps: - 2.11a/g, 54Mbps: 2.11a/g, 54Mbps: 2.11n, MCS07: -63 2.11n, MCS07: -64 2.11ac, MCS0: -84 2.11ac, MCS0: -84 2.11ac, MCS9: -59 h efficiency anter o embedded dual 40 communicatio	80 mW (WLAN Associated) WLAN unassociated) y 10mW W S compliant power management ower saving mode 3.5dBm maximum 84dBm maximum •86dBm maximum •72dBm maximum 7dBm maximum 4dBm maximum adBm maximum adBm maximum •	
<ul> <li>Idl</li> <li>Co</li> <li>Ra</li> <li>Power Management</li> <li>ACP</li> <li>802</li> <li>Receiver Sensitivity<sup>3</sup></li> <li>802</li> <li>803</li> <li>804</li> <li>804</li></ul>	lle mode 50 mW ( onnected Standby adio disabled 8 m Pl and PCI Express 2.11 compliant pc 2.11b, 1Mbps: -93 2.11b, 1Mbps: -93 2.11a/g, 6Mbps: - 2.11a/g, 6Mbps: - 2.11a/g, 54Mbps: 2.11n, MCS07: -63 2.11n, MCS07: -64 2.11ac, MCS0: -84 2.11ac, MCS9: -59 h efficiency anter o embedded dual 40 communicatio	WLAN unassociated) y 10mW W s compliant power management ower saving mode 3.5dBm maximum 34dBm maximum 46Bm maximum 7dBm maximum 4dBm	
	onnected Standby adio disabled 8 m Pl and PCI Express 2.11 compliant pc 2.11b, 1Mbps: -93 2.11b, 1Mbps: -93 2.11a/g, 6Mbps: - 2.11a/g, 54Mbps: 2.11a, g, 54Mbps: 2.11a, MCS07: -63 2.11n, MCS07: -64 2.11ac, MCS05: -59 h efficiency anter o embedded dual 40 communicatio	y 10mW W s compliant power management ower saving mode 3.5dBm maximum 34dBm maximum -86dBm maximum -72dBm maximum 7dBm maximum 4dBm maximum 4dBm maximum adBm maximum 9dBm maximum 9dBm maximum 9dBm del spatial diversity, mounted in the display enclosure 1. band 2.4/5 GHz antennas are provided to the card to support WLAN ons and Bluetooth communications	
• Ra           Power Management         ACP           802           Receiver Sensitivity <sup>3</sup> 802           802         802           803         802           804         802           805         802           805         802           805         803           805         804           805 <t< th=""><th>adio disabled 8 m Pl and PCI Express 2.11 compliant pc 2.11b, 1Mbps: -93 2.11b, 11Mbps: -93 2.11a, 11Mbps: -84 2.11a/g, 6Mbps: - 2.11a/g, 54Mbps: 2.11n, MCS07: -63 2.11ac, MCS0: -84 2.11ac, MCS0: -84 2.11ac, MCS9: -59 h efficiency anter o embedded dual 40 communicatio</th><th>W s compliant power management ower saving mode 3.5dBm maximum 34dBm maximum -86dBm maximum -72dBm maximum 7dBm maximum 4dBm maximum adBm maximum adBm maximum -9dBm maximum -9dBm maximum -9dBm aximum -9dBm maximum -9dBm maximu</th></t<>	adio disabled 8 m Pl and PCI Express 2.11 compliant pc 2.11b, 1Mbps: -93 2.11b, 11Mbps: -93 2.11a, 11Mbps: -84 2.11a/g, 6Mbps: - 2.11a/g, 54Mbps: 2.11n, MCS07: -63 2.11ac, MCS0: -84 2.11ac, MCS0: -84 2.11ac, MCS9: -59 h efficiency anter o embedded dual 40 communicatio	W s compliant power management ower saving mode 3.5dBm maximum 34dBm maximum -86dBm maximum -72dBm maximum 7dBm maximum 4dBm maximum adBm maximum adBm maximum -9dBm maximum -9dBm maximum -9dBm aximum -9dBm maximum -9dBm maximu	
Power ManagementACP 802Receiver Sensitivity3802 802802802 802802802 802802802 802802802 802Antenna typeHigh Two	PI and PCI Express 2.11 compliant pc 2.11b, 1Mbps: -93 2.11b, 11Mbps: -8 2.11a/g, 6Mbps: - 2.11a/g, 54Mbps: 2.11n, MCS07: -63 2.11n, MCS07: -64 2.11ac, MCS0: -84 2.11ac, MCS9: -59 h efficiency anter o embedded dual 40 communicatio	s compliant power management ower saving mode 3.5dBm maximum 34dBm maximum 86dBm maximum -72dBm maximum 7dBm maximum 4dBm maximum 9dBm maximum 9dBm maximum 9dBm maximum 9dBm del source 1. band 2.4/5 GHz antennas are provided to the card to support WLAN ons and Bluetooth communications	
802           Receiver Sensitivity <sup>3</sup> 802           802         802           803         802           804         802           805         802           805         802           805         803           804         804           805         805           805         805           805	2.11 compliant pc 2.11b, 1Mbps: -93 2.11b, 11Mbps: -8 2.11a/g, 6Mbps: - 2.11a/g, 54Mbps: 2.11a, MCS07: -6 2.11n, MCS07: -6 2.11ac, MCS0: -84 2.11ac, MCS9: -59 h efficiency anter o embedded dual 40 communicatio	bwer saving mode 3.5dBm maximum 84dBm maximum 86dBm maximum 72dBm maximum 7dBm maximum 4dBm maximum 4dBm maximum 9dBm maximum 9dBm maximum 9dBm daximum 9dBm maximum 9dBm ma	
Receiver Sensitivity <sup>3</sup> 802           802         802           802         802           802         802           802         802           802         802           802         802           802         802           802         802           802         802           802         802           802         802           802         802           802         802           802         802           802         802           803         802           804         802           805         802           805         802           805         802           805         802           805         802           805         802           805         802           805         805           805         805           805         805           805         805           805         805           805         805           805         805           805         805	2.11b, 1Mbps: -93 2.11b, 11Mbps: -8 2.11a/g, 6Mbps: - 2.11a/g, 54Mbps: 2.11n, MCS07: -63 2.11n, MCS15: -64 2.11ac, MCS0: -84 2.11ac, MCS9: -59 h efficiency anter o embedded dual 40 communicatio	3.5dBm maximum 34dBm maximum •86dBm maximum •72dBm maximum 7dBm maximum 4dBm maximum 4dBm maximum adBm maximum adBm maximum anna with spatial diversity, mounted in the display enclosure band 2.4/5 GHz antennas are provided to the card to support WLAN ans and Bluetooth communications	
802 802 802 802 802 802 802 802 802 802	2.11b, 11Mbps: -{ 2.11a/g, 6Mbps: - 2.11a/g, 54Mbps: 2.11n, MCS07: -6 2.11n, MCS15: -64 2.11ac, MCS15: -64 2.11ac, MCS9: -59 h efficiency anter o embedded dual 40 communicatio	34dBm maximum -86dBm maximum -72dBm maximum 7dBm maximum 4dBm maximum 4dBm maximum 9dBm maximum 9nna with spatial diversity, mounted in the display enclosure I band 2.4/5 GHz antennas are provided to the card to support WLAN ons and Bluetooth communications	
802 802 802 802 802 802 802 802 802 802	2.11a/g, 6Mbps: - 2.11a/g, 54Mbps: 2.11n, MCS07: -6 2.11n, MCS15: -64 2.11ac, MCS0: -84 2.11ac, MCS9: -59 h efficiency anter o embedded dual 40 communicatio	86dBm maximum -72dBm maximum 7dBm maximum 4dBm maximum 4dBm maximum 9dBm maximum 9nna with spatial diversity, mounted in the display enclosure I band 2.4/5 GHz antennas are provided to the card to support WLAN ins and Bluetooth communications	
802 802 802 802 802 802 802 Antenna type High	2.11a/g, 54Mbps: 2.11n, MCS07: -6 2.11n, MCS15: -6 2.11ac, MCS0: -84 2.11ac, MCS9: -59 h efficiency anter o embedded dual 40 communicatio	-72dBm maximum 7dBm maximum 4dBm maximum 4dBm maximum 9dBm maximum nna with spatial diversity, mounted in the display enclosure 1 band 2.4/5 GHz antennas are provided to the card to support WLAN ns and Bluetooth communications	
802 802 802 802 802 802 Antenna type High	2.11n, MCS07: -6 2.11n, MCS15: -6 2.11ac, MCS0: -8 2.11ac, MCS9: -59 h efficiency anter o embedded dual 40 communicatio	7dBm maximum 4dBm maximum 4dBm maximum 9dBm maximum nna with spatial diversity, mounted in the display enclosure band 2.4/5 GHz antennas are provided to the card to support WLAN ns and Bluetooth communications	
802 802 802 802 Antenna type High	2.11n, MCS15: -64 2.11ac, MCS0: -84 2.11ac, MCS9: -55 h efficiency anter o embedded dual 40 communicatio	4dBm maximum 4dBm maximum 9dBm maximum nna with spatial diversity, mounted in the display enclosure band 2.4/5 GHz antennas are provided to the card to support WLAN ons and Bluetooth communications	
802 802 Antenna type High	2.11ac, MCSO: -84 2.11ac, MCS9: -59 h efficiency anter o embedded dual 40 communicatio	AdBm maximum AdBm maximum nna with spatial diversity, mounted in the display enclosure band 2.4/5 GHz antennas are provided to the card to support WLAN ons and Bluetooth communications	
Antenna type High	2.11ac, MCS9: -59 h efficiency anter o embedded dual 40 communicatio	adBm maximum nna with spatial diversity, mounted in the display enclosure band 2.4/5 GHz antennas are provided to the card to support WLAN ons and Bluetooth communications	
Antenna type High Two	h efficiency anter o embedded dual 10 communicatio	nna with spatial diversity, mounted in the display enclosure band 2.4/5 GHz antennas are provided to the card to support WLAN ns and Bluetooth communications	
Two	o embedded dual 10 communicatio	band 2.4/5 GHz antennas are provided to the card to support WLAN ons and Bluetooth communications	
	10 communicatio	ns and Bluetooth communications	
	10 communicatio	ns and Bluetooth communications	
	-EXPLESS MI.2 MIII		
	Type 2230: 2.3 x 22.0 x 30.0 mm		
	be 2230: 2.3 x 22.	.0 x 50.0 mm	
	v +/- 9%		
		14° to 158° F (–10° to 70° C)	
		–40° to 176° F (–40° to 80° C)	
		10% to 90% (non-condensing)	
	-	5% to 95% (non-condensing)	
		0 to 10,000 ft (3,048 m)	
		0 to 50,000 ft (15,240 m)	
		DFF; LED White – Radio ON	
HP Integrated Module with Bluetooth 4.0/			
	4.1/4.2 Complian		
	2 to 2480 MHz		
5	acy: 0~79 (1 MHz/ : 0~39 (2 MHz/CH		
Data Rates and Throughput Lega	Legacy: 3 Mbps data rate; throughput up to 2.17 Mbps		
		e; throughput up to 0.2 Mbps	
		is Connection Less links 2178.1 kbps/177.1 kbps asymmetric (3-DH5) or	
	kbps symmetric		
		onent shall operate as a Class II Bluetooth device with a maximum	
		4 dBm for BR and EDR.	
		ak (Rx) 230 mW Selective Suspend 17 mW	
	2.0 compliant		
Bluetooth® Software Supported Micro Link Topology	osoft Windows B	luetooth® Software	
	osoft Windows A	CPI, and USB Bus Support	
		C, Section 15.247 & 15.249	
-		0 826 Low Voltage Directive IEC950 UL, CSA, and CE Mark	

Bluetooth Profiles Supported	BT4.1-ESR 5/6/7 Compliance LE Link Layer Ping LE Dual Mode LE Link Layer LE Low Duty Cycle
	Directed Advertising LE L2CAP Connection Oriented Channels Train Nudging & Interlaced
	Scan BT4.2 ESR08 Compliance LE Secure Connection- Basic/Full LE Privacy 1.2 –Link Layer
	Privacy LE Privacy 1.2 – Extended Scanner Filter Policies LE Data Packet Length Extension FAX
	Profile (FAX) Basic Imaging Profile (BIP)2 Headset Profile (HSP) Hands Free Profile
	(HFP) Advanced Audio Distribution Profile (A2DP)

Intel <sup>®</sup> 3168 802.11ac 1x1 with	Bluetooth® M.2 Combo Card
Wireless LAN Standards	IEEE 802.11a
	IEEE 802.11b
	IEEE 802.11g
	IEEE 802.11n
	IEEE 802.11ac
Interoperability	Wi-Fi certified
Frequency Band	802.11b/g/n
	• 2.402 – 2.482 GHz
	802.11a/n
	• 4.9 – 4.95 GHz (Japan)
	• 5.15 – 5.25 GHz
	• 5.25 – 5.35 GHz
	• 5.47 – 5.725 GHz
	• 5.825 – 5.850 GHz
Data Rates	• 802.11b: 1, 2, 5.5, 11 Mbps
	• 802.11g: 6, 9, 12, 18, 24, 36, 48, 54 Mbps
	• 802.11a: 6, 9, 12, 18, 24, 36, 48, 54 Mbps
	• 802.11n: MCS 0 ~ MCS 15, (20MHz, and 40MHz)
	• 802.11ac: MCS0 ~ MCS9, (1SS, and 2SS) (20MHz, 40MHz & 80MHz)
Modulation	Direct Seguence Spread Spectrum
Inducation	BPSK, QPSK, CCK, 16-QAM, 64-QAM, 256-QAM
Security <sup>1</sup>	• IEEE and WiFi compliant 64 / 128 bit WEP encryption for a/b/g mode only
	• AES-CCMP: 128 bit in hardware
	802.1x authentication
	• WPA, WPA2: 802.1x. WPA-PSK, WPA2-PSK, TKIP, and AES.
	• WPA2 certification
	• IEEE 802.11i
	Cisco Certified Extensions, all versions through CCX4 and CCX Lite
	• WAPI
Network Architecture	Ad-hoc (Peer to Peer)
Models	Infrastructure (Access Point Required)
Roaming	IEEE 802.11 compliant roaming between access points
Output Power <sup>2</sup>	• 802.11b: +18.5dBm minimum
•	• 802.11g: +17.5dBm minimum
	• 802.11a: +18.5dBm minimum
	• 802.11n HT20(2.4GHz): +15.5dBm minimum
	• 802.11n HT40(2.4GHz): +14.5dBm minimum
	• 802.11n HT20(5GHz): +15.5dBm minimum
	• 802.11n HT40(5GHz): +14.5dBm minimum
	• 802.11ac VHT80(5GHz): +11.5dBm minimum
Power Consumption	• Transmit mode2.0 W
•	• Receive mode 1.6 W
	Idle mode (PSP) 180 mW (WLAN Associated)
	• Idle mode 50 mW (WLAN unassociated)
	Connected Standby 10mW
	Radio disabled 8 mW



Power Management	ACPI and PCI Expre	ess compliant power management	
-		power saving mode	
Receiver Sensitivity <sup>3</sup>	802.11b, 1Mbps: -93.5dBm maximum		
-	802.11b, 11Mbps: -84dBm maximum		
		: -86dBm maximum	
	802.11a/g, 54Mbps: -72dBm maximum		
	802.11n, MCS07: -		
	802.11n, MCS15: -64dBm maximum		
	802.11ac, MCS0: -		
	802.11ac, MCS9: -59dBm maximum		
Antenna type	High efficiency antenna with spatial diversity, mounted in the display enclosure Two		
	embedded dual band 2.4/5 GHz antennas are provided to the card to support WLAN MIMO		
Paula Paula	communications and Bluetooth communications		
Form Factor		PCI-Express M.2 MiniCard	
Dimensions	Type 2230: 2.3 x 22.0 x 30.0 mm		
Weight	Type 2230: 2.8g		
Operating Voltage	3.3v +/- 9%		
Temperature	Operating	14° to 158° F (–10° to 70° C)	
	Non-operating	-40° to 176° F (-40° to 80° C)	
Humidity	Operating	10% to 90% (non-condensing)	
A1.1. 1	Non-operating	5% to 95% (non-condensing)	
Altitude	Operating	0 to 10,000 ft (3,048 m)	
	Non-operating	0 to 50,000 ft (15,240 m)	
LED Activity		0 OFF; LED White – Radio ON	
HP Integrated Module with Bluetoo			
Bluetooth <sup>®</sup> Specification	4.0/4.1/4.2 Complia	4.0/4.1/4.2 Compliant	
Frequency Band	2402 to 2480 MHz		
Number of Available Channels	Legacy: 0~79 (1 MHz/CH) BLE: 0~39 (2 MHz/CH)		
Data Rates and Throughput	Legacy: 3 Mbps data rate; throughput up to 2.17 Mbps		
	BLE: 1 Mbps data rate; throughput up to 0.2 Mbps		
	Legacy: Asynchronous Connection Less links 2178.1 kbps/177.1 kbps asymmetric (3-DH5) or		
	864 kbps symmetric (3-EV5)		
Transmit Power	The Bluetooth component shall operate as a Class II Bluetooth device with a maximum		
	transmit power of + 4 dBm for BR and EDR.		
Power Consumption	Peak (Tx) 330 mW Peak (Rx) 230 mW Selective Suspend 17 mW		
Electrical Interface	USB 2.0 compliant		
		Pluotooth@ Coftware	
Bluetooth® Software Supported Link Topology		Bluetooth® Software	
Power Management	Microsoft Windows ACPI, and USB Bus Support		
Certifications	FCC (47 CFR) Part 15C, Section 15.247 & 15.249		
	ETS 300 328, ETS 3	00 826 Low Voltage Directive IEC950 UL, CSA, and CE Mark	
Bluetooth Profiles Supported	BT4.1-ESR 5/6/7 Compliance		
	LE Link Layer Ping		
	LE Dual Mode		
	LE Link Layer		
		Directed Advertising	
		on Oriented Channels	
	Train Nudging & Int		
	BT4.2 ESR08 Comp		
	LE Secure Connection		
	LE Privacy 1.2 –Link		
	LE Privacy 1.2 – Exte	ended Scanner Filter Policies	

LE Data Packet Length Extension FAX Profile (FAX) Basic Imaging Profile (BIP)2 Headset Profile (HSP) Hands Free Profile (HFP)
Advanced Audio Distribution Profile (A2DP)

Realtek RTL8822BE 802.11ac 2x2 with Bluetooth® M.2 Combo Card			
Wireless LAN Standards	IEEE 802.11a		
	IEEE 802.11b		
	IEEE 802.11g		
	IEEE 802.11n		
	IEEE 802.11ac		
Interoperability	Wi-Fi certified		
Frequency Band	802.11b/g/n		
	• 2.402 – 2.482 GHz		
	802.11a/n		
	• 4.9 – 4.95 GHz (Japan)		
	• 5.15 – 5.25 GHz		
	• 5.25 – 5.35 GHz		
	• 5.47 – 5.725 GHz		
	• 5.825 – 5.850 GHz		
Data Rates	• 802.11b: 1, 2, 5.5, 11 Mbps		
	• 802.11g: 6, 9, 12, 18, 24, 36, 48, 54 Mbps		
	• 802.11a: 6, 9, 12, 18, 24, 36, 48, 54 Mbps		
	• 802.11n: MCS 0 ~ MCS 15, (20MHz, and 40MHz)		
	• 802.11ac: MCS0 ~ MCS9, (1SS, and 2SS) (20MHz, 40MHz & 80MHz)		
Modulation	Direct Sequence Spread Spectrum		
	BPSK, QPSK, CCK, 16-QAM, 64-QAM, 256-QAM		
Security <sup>1</sup>	• IEEE and WiFi compliant 64 / 128 bit WEP encryption for a/b/g mode only		
	AES-CCMP: 128 bit in hardware		
	• 802.1x authentication		
	• WPA, WPA2: 802.1x. WPA-PSK, WPA2-PSK, TKIP, and AES.		
	WPA2 certification		
	• IEEE 802.11i		
	<ul> <li>Cisco Certified Extensions, all versions through CCX4 and CCX Lite</li> </ul>		
	• WAPI		
Network Architecture	Ad-hoc (Peer to Peer)		
Models	Infrastructure (Access Point Required)		
Roaming	IEEE 802.11 compliant roaming between access points		
Output Power <sup>2</sup>	• 802.11b: +18.5dBm minimum		
	• 802.11g: +17.5dBm minimum		
	• 802.11a: +18.5dBm minimum		
	• 802.11n HT20(2.4GHz): +15.5dBm minimum		
	• 802.11n HT40(2.4GHz): +14.5dBm minimum		
	• 802.11n HT20(5GHz): +15.5dBm minimum		
	• 802.11n HT40(5GHz): +14.5dBm minimum		
	• 802.11ac VHT80(5GHz): +11.5dBm minimum		
	• 802.11ac VHT160(5GHz): +11.5dBm minimum		
Power Consumption	• Transmit mode2.0 W		
	Receive mode 1.6 W		
	Idle mode (PSP) 180 mW (WLAN Associated)		
	• Idle mode 50 mW (WLAN unassociated)		
	Connected Standby 10mW		
	Radio disabled 8 mW		



Power Management		ass compliant power management	
Power Management	ACPI and PCI Express compliant power management 802.11 compliant power saving mode		
Receiver Sensitivity <sup>3</sup>		93.5dBm maximum	
		-84dBm maximum	
	802.11a/g, 6Mbps: -86dBm maximum 802.11a/g, 54Mbps: -72dBm maximum		
	802.11n, MCS07: -67dBm maximum		
	802.11n, MCS15: -64dBm maximum		
	802.11ac, MCSO: -		
	802.11ac, MCS9: -		
Antenna type		tenna with spatial diversity, mounted in the display enclosure Two	
		nd 2.4/5 GHz antennas are provided to the card to support WLAN MIMO	
Form Factor		nd Bluetooth communications	
Dimensions	PCI-Express M.2 M Type 2230: 2.3 x 2		
Weight	Type 2230: 2.3 x 2	2.0 x 30.0 mm	
Operating Voltage	3.3v +/- 9%		
Temperature	Operating	14° to 158° F (–10° to 70° C)	
i cinperature	Non-operating	-40° to 176° F (-40° to 80° C)	
Humidity	Operating	10% to 90% (non-condensing)	
	Non-operating	5% to 95% (non-condensing)	
Altitude	Operating	0 to 10,000 ft (3,048 m)	
	Non-operating	0 to 50,000 ft (15,240 m)	
LED Activity	LED Amber – Radio	o OFF; LED White – Radio ON	
HP Integrated Module with Blueto	oth 4.0/4.1/4.2 Wirele	ess Technology	
Bluetooth <sup>®</sup> Specification	4.0/4.1/4.2 Compli	ant	
Frequency Band	2402 to 2480 MHz		
Number of Available Channels	Legacy: 0~79 (1 MF	Iz/CH)	
	BLE: 0~39 (2 MHz/CH)		
Data Rates and Throughput	Legacy: 3 Mbps dat	a rate; throughput up to 2.17 Mbps	
	BLE: 1 Mbps data rate; throughput up to 0.2 Mbps		
	Legacy: Synchrono	us Connection Oriented links up to 3, 64 kbps, voice channels	
	Legacy: Asynchron	ous Connection Less links 2178.1 kbps/177.1 kbps asymmetric (3-DH5) or	
	864 kbps symmetric (3-EV5)		
Transmit Power	The Bluetooth component shall operate as a Class II Bluetooth device with a maximum		
	transmit power of + 4 dBm for BR and EDR.		
Power Consumption	Peak (Tx) 330 mW Peak (Rx) 230 mW Selective Suspend 17 mW		
Electrical Interface	USB 2.0 compliant		
Bluetooth <sup>®</sup> Software Supported	Microsoft Windows Bluetooth® Software		
Link Topology			
Power Management	Microsoft Windows ACPI, and USB Bus Support		
Certifications	FCC (47 CFR) Part 15C, Section 15.247 & 15.249		
	ETS 300 328, ETS 300 826		
	Low Voltage Directive IEC950		
	UL, CSA, and CE Mark		
Bluetooth Profiles Supported	BT4.1-ESR 5/6/7 Co	ompliance	
LE Link Layer Ping			
	LE Dual Mode		
	LE Link Layer		
		Directed Advertising	
		on Oriented Channels	
	Train Nudging & Interlaced Scan		
	BT4.2 ESR08 Compliance		



LE Secure Connection- Basic/Full
LE Privacy 1.2 –Link Layer Privacy
LE Privacy 1.2 –Extended Scanner Filter Policies
LE Data Packet Length Extension
FAX Profile (FAX)
Basic Imaging Profile (BIP)2
Headset Profile (HSP)
Hands Free Profile (HFP)
Advanced Audio Distribution Profile (A2DP)

Realtek RTL8821CE 802.11ac 1x1 with Bluetooth® M.2 Combo Card		
Wireless LAN Standards	IEEE 802.11a	
	IEEE 802.11b	
	IEEE 802.11g	
	IEEE 802.11n	
	IEEE 802.11ac	
Interoperability	Wi-Fi certified	
Frequency Band	802.11b/g/n	
	• 2.402 – 2.482 GHz	
	802.11a/n	
	• 4.9 – 4.95 GHz (Japan)	
	• 5.15 – 5.25 GHz	
	• 5.25 – 5.35 GHz	
	• 5.47 – 5.725 GHz	
	• 5.825 – 5.850 GHz	
Data Rates	• 802.11b: 1, 2, 5.5, 11 Mbps	
	• 802.11g: 6, 9, 12, 18, 24, 36, 48, 54 Mbps	
	• 802.11a: 6, 9, 12, 18, 24, 36, 48, 54 Mbps	
	• 802.11n: MCS 0 ~ MCS 15, (20MHz, and 40MHz)	
	• 802.11ac : MCS0 ~ MCS9, (1SS, and 2SS) (20MHz, 40MHz, and 80MHz)	
Modulation	Direct Seguence Spread Spectrum	
	BPSK, QPSK, CCK, 16-QAM, 64-QAM, 256-QAM	
Security	• IEEE and WiFi compliant 64 / 128 bit WEP encryption for a/b/g mode only	
-	• AES-CCMP: 128 bit in hardware	
	<ul> <li>802.1x authentication</li> <li>WPA, WPA2: 802.1x. WPA-PSK, WPA2-PSK, TKIP, and AES.</li> </ul>	
	• WPA2 certification	
	• IEEE 802.11i	
	Cisco Certified Extensions, all versions through CCX4 and CCX Lite	
	• WAPI	
Network Architecture	Ad-hoc (Peer to Peer)	
Models	Infrastructure (Access Point Required)	
Roaming	IEEE 802.11 compliant roaming between access points	
Output Power <sup>2</sup>	• 802.11b: +14dBm minimum	
	• 802.11g: +12dBm minimum	
	• 802.11a: +12dBm minimum	
	• 802.11n HT20(2.4GHz): +12dBm minimum	
	• 802.11n HT40(2.4GHz): +12dBm minimum	
	• 802.11n HT20(5GHz): +10dBm minimum	
	• 802.11n HT40(5GHz): +10dBm minimum	
	• 802.11ac VHT80(5GHz): +10dBm minimum	
Power Consumption	Transmit mode2.0 W	
<b>F</b> ····	Receive mode 1.6 W	
	Idle mode (PSP) 180 mW (WLAN Associated)	
<u></u>		



	Idle mode 50 mW (WLAN unassociated)		
	Connected Standby 10mW     Radio disabled 8 mW		
Power Management	ACPI and PCI Express compliant power management		
Power management	802.11 compliant power saving mode		
Receiver Sensitivity <sup>3</sup>		93.5dBm maximum	
Receiver Sensitivity	802.11b, 11Mbps: -84dBm maximum		
	802.11a/g, 6Mbps: -86dBm maximum		
	802.11a/g, 54Mbps: -72dBm maximum		
	802.11n, MCS07: -		
	802.11n, MCS15: -		
	802.11ac, MCS0: -8	84dBm maximum	
	802.11ac, MCS9: -	59dBm maximum	
Antenna type	High efficiency ant	enna.	
		al band 2.4/5 GHz antenna is provided to the card to support WLAN	
		nd Bluetooth communications	
Form Factor	PCI-Express M.2 M		
Dimensions	Туре 2230: 2.3 х 2	2.0 x 30.0 mm	
Weight	Type 2230: 2.8g		
Operating Voltage	3.3v +/- 9%		
Temperature	Operating	14° to 158° F (–10° to 70° C)	
· · · · ·	Non-operating	-40° to 176° F (-40° to 80° C)	
Humidity	Operating	10% to 90% (non-condensing)	
	Non-operating	5% to 95% (non-condensing)	
Altitude	Operating	0 to 10,000 ft (3,048 m) 0 to 50,000 ft (15,240 m)	
LED Activity	Non-operating	) OFF; LED White – Radio ON	
HP Integrated Module with Bluetoo			
Bluetooth <sup>®</sup> Specification	4.0/4.1/4.2 Complia	ant	
Frequency Band	2402 to 2480 MHz		
Number of Available Channels	Legacy: 0~79 (1 MHz/CH) BLE: 0~39 (2 MHz/CH)		
Data Rates and Throughput	Legacy: 3 Mbps data	a rate; throughput up to 2.17 Mbps	
	BLE: 1 Mbps data ra	te; throughput up to 0.2 Mbps	
	Legacy: Synchronous Connection Oriented links up to 3, 64 kbps, voice channels		
	Legacy: Asynchrono	ous Connection Less links 2178.1 kbps/177.1 kbps asymmetric (3-DH5) or	
	864 kbps symmetri	c (3-EV5)	
Transmit Power	The Bluetooth® component shall operate as a Class II Bluetooth® device with a maximum transmit power of +4 dBm for BR and EDR.		
Power Consumption	Peak (Tx) 330 mW		
	Peak (Rx) 230 mW		
	Selective Suspend 1	I7 mW	
Electrical Interface	USB 2.0 compliant		
Bluetooth® Software Supported	Microsoft Windows Bluetooth® Software		
Link Topology			
Power Management	Microsoft Windows ACPI, and USB Bus Support		
Certifications	ETS 300 328, ETS 3		
	Low Voltage Directive IEC950		
	UL, CSA, and CE Mark		
Bluetooth Profiles Supported	BT4.1-ESR 5/6/7 Co	ompliance	
	LE Link Layer Ping		
1	LE Dual Mode		
	LE Link Layer		



LE Low Duty Cycle Directed Advertising
LE L2CAP Connection Oriented Channels
Train Nudging & Interlaced Scan
BT4.2 ESR08 Compliance
LE Secure Connection- Basic/Full
LE Privacy 1.2 –Link Layer Privacy
LE Privacy 1.2 –Extended Scanner Filter Policies
LE Data Packet Length Extension
FAX Profile (FAX)
Basic Imaging Profile (BIP)2
Headset Profile (HSP)
Hands Free Profile (HFP)
Advanced Audio Distribution Profile (A2DP)

Realtek RTL8723DE 802.11b/g/n 1x1 with Bluetooth® M.2 Combo Card			
Wireless LAN Standards	IEEE 802.11b		
	IEEE 802.11g		
	IEEE 802.11n		
Interoperability	Wi-Fi certified		
Frequency Band	802.11b/g/n		
	• 2.402 – 2.482 GHz		
Data Rates	• 802.11b: 1, 2, 5.5, 11 Mbps		
	• 802.11g: 6, 9, 12, 18, 24, 36, 48, 54 Mbps		
	• 802.11n: MCS 0 ~ MCS 7, (20MHz, and 40MHz)		
Modulation	Direct Sequence Spread Spectrum		
	BPSK, QPSK, CCK, 16-QAM, 64-QAM		
Security <sup>1</sup>	<ul> <li>IEEE and WiFi compliant 64 / 128 bit WEP encryption for a/b/g mode only</li> </ul>		
	AES-CCMP: 128 bit in hardware		
	802.1x authentication		
	WPA, WPA2: 802.1x. WPA-PSK, WPA2-PSK, TKIP, and AES.		
	WPA2 certification		
	• IEEE 802.11i		
	<ul> <li>Cisco Certified Extensions, all versions through CCX4 and CCX Lite</li> </ul>		
	• WAPI		
Network Architecture	Ad-hoc (Peer to Peer)		
Models	Infrastructure (Access Point Required)		
Roaming	IEEE 802.11 compliant roaming between access points		
Output Power <sup>2</sup>	• 802.11b: +14dBm minimum		
	• 802.11g: +12dBm minimum		
	• 802.11n HT20(2.4GHz): +12dBm minimum		
	• 802.11n HT40(2.4GHz): +12dBm minimum		
Power Consumption	• Transmit mode2.0 W		
	• Receive mode 1.6 W		
	Idle mode (PSP) 180 mW (WLAN Associated)		
	Idle mode 50 mW (WLAN unassociated)		
	Connected Standby 10mW		
<b>D</b>	Radio disabled 8 mW		
Power Management	ACPI and PCI Express compliant power management		
Dessiver Constitutes	802.11 compliant power saving mode		
Receiver Sensitivity <sup>3</sup>	802.11b, 1Mbps : -93.5dBm maximum		
	802.11b, 11Mbps : -84dBm maximum		
	802.11g, 6Mbps : -86dBm maximum		
	802.11g, 54Mbps : -72dBm maximum		
Antonno turo	802.11n, MCS07 : -67dBm maximum		
Antenna type	High efficiency antenna.		



	One embedded dual band 2.4/5 GHz antenna is provided to the card to support WLAN communications and Bluetooth communications		
Form Factor	PCI-Express M.2 M	liniCard	
Dimensions	Type 2230: 2.3 x 2	2.0 x 30.0 mm	
Weight	Type 2230: 2.8g		
Operating Voltage	3.3v +/- 9%	3.3v +/- 9%	
Temperature	Operating	14° to 158° F (–10° to 70° C)	
	Non-operating	–40° to 176° F (–40° to 80° C)	
Humidity	Operating 10% to 90% (non-condensing)		
	Non-operating 5% to 95% (non-condensing)		
Altitude	Operating 0 to 10,000 ft (3,048 m)		
	Non-operating 0 to 50,000 ft (15,240 m)		
LED Activity	LED Amber – Radio OFF; LED White – Radio ON		

HP Integrated Module with Bluetoc	oth® 4.0/4.1/4.2 Wireless Technology	
Bluetooth <sup>®</sup> Specification	4.0/4.1/4.2 Compliant	
Frequency Band	2402 to 2480 MHz	
Number of Available Channels	Legacy: 0~79 (1 MHz/CH) BLE: 0~39 (2 MHz/CH)	
Data Rates and Throughput	Legacy: 3 Mbps data rate; throughput up to 2.17 Mbps	
	BLE: 1 Mbps data rate; throughput up to 0.2 Mbps	
	Legacy: Synchronous Connection Oriented links up to 3, 64 kbps, voice channels Legacy: Asynchronous Connection Less links 2178.1 kbps/177.1 kbps asymmetric (3-DH5) or 864 kbps symmetric (3-EV5)	
Transmit Power	The Bluetooth® component shall operate as a Class II Bluetooth® device with a maximum transmit power of +4 dBm for BR and EDR.	
Power Consumption	Peak (Tx) 330 mW Peak (Rx) 230 mW Selective Suspend 17 mW	
Electrical Interface	USB 2.0 compliant	
Bluetooth <sup>®</sup> Software Supported Link Topology	Microsoft Windows Bluetooth® Software	
Power Management	Microsoft Windows ACPI, and USB Bus Support	
Certifications	ETS 300 328, ETS 300 826	
	Low Voltage Directive IEC950	
	UL, CSA, and CE Mark	
Bluetooth Profiles Supported	BT4.1-ESR 5/6/7 Compliance LE Link Layer Ping LE Dual Mode	
	LE Link Layer LE Low Duty Cycle Directed Advertising	
	LE LOW Daty Cycle Directed Ravertising	
	Train Nudging & Interlaced Scan	
	BT4.2 ESR08 Compliance	
	LE Secure Connection- Basic/Full	
	LE Privacy 1.2 –Link Layer Privacy	
	LE Privacy 1.2 –Extended Scanner Filter Policies	
	LE Data Packet Length Extension FAX Profile (FAX)	
	Basic Imaging Profile (BIP)2	
	Headset Profile (HSP)	
	Hands Free Profile (HFP)	



Advanced Audio Distribution Profile (A2DP)



## I/O DEVICES

HP Business Slim Standalone Wired Keyboard			
	Keys	104, 105, 106, 107, 109 layout (depending upon country)	
Physical Characteristics	Dimensions (L x W x H)	171.97 x 68.35 x 8.27 in (436.8± 1.5 x 137.6± 1.0 x 21.0± 1.0 cm)	
	Weight	1.32 lb (0.6± 0.08 kg)	
	Operating voltage	4.4-5.25VDC	
	Power consumption	50-mA maximum (with 5 VDC power supplied and three LEDs ON)	
Electrical	System interface	USB or PS/2	
	ESD	Contact Discharge: 2, 4,6,8KV Air Discharge: 2, 4, 8,10,12.5KV	
	EMI - RFI	Conforms to FCC rules for a Class B computing device	
	Keycaps	Low-profile design	
	Switch actuation	60±12.5g nominal peak force with tactile feedback	
Mashautaal	Switch life	10 million keystrokes (Life tester)	
Mechanical	Switch type	Contamination-resistant switch membrane	
	Key-leveling mechanisms	For all double-wide and greater-length keys	
	Cable length	6 ft (1.8 m)	
	Acoustics	43-dBA maximum sound pressure level	
	Operating temperature	50° to 122° F (10° to 50° C)	
	Non-operating temperature	Minus 30 degress to 60 degress Celsius	
	Operating humidity	10% to 90% (non-condensing at ambient)	
	Non-operating humidity	20% to 80% (non-condensing at ambient)	
Environmental	Operating shock	40 g, six surfaces	
	Non-operating shock	80 g, six surfaces	
	Operating vibration	2-g peak acceleration	
	Non-operating vibration	4-g peak acceleration	
	Drop (out of box)	26 in (66 cm) on carpet, six-drop sequence	
	Drop (in box)	30 in (76.2 cm) on concrete, 16-drop sequence	
Approvals	UL, FCC, CE Mark, TUV GS, VCCI	UL, FCC, CE Mark, TUV GS, VCCI, BSMI, C-Tick, KC	
Ergonomic compliance	ANSI HFS 100, ISO 9241-4, and	I TUVGS	



	Keys	104, 105, 109 layout (depending upon country)
Physical Characteristics	Dimensions (L x W x H)	17.34 x 5.68 x 0.78in (440.6 x 144.5 x 1.98 cm)
	Weight	1.32 lb (598g)
	Operating voltage	5 VDC, +/-5%
	Power consumption	100mA (All LED on)
lectrical	System interface	USB Type A plug connector
	ESD	Contact Discharge: 8 KV Air Discharge: 12.5 KV
	EMI - RFI	Conforms to FCC rules for a Class B computing device
	Кеусарѕ	Low-profile design
	Switch actuation	60±10g nominal peak force with tactile feedback
Mechanical	Switch life	10 million keystrokes (Life tester)
rechanical	Switch type	Contamination-resistant switch membrane
	Key-leveling mechanisms	For all double-wide and greater-length keys
	Cable length	6 ft (1.8 m)
	Acoustics	43-dBA maximum sound pressure level
	Operating temperature	50° to 122° F (10° to 50° C)
	Non-operating temperature	-22° to 140° F (-30° to 60° C)
	Operating humidity	10% to 90% (non-condensing at ambient)
	Non-operating humidity	20% to 80% (non-condensing at ambient)
Environmental	Operating shock	40 g, six surfaces
	Non-operating shock	80 g, six surfaces
	Operating vibration	2-g peak acceleration
	Non-operating vibration	4-g peak acceleration
	Drop (out of box)	26 in (66 cm) on carpet, six-drop sequence
	Drop (in box)	30 in (76.2 cm) on concrete, 16-drop sequence
Approvals	CE Marking, TUV, EAC, FCC, cUL	us/CSAus, ICES, RCM, VCCI, KCC, BSMI, KCC, EAC, ICES, RCN
Ergonomic compliance	ISO 9241-4, TUVGS	

	Keys	104, 105 layout (depending upon country)	
Physical Characteristics	Dimensions (L x W x H)	17.68 x 6.68 x 1.22 in (449.18 x 169.66 x31.2 mm)	
	Weight	1.57 lb (710g)	
	Operating voltage	5V +- 5%	
	Power consumption	50mA	
Electrical	System interface	USB Type A plug connector	
	ESD	Contact Discharge: 8 KV Air Discharge: 15 KV	
	EMI - RFI	Conforms to FCC rules for a Class B computing device	
	Кеусарѕ	Low-profile design	
	Switch actuation	55±10g nominal peak force with tactile feedback	
Mashawiaal	Switch life	20 million keystrokes (Life tester)	
Mechanical	Switch type	Contamination-resistant switch membrane	
	Key-leveling mechanisms	For all double-wide and greater-length keys	
	Cable length	ft (2.2 m)	
	Acoustics	43-dBA maximum sound pressure level	
	Operating temperature	50° to 122° F (10° to 50° C)	
	Non-operating temperature	-4° to 149° F (-20° to 65° C)	
	Operating humidity	10% to 95% (non-condensing at ambient)	
	Non-operating humidity	0% to 95% (non-condensing at ambient)	
Environmental	Operating shock	40 g, six surfaces	
	Non-operating shock	80 g, six surfaces	
	Operating vibration	2-g peak acceleration	
	Non-operating vibration	4-g peak acceleration	
	Drop (out of box)	26 in (66 cm) on carpet, six-drop sequence	
	Drop (in box)	30 in (76.2 cm) on concrete, 16-drop sequence	
Approvals	UL, cUL, FCC, CE, TUV GS, VCCI,	UL, cUL, FCC, CE, TUV GS, VCCI, BSMI, C-Tick, KCC, USB-IF, WHQL, EN/IEC 60601-1, IP66/NEMA4X	
Ergonomic compliance	ANSI HFS 100, ISO 9241-4, and TUVGS		

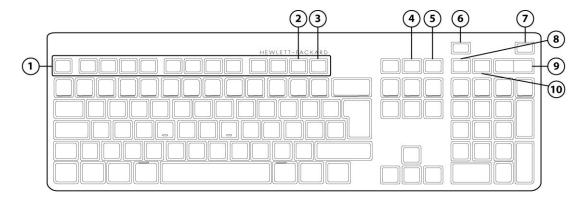
HP Premium Standalon	e Wireless Keyboard		
	Keys	104, 105 layout (depending upon country)	
Physical Characteristics	Dimensions (L x W x H)	17.04 x 5.55 x 0.52 in (433 x 141 x13.2 mm)	
	Weight	1.54 lb (698g)	
	Operating voltage	5 VDC, +/-5%	
	Power consumption	35mA (All LED on)	
Electrical	System interface	USB Type A plug connector	
	ESD	Contact Discharge: 8 KV Air Discharge: 15 KV	
	EMI - RFI	Conforms to FCC rules for a Class B computing device	
	Keycaps	Low-profile design	
	Switch actuation	60±10g nominal peak force with tactile feedback	
Machanical	Switch life	10 million keystrokes (Life tester)	
Mechanical	Switch type	Contamination-resistant switch membrane	
	Key-leveling mechanisms	For all double-wide and greater-length keys	
	Cable length	6 ft (1.8 m)	
	Acoustics	43-dBA maximum sound pressure level	
	Operating temperature	50° to 122° F (10° to 50° C)	
	Non-operating temperature	-22° to 140° F (-30° to 60° C)	
	Operating humidity	10% to 90% (non-condensing at ambient)	
	Non-operating humidity	20% to 80% (non-condensing at ambient)	
Environmental	Operating shock	40 g, six surfaces	
	Non-operating shock	80 g, six surfaces	
	Operating vibration	2-g peak acceleration	
	Non-operating vibration	4-g peak acceleration	
	Drop (out of box)	26 in (66 cm) on carpet, six-drop sequence	
	Drop (in box)	30 in (76.2 cm) on concrete, 16-drop sequence	
Approvals	UL, FCC, CE Mark, TUV GS, VCCI	UL, FCC, CE Mark, TUV GS, VCCI, BSMI, C-Tick, KC	
Ergonomic compliance	TUVGS		

HP USB Premium Wired	Keyboard	
	Keys	104, 105 layout (depending upon country)
Physical Characteristics	Dimensions (L x W x H)	17.04 x 5.55 x 0.52 in (433 x 141 x13.2 mm)
	Weight	1.54 lb (698g)
	Operating voltage	5 VDC, +/-5%
	Power consumption	35mA (All LED on)
Electrical	System interface	USB Type A plug connector
	ESD	Contact Discharge: 8 KV Air Discharge: 15 KV
	EMI - RFI	Conforms to FCC rules for a Class B computing device
	Кеусарѕ	Low-profile design
	Switch actuation	60±10g nominal peak force with tactile feedback
Mechanical	Switch life	10 million keystrokes (Life tester)
Methanitat	Switch type	Contamination-resistant switch membrane
	Key-leveling mechanisms	For all double-wide and greater-length keys
	Cable length	6 ft (1.8 m)
	Acoustics	43-dBA maximum sound pressure level
	Operating temperature	50° to 122° F (10° to 50° C)
	Non-operating temperature	-22° to 140° F (-30° to 60° C)
	Operating humidity	10% to 90% (non-condensing at ambient)
	Non-operating humidity	20% to 80% (non-condensing at ambient)
Environmental	Operating shock	40 g, six surfaces
	Non-operating shock	80 g, six surfaces
	Operating vibration	2-g peak acceleration
	Non-operating vibration	4-g peak acceleration
	Drop (out of box)	26 in (66 cm) on carpet, six-drop sequence
	Drop (in box)	30 in (76.2 cm) on concrete, 16-drop sequence
Approvals	UL, FCC, CE Mark, TUV GS, VCCI	, BSMI, C-Tick, KC
Ergonomic compliance	TUVGS	

HP Collaboration Wirel	ess Keyboard	
	Keys	109,110 layout (depending upon country)
Physical Characteristics	Dimensions (L x W x H)	17.04 x 5.55 x 0.52 in (433 x 141 x13.2 mm)
	Weight	1.54lb (700g)
	Operating voltage	4.2VDC, +/-5%
	Power consumption	70mA (All LED on)
Electrical	System interface	USB Type A plug connector
	ESD	Contact Discharge: 8 KV Air Discharge: 15 KV
	EMI - RFI	Conforms to FCC rules for a Class B computing device
	Кеусарѕ	Low-profile design
	Switch actuation	60±10g nominal peak force with tactile feedback
Mechanical	Switch life	10 million keystrokes (Life tester)
Mechanical	Switch type	Contamination-resistant switch membrane
	Key-leveling mechanisms	For all double-wide and greater-length keys
	Cable length	6 ft (1.8 m)
	Acoustics	43-dBA maximum sound pressure level
	Operating temperature	50° to 122° F (10° to 50° C)
	Non-operating temperature	-22° to 140° F (-30° to 60° C)
	Operating humidity	10% to 85% (non-condensing at ambient)
	Non-operating humidity	20% to 80% (non-condensing at ambient)
Environmental	Operating shock	40 g, six surfaces
	Non-operating shock	80 g, six surfaces
	Operating vibration	2-g peak acceleration
	Non-operating vibration	4-g peak acceleration
	Drop (out of box)	26 in (66 cm) on carpet, six-drop sequence
	Drop (in box)	30 in (76.2 cm) on concrete, 16-drop sequence
Approvals	UL, FCC, CE Mark, VCCI, BSMI, K	CC, EAC, ICES, RCM, EMC
Ergonomic compliance	TUVGS	

HP USB Collaboration V	Vired Keyboard	
	Keys	109,110 layout (depending upon country)
Physical Characteristics	Dimensions (L x W x H)	17.04 x 5.55 x 0.52 in (433 x 141 x13.2 mm)
	Weight	1.48 lb (670g)
	Operating voltage	5 VDC, +/-5%
	Power consumption	70mA (All LED on)
Electrical	System interface	USB Type A plug connector
	ESD	Contact Discharge: 8 KV Air Discharge: 15 KV
	EMI - RFI	Conforms to FCC rules for a Class B computing device
	Keycaps	Low-profile design
	Switch actuation	60±10g nominal peak force with tactile feedback
Mechanical	Switch life	10 million keystrokes (Life tester)
rieciiaiiicat	Switch type	Contamination-resistant switch membrane
	Key-leveling mechanisms	For all double-wide and greater-length keys
	Cable length	6 ft (1.8 m)
	Acoustics	43-dBA maximum sound pressure level
	Operating temperature	50° to 122° F (10° to 50° C)
	Non-operating temperature	-22° to 140° F (-30° to 60° C)
	Operating humidity	10% to 85% (non-condensing at ambient)
	Non-operating humidity	20% to 80% (non-condensing at ambient)
Environmental	Operating shock	40 g, six surfaces
	Non-operating shock	80 g, six surfaces
	Operating vibration	2-g peak acceleration
	Non-operating vibration	4-g peak acceleration
	Drop (out of box)	26 in (66 cm) on carpet, six-drop sequence
	Drop (in box)	30 in (76.2 cm) on concrete, 16-drop sequence
Approvals	UL, FCC, CE Mark, VCCI, BSMI, K	CC, EAC, ICES, RCM, EMC
Ergonomic compliance	TUVGS	

## HP USB Conferencing Wired Keyboard



- 1. Function Keys
- 2. F11 Lync or Skype for Business Contact list<sup>1</sup>
- 3. F12 Lync or Skype for Business Calendar<sup>2</sup>
- 4. Share Screen
- 5. Stop Webcam

- 6. End/Decline a Call
- 7. Answer a Call
- 8. Microphone Mute
- 9. Volume Up/Down
- 10. Audio Mute

1. Microsoft Lync 2013, or Skype for Business, or Microsoft Outlook 2013 Contact list

2. Microsoft Lync 2013, or Skype for Business, or Microsoft Outlook 2013 Calendar

HP USB Wired Keyboard		
	Keys	104, 105, 106, 108, 109 layouts
Physical Characteristics	Dimensions (L x W x H)	18.12 x 6.47 x 1.10 in (460.28 x 164.31 x 27.88 mm)
	Weight	1.98 lb (900g) min
	Operating voltage	5 VDC, +/-5%
	Power consumption	50mA Max (All LED on)
Electrical	System interface	USB Type A plug connector
	ESD	Contact Discharge: 8 KV Air Discharge: 15 KV
	EMI - RFI	Conforms to FCC rules for a Class B computing device
	Кеусарѕ	Low-profile design
	Switch actuation	60±14g nominal peak force with tactile feedback
Mechanical	Switch life	20 million keystrokes (Life tester)
Methanital	Switch type	Contamination-resistant switch membrane
	Key-leveling mechanisms	For all double-wide and greater-length keys
	Cable length	6 ft (1.8 m)
	Acoustics	43-dBA maximum sound pressure level
Environmental	Operating temperature	50° to 122° F (10° to 50° C)
	Non-operating temperature	-22° to 140° F (-30° to 60° C)



Ergonomic compliance	TUVGS	TUVGS	
Approvals	CUL, FCC, CE Mark, TUV GS, V	CUL, FCC, CE Mark, TUV GS, VCCI, BSMI, RCM, KCC, EAC	
	Drop (in box)	30 in (76.2 cm) on concrete, 16-drop sequence	
	Drop (out of box)	26 in (66 cm) on carpet, six-drop sequence	
	Non-operating vibration	4-g peak acceleration	
	Operating vibration	2-g peak acceleration	
	Non-operating shock	80 g, six surfaces	
	Operating shock	40 g, six surfaces	
	Non-operating humidity	20% to 80% (non-condensing at ambient)	
	Operating humidity	10% to 90% (non-condensing at ambient)	

# Standalone Wired Keyboard Value

Standalone Wired Keyboard Value		
	Keys	104, 105 layout (depending upon country)
Physical Characteristics	Dimensions (L x W x H)	18.15 x 6.02 x 1.08 in (461 x 153 x 27.4 mm)
	Weight	1.32 lb (600g) min
	Operating voltage	5 VDC, +/-5%
	Power consumption	50mA Max (All LED on)
Electrical	System interface	USB Type A plug connector
	ESD	Contact Discharge: 8 KV Air Discharge: 15 KV
	EMI - RFI	Conforms to FCC rules for a Class B computing device
	Keycaps	Mid-profile design
	Switch actuation	60±10g nominal peak force with tactile feedback
	Switch life	10 million keystrokes (Life tester)
Mechanical	Switch type	Contamination-resistant switch membrane
	Key-leveling mechanisms	For all double-wide and greater-length keys
	Cable length	6 ft (1.8 m)
	Microsoft PC 99 - 2001	Mid-profile design
	Acoustics	43-dBA maximum sound pressure level
	Operating temperature	50° to 122° F (10° to 50° C)
	Non-operating temperature	-22° to 140° F (-30° to 60° C)
Environmental	Operating humidity	10% to 90% (non-condensing at ambient)
Environmental	Non-operating humidity	20% to 80% (non-condensing at ambient)
	Operating shock	40 g, six surfaces
	Non-operating shock	80 g, six surfaces
	Operating vibration	2-g peak acceleration



	Non-operating vibration	4-g peak acceleration
	Drop (out of box)	26 in (66 cm) on carpet, six-drop sequence
	Drop (in box)	30 in (76.2 cm) on concrete, 16-drop sequence
Approvals	UL, FCC, CE Mark, TUV GS, VCCI, I	BSMI, RCM, KCC, EAC
Ergonomic compliance	TUVGS	

HP USB Keyboard Healthcare Edition		
	Keys	98 (US layout ), 99(EU layout)
Physical Characteristics	Dimensions (L x W x H)	13.6x4.5x1.0 in (345x115x25 mm) (L x W x H)
	Weight	0.7 lbs (307 g)
	Operating voltage	4.75 to 5.25VDC
	Power consumption	100-mA maximum
Electrical	System interface	USB Type A plug connector
	ESD	Contact Discharge: ±4 KV Air Discharge: ±8KV
	EMI - RFI	Conforms to FCC rules for a Class B computing device
	Кеусарѕ	Low-profile design
	Switch actuation	55±10g nominal peak force with tactile feedback
	Switch life	8 million keystrokes (Life tester)
Mechanical	Switch type	Membrane switch
	Key-leveling mechanisms	N/A
	Cable length	1820+30/-20mm 6 ft (1.8 m)
	Acoustics	<40-dBA maximum sound pressure level
	Operating temperature	32° to 122° F (0° to 50° C)
	Non-operating temperature	23° to 131° F (-5° to 55° C)
	Operating humidity	10% to 90% (non-condensing at ambient)
	Non-operating humidity	20% to 90% (non-condensing at ambient)
Environmental	Operating shock	ΝΑ
	Non-operating shock	ΝΑ
	Operating vibration	ΝΑ
	Non-operating vibration	ΝΑ
	Drop (out of box)	30 in (76 cm) on carpet, six-drop sequence
	Drop (in box)	30 in (76 cm) on steel, 10-drop sequence
Approvals	FCC, CE Mark, C-Tick, ICES-003	and IP65.
Ergonomic compliance	N/A	



HP USB Universal Wire	d Mouse	
Dimensions (H x L x W)	4.53 x 2.50 x 1.40 in (115 x 63.46 x 35.48 mmm)	
Weight	0.18lb (80g)	
Environmental	Operating temperature	50° to 122° F (10° to 50° C)
	Non-operating temperature	-22° to 140° F (-30° to 60° C)
	Operating humidity	10% to 90% (non-condensing at ambient)
	Non-operating humidity	20% to 80% (non-condensing at ambient)
	Operating shock	40 g, six surfaces
	Non-operating shock	80 g, six surfaces
	Operating vibration	2-g peak acceleration
	Non-operating vibration	4-g peak acceleration
Electrical	Operating voltage	5 VDC, +/-5%
	Power consumption (typical)	50mA Max
	Resolution	1,000 DPI
	Sensor	Pixart PAN3606DL
	Tracking speed	30 inch/sec (max)
	Tracking acceleration	9G(max), 1G=9.8m/s2
Mechanical	Connector	USB 2.0
	Cable length	6 ft (1.8 m)
	Color	Jack Black
Regulatory approvals	Compliant	UL, FCC, CE Mark, TUV GS, VCCI, BSMI, RCM, KCC, EAC

## HP Optical Mouse

ne optical mouse		
Dimensions (H x L x W)	4.53 x 2.48 x1.46 in (115.2x 63 x37 mm)	
Weight	0.22lb (101.6g)	
Environmental	Operating temperature	41° to 122° F (5° to 50° C)
	Non-operating temperature	(-4° to 140° F )(-20° to 60° C)
	Operating humidity	10% to 85% (non-condensing at ambient)
	Non-operating humidity	5% to 95% (non-condensing at ambient)
	Operating shock	40 g, six surfaces
	Non-operating shock	80 g, six surfaces
	Operating vibration	2-g peak acceleration
	Non-operating vibration	4-g peak acceleration
Electrical	Tracking speed	30 inch/sec (max)
	Tracking acceleration	8G(max), 1G=9.8m/s2
	System interface	USB or PS/2
Mechanical	Switch actuation	60±15g nominal peak force with tactile feedback
	Switch life	3 million keystrokes (Life tester)
	Switch type	Contamination-resistant switch membrane



# Standard Features and Configurable Components (availability may vary by country)

	Key-leveling mechanisms	For all double-wide and greater-length keys
	Cable length	6 ft (1.8 m)
	Color	Jack Black
Regulatory approvals	Compliant	UL, FCC, CE Mark, TUV GS, VCCI, BSMI, C-Tick, KC

### HP USB 1000dpi Laser Mouse

Dimensions (H x L x W)	115 * 62.9 * 37 mm (L * W * H)	
Weight	0.22lb (101.6g)	
Environmental	Operating temperature	50° to 122° F (10° to 50° C)
	Non-operating temperature	-22° to 140° F (-30° to 60° C)
	Operating humidity	10% to 90% (non-condensing at ambient)
	Non-operating humidity	20% to 80% (non-condensing at ambient)
	Operating shock	40 g, six surfaces
	Non-operating shock	80 g, six surfaces
	Operating vibration	2-g peak acceleration
	Non-operating vibration	4-g peak acceleration
Electrical	Operating voltage	5 VDC, +/-5%
	Power consumption (typical)	100mA
	Resolution	1,000 DPI
	Sensor	PixArt vendor Laser USB mouse sensor
	Tracking speed	30 inch/sec (max)
	Tracking acceleration	8G(max), 1G=9.8m/s2
Mechanical	Connector	USB 2.0
	Cable length	6 ft (1.8 m)
	Color	Jack Black
Regulatory approvals	Compliant	UL, FCC, CE Mark, TUV GS, VCCI, BSMI, RCM, KCC, EAC

HP USB Premium Wire	d Mouse	
Dimensions (H x L x W)	4.21 x 2.64 x 1.52 in (107 x 67 x 38.7 mmm)	
Weight	0.19lb (90g)	
Environmental	Operating temperature	50° to 122°F (10° to 50° C)
	Non-operating temperature	-22° to 140°F (-30° to 60° C)
	Operating humidity	10% to 90% (non-condensing at ambient)
	Non-operating humidity	20% to 80% (non-condensing at ambient)
	Operating shock	50 g, 6 surfaces
	Non-operating shock	80 g, 6 surfaces
	Operating vibration	2 g peak acceleration
	Non-operating vibration	4 g peak acceleration
Electrical	Operating voltage	5 VDC, +/-5%
	Power consumption (typical)	12mA
	Resolution	800, 1200, 1600 DPI
	Sensor	Pixart PAN3606DL
	Tracking speed	30 inch/sec (max)
	Tracking acceleration	8G(max), 1G=9.8m/s2
Mechanical	Connector	USB 2.0
	Cable length	6 ft (1.8 m)
	Color	Jack Black
Regulatory approvals	Compliant	UL, FCC, CE Mark, TUV GS, VCCI, BSMI, C-Tick, KC

### HP USB Fingerprint Reader Wired Mouse

Dimensions (H x L x W)	107 x 67 x 38.7 mm (L x W x H)	107 x 67 x 38.7 mm (L x W x H)	
Weight	85g	85g	
Environmental	Operating temperature	50° to 122° F (10° to 50° C)	
	Non-operating temperature	-22° to 140° F (-30° to 60° C)	
	Operating humidity	10% to 90% (non-condensing at ambient)	
	Non-operating humidity	20% to 80% (non-condensing at ambient)	
	Operating shock	40 g, six surfaces	
	Non-operating shock	80 g, six surfaces	
	Operating vibration	2-g peak acceleration	
	Non-operating vibration	4-g peak acceleration	
Electrical	Operating voltage	5 VDC, +/-5%	
	Power consumption (typical)	130mA	
	Resolution	1,200 DPI	
	Sensor	PixArt vendor Laser USB mouse sensor	



## Standard Features and Configurable Components (availability may vary by country)

	Tracking speed	30 inch/sec (max)
	Tracking acceleration	8G(max), 1G=9.8m/s2
Mechanical	Connector	USB 2.0
	Cable length	6 ft (1.8 m)
	Color	Jack Black
Regulatory approvals	Compliant	UL, FCC, CE Mark, TUV GS, VCCI, BSMI, RCM, KCC, EAC

#### AUDIO/MULTIMEDIA

## HP ProDesk 400 G4 Desktop Mini Business PC Bang & Olufsen Audio

Туре	Integrated
HD Stereo Codec	Conexant CX20632
	Front: 1 - Headset connector supports a CTIA style headset and is retaskable as a Line-in, Line- out, Microphone-in or Headphone-out port 1 - Headphone port
Audio I/O Ports	All ports are 3.5mm and support stereo
Internal Speaker Amplifier	2W class D mono amplifier for the internal speaker only. External speakers must be powered
Multi-streaming Capable	Playback multi-streaming can be enabled in the audio control panel to allow independent audio streams to be sent to/from the front and rear jacks or integrated speaker.
Sampling	Independent sampling rates for DAC's and ADC's; supports resolutions from 16 to 24-bit; 44.1 kHz to 192 kHz for DAC and 44.1 kHz to 96 kHz for ADC
Wavetable Syntheses	Yes - Uses OS soft wavetable
Analog Audio	Yes
# of Channels on Line-Out	Stereo (Left & Right channels)
Internal Speaker	Yes

#### HP ProDesk 400 G5 Small Form Factor Business PC

Туре	Integrated
HD Stereo Codec	Conexant CX20632
	Front: 1 - Headset connector supports a CTIA style headset and is retaskable as a Line-in, Line- out, Microphone-in or Headphone-out port 1 - Headphone port Rear: Line-out
	Line-in
Audio I/O Ports	All ports are 3.5mm and support stereo
Internal Speaker Amplifier	2W class D mono amplifier for the internal speaker only. External speakers must be powered
Multi-streaming Capable	Playback multi-streaming can be enabled in the audio control panel to allow independent audio streams to be sent to/from the front and rear jacks or integrated speaker.
Sampling	Independent sampling rates for DAC's and ADC's; supports resolutions from 16 to 24-bit; 44.1 kHz to 192 kHz for DAC and 44.1 kHz to 96 kHz for ADC
Wavetable Syntheses	Yes - Uses OS soft wavetable
Analog Audio	Yes
# of Channels on Line-Out	Stereo (Left & Right channels)
Internal Speaker	Yes



## HP ProDesk 400 G5 Microtower Business PC

Туре	Integrated
HD Stereo Codec	Conexant CX20632
	Front: 1 - Headset connector supports a CTIA style headset and is retaskable as a Line-in, Line- out, Microphone-in or Headphone-out port Rear: Line-out
Audio I/O Ports	Line-in which is retaskable as a Microphone InputAll ports are 3.5mm and support stereo
Internal Speaker Amplifier	2W class D mono amplifier for the internal speaker only. External speakers must be powered
Multi-streaming Capable	Playback multi-streaming can be enabled in the audio control panel to allow independent audio streams to be sent to/from the front and rear jacks or integrated speaker.
Sampling	Independent sampling rates for DAC's and ADC's; supports resolutions from 16 to 24-bit; 44.1 kHz to 192 kHz for DAC and 44.1 kHz to 96 kHz for ADC
Wavetable Syntheses	Yes – Uses OS soft wavetable
Analog Audio	Yes
# of Channels on Line-Out	Stereo (Left & Right channels)
Internal Speaker	Yes

### HP ProOne 400 G4 AIO PC

Туре	Integrated
HD Stereo Codec	Conexant CX3601
Audio I/O Ports	Side 3.5mm headset connector supports an OMTP or CTIA style headset and is re-taskable as a Line-in, Line-out, Microphone-in or Headphone-out port
Internal Speaker Amplifier	2W per channel class D stereo amplifier for the internal speakers only
Multi-streaming Capable	Playback multi-streaming allows independent audio streams to be sent to/from the side jack and integrated speakers.
Sampling	Independent sampling rates for DAC's and ADC's; supports resolutions from 16 to 24-bit; 44.1 kHz to 192 kHz for DAC and 44.1 kHz to 96 kHz for ADC
Wavetable Syntheses	Yes – Uses OS Soft Wavetable
Analog Audio	Yes
# of Channels on Line-Out	Stereo (Left & Right channels)
Internal Speaker	Yes - Stereo

### **INTEGRATED WEBCAM AND MICROPHONE**

Optional integrated 1 MP HD RGB webcam & microphone; maximum resolution of 1280 x 720 Optional integrated 2 MP Full HD RGB webcam & microphone; maximum resolution of 1920 x 1080 Optional integrated 2 MP Full HD RGB webcam with IR sensor & microphone; maximum resolution of 1920 x 1080

#### POWER

#### HP ProDesk 400 G4 Desktop Mini Business PC

#### **Unit Environment and Operating Conditions**

Temperature Range	Operating: 5°C ~35°C Non-Operating: -40°C ~66°C
Relative Humidity	Operating: 5% to 90% relative humidity at max inlet temperature Non-Operating: 5% to 90% relative humidity at max inlet temperature
Maximum Altitude (unpressurized)	Operating: 5000m Non-operating: 50,000 ft (15240 m)

### HP ProDesk 400 G5 Small Form Factor Business PC

#### **Unit Environment and Operating Conditions**

Temperature Range	Operating: 5°C ~35°C Non-Operating: -40°C ~66°C
Relative Humidity	Operating: 5% to 90% relative humidity at max inlet temperature Non-Operating: 5% to 90% relative humidity at max inlet temperature
Maximum Altitude (unpressurized)	Operating: 5000m Non-operating: 50,000 ft (15240 m)

# HP ProDesk 400 G5 Microtower Business PC

## Unit Environment and Operating Conditions

Temperature Range	Operating: 5°C ~35°C
	Non-Operating: -40°C ~66°C
Relative Humidity	Operating: 5% to 90% relative humidity at max inlet temperature Non-Operating: 5% to 90% relative humidity at max inlet temperature



## Standard Features and Configurable Components (availability may vary by country)

Maximum Altitude	Operating: 5000m
(unpressurized)	Non-operating: 50,000 ft (15240 m)

### HP ProOne 400 G4 AIO PC

## **Unit Environment and Operating Conditions**

Temperature Range	Operating: 5°C ~35°C Non-Operating: -40°C ~66°C
Relative Humidity	Operating: 5% to 90% relative humidity at max inlet temperature Non-Operating: 5% to 90% relative humidity at max inlet temperature
Maximum Altitude (unpressurized)	Operating: 5000m Non-operating: 50,000 ft (15240 m)

	DM	<u>SFF</u>	<u>MT</u>	<u>Ai0</u>
External Power Supplies	65W EPS, 89% average efficiency at 115V & 230Vac	N/A	N/A	90W EPS, active PFC, 88% efficiency in 115Vac / 89% efficiency in 230Vac 120W EPS, active PFC, 88% efficiency in 115Vac / 89% efficiency in 230Vac 150W EPS, active PFC, 88% efficiency in 115Vac / 89% efficiency in 230Vac
80 PLUS Gold		180W active PFC / 80 PLUS Gold 87/90/87% efficient at 20/50/100% load (115V)	180W active PFC / 80 PLUS Gold 87/90/87% efficient at 20/50/100% load (115V) 310W active PFC / 80 PLUS Gold 87/90/87% efficient at 20/50/100% load (115V)	N/A
80 PLUS Platinum		180W active PFC / 80 PLUS Platinum 90/92/89% efficient at 20/50/100% load (115V) 91/93/90% efficient at 20/50/100% load (230V)	250W active PFC / 80 PLUS Platinum 90/92/89% efficient at 20/50/100% load (115V) 91/93/90% efficient at 20/50/100% load (230V)	N/A
Operating Voltage Range	90Vac~264Vac	90Vac~264Vac	90Vac~264Vac	90Vac~264Vac
Rated Voltage Range	100Vac~240Vac	100Vac~240Vac	100Vac~240Vac	100Vac~240Vac
Rated Line Frequency	50HZ~60HZ	50HZ~60HZ	50HZ~60HZ	50HZ~60HZ
Operating Line Frequency	47HZ~63HZ	47HZ~63HZ	47HZ~63HZ	47HZ~63HZ
Rated Input Current	65W≦1.6A	250W≦3A	250W≦3A 310W≦4A 180W≦2.3A	90W≦1.2A 120W≦2.2A 150W≦2.2A

Rated Input Current	65W≦1.6A	250W≦3A	250W≦3A	90W≦1.2A
with Energy Efficient*			310W≦4A	120W≦2.2A
Power Supply			180W≦2.3A	150W≦2.2A
DC Output	+19.5V	+12V	+12V	+19.5V
Current Leakage (NFPA	Less than 500	Less than 500	Less than 500	Less than 500
99: 2102)	microamps of leakage	microamps of leakage	microamps of leakage	microamps of leakage
	current at 264 Vac with	current at 264 Vac with	current at 264 Vac with	current at 264 Vac with
	the ground wire	the ground wire	the ground wire	the ground wire
	disconnected, as	disconnected, as	disconnected, as	disconnected, as
	required for Non-patient		required for Non-patient	required for Non-patient
	Electrical Appliances and			Electrical Appliances and
	Equipment used in a	Equipment used in a		Equipment used in a
	patient care facility or	patient care facility or	patient care facility or	patient care facility or
			that contact patients in	that contact patients in
	normal use. Per section	normal use. Per section	normal use. Per section	normal use. Per section
	10.3.5.1.	10.3.5.1.	10.3.5.1.	10.3.5.1.
	Less than 100	Less than 100	Less than 100	Less than 100
	microamps of leakage	microamps of leakage	microamps of leakage	microamps of leakage
	current at 264 Vac with	current at 264 Vac with	current at 264 Vac with	current at 264 Vac with
	the ground wire intact	the ground wire intact	the ground wire intact	the ground wire intact
	with normal polarity, as	with normal polarity, as	with normal polarity, as	with normal polarity, as
	required for Non-patient	•	required for Non-patient	required for Non-patient
	Electrical Appliances and		Electrical Appliances and	Electrical Appliances and
	Equipment used in a	Equipment used in a	Equipment used in a	Equipment used in a
	patient care facility or	patient care facility or	patient care facility or	patient care facility or
	that contact patients in	that contact patients in	that contact patients in	that contact patients in
	normal use. Per section	normal use. Per section	normal use. Per section	normal use. Per section
	10.3.5.1.	10.3.5.1.	10.3.5.1.	10.3.5.1.
Power Supply Fan	N/A	50mm variable speed	70mm variable speed	N/A
Power cord length	6.0 ft. (1.83 m)	6.0 ft. (1.83 m)	6.0 ft. (1.83 m)	6.0 ft. (1.83 m)
Dimensions	65W: 113.5mm x 55mm	200mm x 85mm x 53mm	165mm x 95mm x 73mm	
	x 30mm			30mm
				120W : 148mm x
				75.5mm x 25.4mm
				150W : 160mm x 80mm
				x 40mm

The harmonic input current requirements must be met under the following operating conditions:

Load Requirements: 50% and 100%

Input Voltage: 230Vac/50Hz.

For active power factor correction the power factor at 50% &100% loads shall be greater than 0.9 over the entire nominal input voltage range (100-127VAC and 200-240VAC).

Condition	Standard Efficiency	82/85/82%	85/88/85%	87/90/87%	90/92/89%	Input Voltage
10% of Rated Load	-	75%	81%	84%	84%	115Vac/60HZ
20% of Rated Load	-	82%	85%	87%	90%	115Vac/60HZ
50% of Rated Load	-	85%	88%	90%	92%	115Vac/60HZ
50% OF Rated Load	PF>0.9	PF>0.9	PF>0.9	PF>0.9	PF>0.95	
100% of Dated Load	70%	82%	85%	87%	89%	115Vac/60HZ
100% of Rated Load	PF>0.9	PF>0.9	PF>0.9	PF>0.9	PF>0.9	230Vac/50HZ



## **WEIGHTS & DIMENSIONS**

	DM	<u>SFF</u>	<u>MT</u>
Chassis (W x D x H)	6.97 x 6.89 x 1.35 in	3.7 x 11.7 x 10.6 in	6.69 x 10.79 x 13.3 in
	177 x 175 x 34.2 mm	95 x 296 x 270 mm	170 x 274 x 338 mm
System Volume	64 cu in	463 cu in	960 cu in
	1.05 L	7.6 L	15.74 L
System Weight <sup>1</sup>	2.74 lbs	10.14 lbs	12.06 lbs
	1.25 kg	4.6 kg	5.47 kg
Max Supported Weight	N/A	77 lbs	77 lbs
(desktop orientation)		35 kg	35 kg
Packaging (W x D x H)	19.57 x 5.04 x 8.78 in	15.71 x 9.06 x 19.65 in	15.35 x 11.73 x 19.65 in
	497 x 128 x 223 mm	399 x 230 x 499 mm	390 x 298 x 499 mm
Shipping Weight	6.52 lbs	15.59 lbs	20.26 lbs
	2.97 kg	7.08 kg	9.2 kg
Shipping Weight (Molded	N/A	16.09 lbs	20.77 lbs
Pulp)		7.30 kg	9.42 kg
Palletization Profile	18-units per layer 5 or 6 layers max depending on details of air freight 90 or 108 units per pallet depending on details of air freight 45.354 x 39.13 x 57.80 in, 1152 x 994 x 1468 mm (include pallet)	60 per pallet 47.24 x 39.37 x 94.49 in, 1200 x 1000 x 2400 mm (including pallet)	6-units per layer 7 layer max 42 per pallet 47.24 x 39.37 x 86.85 in, 1200 x 1000 x 2206 mm (including pallet)
1. Configured with 1 HDD & 1 OD	); DM configured with 1 HDD only		

## **All in One Dimensions**

## Weight

weight	
23.8 Non-Touch Product Weight (Unboxed)	Without Stand: 9.92 ~ 11.68 lbs, 4.50 ~ 5.30 kg Cantilever Stand: 12.24 ~ 14.00 lbs, 5.55 ~ 6.35 kg Height Adjustable Stand: 14.04 ~ 15.81 lbs, 6.37 ~7.17 kg
23.8 Shipping Weight (Boxed)	Without Stand: 17.49 ~ 21.50 lbs, 7.93 ~ 9.75 kg Cantilever Stand: 20.76 ~ 24.77 lbs, 9.42 ~ 11.24 kg Height Adjustable Stand: 22.57 ~ 26.58 lbs, 10.24 ~ 12.06kg
23.8 Shipping Weight (Pallet) · Air Ship Container	- Without Stand: 541.72 ~ 662.09 lbs, 245.72 ~ 300.32 kg Cantilever Stand: 390.76 ~ 462.98 lbs, 177.25 ~ 210.01 kg Height Adjustable Stand: 423.3 ~495.52 lbs, 192.01 ~ 224.77 kg
20.0 Non-Touch Product Weight (Unboxed)	Without Stand: 8.6 ~ 9.81 lbs, 3.9 ~ 4.45 kg Cantilever Stand: 10.91 ~ 12.13 lbs, 4.95 ~ 5.5 kg Height Adjustable Stand: 12.72 ~ 13.93 lbs, 5.77 ~ 6.32 kg
20.0 Shipping Weight (Boxed)	Without Stand: 16.15 ~ 19.63 lbs, 7.33 ~ 8.9 kg Cantilever Stand: 18.83 ~ 22.31 lbs, 8.54 ~ 10.12 kg Height Adjustable Stand: 20.64 ~ 24.12 lbs, 9.36 ~ 10.94 kg
20.0 Shipping Weight (Pallet) - Air Ship Container	• Without Stand: 501.86 ~ 606.22 lbs, 227.64 ~ 274.98 kg Cantilever Stand: 469.3 ~ 552.78 lbs, 212.87 ~ 250.74 kg Height Adjustable Stand: 512.68 ~ 596.17 lbs, 232.55 ~ 270.42 kg
Dimensions (W x D x H)	
	Without Stand: 21.24 x 2.04 x 13.76 in, 539.6 x 51.9 x 349.6 mm
23.8 System Dimensions	Cantilever Stand: 21.24 x 5.9 x 15.47 in, 539.6 x 149.97 x 393 mm Height Adjustable Stand: 21.24 x 8.21 x 15.44 in, 539.6 x 208.47 x 392.29 mm
23.8 Shipping Dimensions (Boxed)	Without Stand: 24.88 x 7.16 x 18.31 in, 632 x 182 x 465 mm Cantilever Stand: 25.67 x 10.55 x 18.31 in, 652 x 268 x 465 mm Height Adjustable Stand: 25.67 x 10.55 x 18.31 in, 652 x 268 x 465 mm
23.8 Shipping Dimensions (Pallet) - Air Ship Container	Without Stand: 47.24 x 39.37 x 28.18 in, 1200 x 1000 x 1539 mm Cantilever Stand: 47.24 x 39.37 x 28.18 in, 1200 x 1000 x 1539 mm Height Adjustable Stand: 47.24 x 39.37 x 28.18 in, 1200 x 1000 x 1539 mm
23.8 Pallet Quantity	Without Stand: 30 Cantilever Stand: 18 Height Adjustable Stand: 18
20.0 System Dimensions	Without Stand: 19.26 x 2.02 x 12.76 in, 489.1 x 51.3 x 324 mm Cantilever Stand: 19.26 x 5.91 x 14.46 in, 489.1 x 150 x 367.4 mm Height Adjustable Stand: 19.26 x 8.21 x 14.44 in, 489.1 x 208.5 x 366.7 mm
20.0 Shipping Dimensions (Boxed)	Without Stand: 24.88 x 7.17 x 18.31 in, 632 x 182 x 465 mm Cantilever Stand: 23.46 x 9.69 x 18.43 in, 596 x 246 x 468 mm Height Adjustable Stand: 23.46 x 9.69 x 18.43 in, 596 x 246 x 468 mm
20.0 Shipping Dimensions (Pallet) - Air Ship Container	Without Stand: 47.24 x 39.37 x 60.59 in, 1200 x 1000 x 1539 mm Cantilever Stand: 47.24 x 39.37 x 60.94 in, 1200 x 1000 x 1548 mm Height Adjustable Stand: 47.24 x 39.37 x 60.94 in, 1200 x 1000 x 1548 mm
20.0 Shipping Dimensions (Pallet) - Air Ship Container	Without Stand: 47.24 x 39.37 x 60.59 in, 1200 x 1000 x 1539 mm Cantilever Stand: 47.24 x 39.37 x 60.94 in, 1200 x 1000 x 1548 mm Height Adjustable Stand: 47.24 x 39.37 x 60.94 in, 1200 x 1000 x 1548 mm
20.0 Pallet Quantity	Without Stand: 30 Cantilever Stand: 24 Height Adjustable Stand: 24
-	

## Technical Specifications – Miscellaneous Features

### **MISCELLANEOUS FEATURES**

#### **Management Features**

- Advanced Configuration and Power Management Interface (ACPI). Allows the system to wake from a low power mode. Controls system power consumption, making it possible to place individual cards and peripherals in a low-power or powered-off state without affecting other elements of the system.
- Intel<sup>®</sup> Wired for Management support; industry wide initiative to make Intel<sup>®</sup> architecture based PCs, servers and mobile computers more inherently manageable out-of-the-box and over the network
- Dual State Power Button; acts as both an on/off button and a suspend-to-sleep button

#### **Serviceability Features**

- Dual colored power LED on front of computer to indicate either normal or fault condition
- Diagnostic LED Explanation Table:
  - Power LED will blink red 2 to 5 times, then blink white 2 or more times, then repeat (with beep tones for each blink initially):
    - 2 red + 2 white User must provide file for BIOS recovery (USB storage typically)
    - 2 red + 3 white User must enter a key sequence to proceed with recovery by policy
    - 2 red + 4 white BIOS recovery is in progress
    - 3 red + 2 white Memory could not be initialized
    - 3 red + 3 white Graphics adaptor could not be found
    - 3 red + 4 white Power supply failure / not connected
    - 3 red + 5 white Processor not installed
    - 3 red + 6 white Current processor does not support an enabled feature
    - 4 red + 2 white Processor has exceeded its temperature threshold / system thermal shutdown
    - 4 red + 3 white System internal temperature has exceeded its threshold
    - 5 red + 2 white System controller firmware is not valid
    - 5 red + 3 white System controller detected BIOS is not executing
    - 5 red + 4 white BIOS could not complete initialization / PCA failure
    - 5 red + 5 white System controller rebooted the system after a health or recovery timer triggered
- HP PC Hardware Diagnostics UEFI:
  - This utility enables hardware level testing outside the operating system on many components. The diagnostics can be invoked by pressing F2 at POST, and is available as a download from HP Support
- System/Emergency ROM
- Flash ROM
- CMOS Battery Holder for easy replacement
- Flash Recovery with Video Configuration Record Software5
- 5 Aux Power LED on System PCA
- Processor ZIF Socket for easy Upgrade
- Over-Temp Warning on Screen (Requires IM Agents)
- Clear Password Jumper
- DIMM Connectors for easy Upgrade
- Clear CMOS Button
- NIC LEDs (integrated) (Green & Amber)
- Dual Color Power and HD LED To Indicate Normal Operations and Fault Conditions
- Color coordinated cables and connectors
- Tool-less Hood Removal
- Front power switch
- System memory can be upgraded without removing the system board or any internal components
- Tool-less Hard Drive, CD & Diskette Removal (For MT, SFF, and DM only)
- Green Pull Tabs, and Quick Release Latches for easy Identification



## **Technical Specifications – Miscellaneous Features**

Additional Features	Description
Tower Orientation	Product can be oriented as either a desktop (horizontal) or a tower (vertical) for MT, SFF, and DM only
Boot Sectors Protection	MBR and GPT sectors of the hard drive are critical to booting the operating system. By saving the MBR or GPT data (depending on the how the OS was installed), the BIOS will be able to monitor for changes and allow the user to override them with the backup copy at boot-up.
Drive Protection System	DPS Access through F10 Setup during Boot
	A diagnostic hard drive self- test. It scans critical physical components and every sector of the hard drive for physical faults and then reports any faults to the user
	Running independently of the operating system, it can be accessed through a Windows-based diagnostics utility or through the computer's setup procedure. It produces an evaluation on whether the hard drive is the source of the problem and needs to be replaced
	The system expands on the Self-Monitoring, Analysis, and Reporting Technology (SMART), a continuously running systems diagnostic that alerts the user to certain types of failures
SMART Technology (Self-Monitoring, Analysis and Reporting Technology)	Allows hard drives to monitor their own health and to raise flags if imminent failures were predicted
SMART I - Drive Failure Prediction	Predicts failures before they occur. Tracks fault prediction and failure indication parameters such as re-allocated sector count, spin retry count, calibration retry count
SMART II - Off-Line Data Collection	By avoiding actual hard drive failures, SMART hard drives act as "insurance" against unplanned user downtime and potential data loss from hard drive failure
SMART III - Off-Line Read Scanning with Defect Reallocation	IOEDC: I/O Error Detection Circuitry
SMART IV - End-to-End CRC for hard drives	Detects errors in Read/Write buffers on HDD cache RAM



# Technical Specifications – After Market Options

### **AFTER MARKET OPTIONS**

Graphics Solutions	DM	<u>SFF</u>	<u>MT</u>	<u>Ai0</u>	<u>Part Number</u>
AMD Radeon RX 550 4GB 2DP Card			X		3TK71AA
AMD Radeon R7 430 2GB 2DP Card		X	X		3MQ82AA
HP DisplayPort™ To HDMI True 4k Adapter	X	X	X	X	2JA63AA
HP DVI Cable Kit	X	X	X	X	DC198A
HP HDMI Standard Cable Kit	X	X	X	X	T6F94AA
HP DisplayPort™ Cable Kit	X	X	X	X	VN567AA
HP DisplayPort™ To VGA Adapter	X	X	X	X	AS615AA
HP DisplayPort™ To DVI-D Adapter	X	X	X	X	FH973AA

Desktop Mini Accessories	<u>DM</u>	<u>SFF</u>	<u>MT</u>	<u>Ai0</u>	<u>Part Number</u>
HP Desktop Mini G3 Port Cover Kit	X				1ZE52AA
HP G4 Mini 2.5-inch SATA Drive Bay Kit	X				3TK91AA
HP Desktop Mini LockBox V2	X				3EJ57AA
HP Desktop Mini 500GB HDD/I/O Expansion Module	X				K9Q82AA
HP Desktop Mini DVD-Writer ODD Expansion Module	X				K9Q83AA
HP Desktop Mini I/O Expansion Module	X				K9Q84AA
HP Desktop Mini Security/Dual VESA Sleeve v2	X				2JA32AA
HP Desktop Mini Vertical Chassis Stand	X				G1K23AA
HP DM VESA Power Supply Holder Kit	(Must be used with Dual VESA Sleeve V2)				1RL87AA

Data Storage Drives	DM	<u>SFF</u>	<u>MT</u>	<u>Ai0</u>	<u>Part Number</u>
HP 256GB SATA TLC Non-SED Solid State Drive	X	X	X	X	P1N68AA
HP PCIe NVME TLC 256GB SSD M.2 Drive	X	X	X	X	1CA51AA
HP PCIe NVME TLC 512GB SSD M.2 Drive	X	X	X	X	X8U75AA
HP PCIe NVME TLC 512GB SSD PCIe Drive		X	X		Z4L70AA
HP 500GB 7200PRM SATA 6.0Gb/s 3.5" Hard Drive		X	X		QK554AA
HP 1TB 7200rpm SATA 6Gb/s 3.5" Hard Drive		X	X		QK555AA
HP SATA SuperMulti JB Drive			X		QS208AA
HP 9.5mm Slim Removable SATA 500GB		X	X		T7G14AA
HP 9.5mm G3 8/6/4 SFF G4 400 SFF/MT DVD Writer		X	X		1CA53AA

## Technical Specifications – After Market Options

Input Devices	DM	<u>SFF</u>	<u>MT</u>	<u>Ai0</u>	<u>Part Number</u>
HP USB Grey SmartCard CCID Keyboard (EMEA Only)		X	X		J7H70AA
HP USB Antimicrobial Business Slim Keyboard and Mouse (China Only)		x	X	x	Z9H50AA
HP USB Business Slim CCID SmartCard Keyboard	Х	X	Х	Х	Z9H48AA
HP USB Business Slim (Grey) Keyboard (EMEA Only)	Х	X	Х	X	Z9H49AA
HP USB Business Slim Keyboard	Х	X	Х	Х	N3R87AA
HP USB Business Slim Keyboard and Mouse and Mousepad		x	X	X	T4E63AA
HP USB Collaboration Keyboard	Х	X	Х		Z9N38AA
HP USB Conferencing Keyboard	X	X	Х	X	K8P74AA
HP USB Keyboard	Х	X	Х	X	QY776AA
HP USB Keyboard and Mouse Healthcare Edition	Х	X	Х	X	1VD81AA
HP USB Premium Keyboard	Х	X	Х	X	Z9N40AA
HP USB PS/2 Washable Keyboard & Mouse	X	X	Х	X	BU207AA
HP Wireless Business Slim Keyboard and Mouse	X	X	Х	X	N3R88AA
HP Wireless Collaboration Keyboard	X	X	Х		Z9N39AA
HP Wireless Premium Keyboard				X	Z9N41AA
HP PS/2 Business Slim Keyboard		X	Х		N3R86AA
HP USB Grey v2 Mouse (EMEA only)	X	X	Х	X	Z9H74AA
HP USB Premium Mouse				X	1JR32AA
HP PS/2 Mouse		X	Х		QY775AA
HP USB 1000dpi Laser Mouse	X	X	Х	Х	QY778AA
HP USB Hardened Mouse	Х	X	Х	Х	P1N77AA
HP USB Mouse	Х	X	Х	X	QY777AA
Intel® Optane Memory	<u>DM</u>	<u>SFF</u>	<u>MT</u>	<u>Ai0</u>	<u>Part Number</u>
Intel® Optane Memory 16GB (Cache)	X	X	Х	X	1WV97AA
			1	1	
System Memory	<u>DM</u>	<u>SFF</u>	<u>MT</u>	<u>Ai0</u>	<u>Part Number</u>
HP 4GB DDR4-2666 DIMM		X	Х		3TK85AA
HP 8GB DDR4-2666 DIMM		X	Х		3TK87AA
HP 16GB DDR4-2666 DIMM		X	X		3TK83AA
HP 4GB DDR4-2666 SODIMM	X			X	3TK86AA
HP 8GB DDR4-2666 SODIMM	Х			X	3TK88AA
HP 16GB DDR4-2666 SODIMM	Х			X	3TK84AA

## Technical Specifications – After Market Options

Multimedia Devices	DM	<u>SFF</u>	MT	<u>Ai0</u>	Part Number
HP Business Headset v2	X	Х	X	X	T4E61AA
HP USB Business Speakers v2	X	Х	X		N3R89AA
Communication Devices	<u>DM</u>	<u>SFF</u>	<u>MT</u>	<u>Ai0</u>	<u>Part Number</u>
Intel <sup>®</sup> Ethernet I210-T1 GbE NIC		Х	X		E0X95AA
Realtek 8822BE 802.11ac PCIe x1 Card		X	X		3TK90AA
	<b>D</b> M	CEE			Dout Number
Security Devices	<u>DM</u>	<u>SFF</u>	<u>MT</u>	<u>Ai0</u>	Part Number
HP Business PC Security Lock v3 Kit		X	X	<u> </u>	3XJ17AA
HP Dual Head Keyed Cable Lock	<u> </u>	X	X		T1A64AA
HP Keyed Cable Lock 10mm	X	X	X	X	T1A62AA
HP Master Keyed Cable Lock 10mm	X	X	X	X	T1A63AA
Stands and Accessories	DM	SFF	МТ	AiO	Part Number
HP B300 PC Mounting Bracket		<u> </u>	<u></u>		2DW53AA
	X X				2DW53AA 2DW52AA
HP B500 PC Mounting Bracket HP Quick Release Kit	X				EM870AA
HP Single Monitor Arm	<u> </u>			X	BT861AA
HP ProOne 600/400 G4 VESA Plate	^			X	4CX33AA
HP ProOne G4 Height Adjustable Stand				X	4CX34AA
	I	J []	L	1	1
I/O Devices	<u>DM</u>	<u>SFF</u>	<u>MT</u>	<u>Ai0</u>	Part Number
HP DisplayPort™ Port Flex IO	X	X	X		3TK72AA
HP HDMI Port Flex IO (400/600/800)	X	X	X		3TK74AA
HP Type-C USB 3.1 Gen2 Port Flex IO	X	X	X		3TK78AA
HP VGA Port Flex IO	X	X	X		3TK80AA
HP Serial Port Flex IO	X	Х	X		3TK76AA
HP Internal Serial Port (400)			X		3TK81AA
HP PCIe x1 Parallel Port Card		Х	X		N1M40AA
HP 800/600/400 G3 Serial/ PS/2 Adapter		X	X		1VD82AA

© Copyright 2020 HP Development Company, L.P. All rights reserved.

The information contained herein is subject to change without notice. The only warranties for HP products are set forth in the express limited warranty statements accompanying such products. Nothing herein should be construed as constituting an additional warranty. HP shall not be liable for technical or editorial errors or omissions contained herein. Microsoft and Windows are registered trademarks or trademarks of Microsoft Corporation in the U.S. and/or other countries. Intel, Celeron, Core, Pentium are registered trademarks or trademarks of Intel Corporation in the U.S. and/or other countries. Bluetooth<sup>®</sup> is a trademark of its proprietor, used by HP, Inc. under license. USB Type-C<sup>™</sup> and USB-C<sup>™</sup> are trademarks of USB Implementers Forum. NVIDIA, GeForce and NVS are trademarks and/or registered trademarks of NVIDIA Corporation in the U.S. and other countries. AMD and Radeon are trademarks of Advanced Micro Devices, Inc. ENERGY STAR is a registered trademark owned by the U.S. Environmental Protection Agency. DisplayPort<sup>™</sup> and the DisplayPort<sup>™</sup> logo are trademarks owned by the Video Electronics Standards Association (VESA<sup>®</sup>) in the United States and other countries.



# Change Log

Date	Version History	Action	Description of Change
June 8, 2018	From v1 to v2	Update	At a glance, Processors, Graphics, Environmental
June 12, 2018	From v2 to v3	Update	Display panel
June 13, 2018	From v3 to v4	Update	Environmental
June 18, 2018	From v4 to v5	Add	Environmental table for ProDesk 400 G5 Microtower Business PC
June 19, 2018	From v5 to v6	Add	Environmental Table for ProOne 440 G4 23" AiO NT
June 27, 2018	From v6 to v7	Update	HP 9.5mm Slim Removable SATA 500GB removed for AiO and Non
			internal bay disclaimer also removed from Bays section,
			disclaimers adjusted.
July 2, 2018	From v7 to v8	Update	HP Workwise removed from SOFTWARE COMPONENTS AND APPLICATIONS WITH WINDOWS
July 4, 2018	From v8 to v9	Update	Environmental tab
July 11, 2018	From v9 to v10	Add	Environmental tab for HP ProOne 400 G4 20.0-in All-in-One Business PC (Non-Touch)
July 18, 2018	From v10 to v11	Update	AiO USB port callouts No.3,4 and 5 updated.
			Footnote No. 29 removed.
			HP Quick Release Kit added to Stands and Accessories.
July 24, 2018	From v11 to v12	Update	UEFI version updated to 2.6
July 30, 2018	From v12 to v13	Update	USB sentence reduced added in the call outs specs and rest of QS Detail fixed to 64-bit in AMD Radeon 530 Graphic Card
August 1, 2018	From v13 to v14	Update	Palletization profile and shipping weight corrected for DM, SFF and MT
August 15, 2018	From v14 to v15	Update	TPM 1.2 mention removed from Security section
August 21, 2018	From v15 to v16	Update	SFF chasis dimensions updated
August 24	From v16 to v17	Update	Environmental Data corrected for AiO 23"
September 26, 2018	From v17 to v18	Update	Update for call out number 6 and in HP ProOne 400 G4 20.0" All-
			in-One Business PC (Non-Touch)
-			Last bullet added to "At a Glance" section
October 17, 2018	From v18 to v19	Update	Maximum temperature range corrected for HP ProDesk 400 G5
			Microtower Business PC and HP ProDesk 400 G5 Small Form Factor Business PC at Power section
November 14, 2018	From v19 to v20	Update	Max. Resolution added to Intel <sup>®</sup> UHD Graphics and AMD Radeon™
November 14, 2018		opuare	530 with 2 GB GDDR5
January 3, 2019	From v20 to v21	Update	Response Time specs added to DISPLAY PANEL SPECIFICATIONS
54114di y 5, 2015		opuate	for both AiO's
February 5, 2019	From v21 to v22	Update	HP PhoneWise, HP ePrinter + Jet advantage, and HP Velocity,
		•	removed / Windows Defender and Sure Click disclaimers updated.
March 6, 2019	From v22 to v23	Update	Type C port USB port (2.0 or 3.0) and PORTS information charging
		-	capability statement for G5 platforms update and PORTS
			information, on USB type C port (15W) added.
March 18	From v23 to v24		"Universal Audio Jack with CTIA headset support" added to Audio
			specs in the User Accessible Ports section for SFF and MT
			Call outs with descriptions updated for SMM and MT
			HP USB Fingerprint Reader Wired Mouse and it's specs added to KEYBOARDS AND POINTING DEVICES section
			AMD R7 430 64bits card (2DP) and AMD R7 430 64bits card
			(DV+VGA) with specs added to GRAPHICS section
April 16, 2019	From v24 to v25	Update	Memory Configuration corrected
May 31, 2019	From v25 to v26	Update	PCI Express x1 and (1) PCI x1 corrected: (-X1)
			AMD <sup>®</sup> Radeon™ RX550X 4GB FH DP+HDMI added for SFF
			NVIDIA <sup>®</sup> GeForce <sup>®</sup> GT730 2GB DP+DVI added for MT and SFF



## Change Log

June 12, 2019	From v26 to v27	Update	EPEAT reference corrections
			2.5" SATA Storage disclaimers added
			Active PFV for external power supply for AiO corrected
July 11, 2019	From v27 to v28	Update	HP Cloud Recovery and it's footnote added to software
July 29, 2019	From v28 to v29	Update	AMD Radeon™ 520 1GB Graphics Card added to Graphics
August 16, 2019	From v29 to v30	Update	Cable lock slot upgraded to Standard
August 16, 2019	From v30 to v31	Update	Bays specs, and references updated
			Disclaimer added to SFF call outs back image
August 27, 2019	From v31 to v32	Update	HP Internal Serial Port (400) removed from SFF in AMO section
September 9, 2019	From v32 to v33	Update	Radeon 530 updated to Radeon 535 @ Graphics
October 2, 2019	From v33 to v34	Update	Integrated hood sensor and it's disclaimer removed from
			security management section
November 5, 2019	From v34 to v35	Update	EPEAT references updated / Power Factor table added to Power
			Supply
February 19, 2020	From v35 to v36	Update	DriveLock note and disclaimer added

