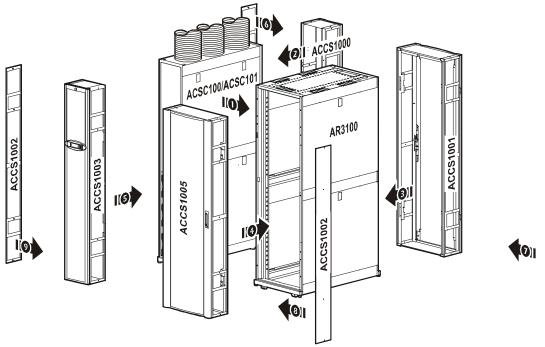


SC Packaged Systems Instruction Sheet

Note: This document is intended for use with SC packaged systems only. If your InRow SC unit is not part of a packaged system, please disregard these instructions.

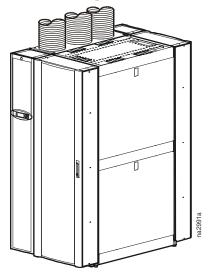
RACSC112 and RACSC112E front view



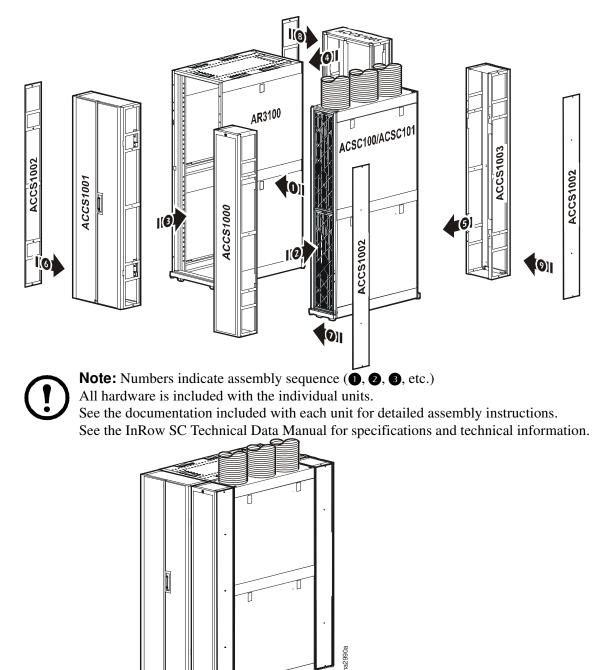


Note: Numbers indicate assembly sequence (**1**, **2**, **3**, etc.) All hardware is included with the individual units.

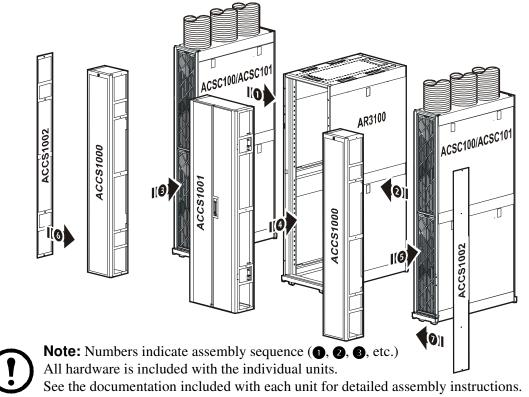
See the documentation included with each unit for detailed assembly instructions. See the InRow SC Technical Data Manual for specifications and technical information.



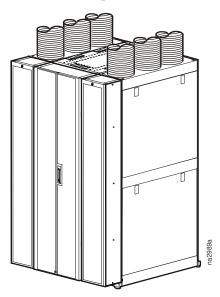
RACSC112 and RACSC112E rear view



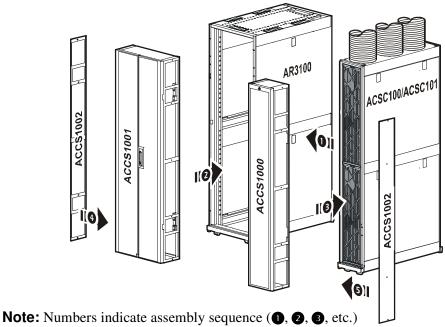
RACSC201 and RACSC201E rear view



See the InRow SC Technical Data Manual for specifications and technical information.

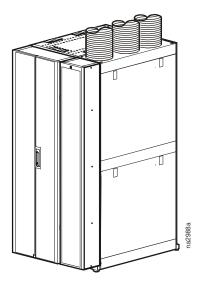


RACSC101 and RACSC101E rear view



All hardware is included with the individual units.

See the documentation included with each unit for detailed assembly instructions. See the InRow SC Technical Data Manual for specifications and technical information.



Customer support and warranty information is available at the APC Web site, www.apc.com.

© 2009 American Power Conversion. All rights reserved. All APC trademarks are property of American Power Conversion. Other trademarks are property of their respective owners.

