


Overview

HPE ProLiant DL380 Gen10 Server QuickSpecs

Adaptable for diverse workloads and environments, the secure 2P 2U HPE ProLiant DL380 Gen10 delivers world-class performance with the right balance of expandability and scalability. Designed for supreme versatility and resiliency while being backed by a comprehensive warranty make it ideal for multiple environments from Containers to Cloud to Big Data. Standardize on the industry's most trusted compute platform.



Front View - SFF chassis with optional Universal Media bay with optical and 2 NVME plus 16 NVMe shown

- 1. Quick removal access panel
- 3. Optional Optical drive. Requires Universal Media bay
- 5. Drive Bay 2. NVMe shown (8 SFF, 6SFF+2NVMe or 4. Optional 2 SFF HDD, requires optional 8 NVMe PCIe SSD optional)
- 7. Power On/Standby button and system power LED button
- 9. NIC status
- 11. iLO Front Service Port
- 13. Serial label pull tag
- 15. Box 2
- 17. Optional front display port (Via Universal Media Bay) 16. Box 1

- 2. Optional Universal Media bay. 2 USB 2.0 and Display port standard (8 SFF bay or 6 SFF+2NVMe or 8NVMe optional)
- Universal Media bay
- 6. 8 SFF Drive Cage Bay
- 8. Health LED
- 10. UID button
- 12. USB 3.0
- 14. Box 3
- 18. Optional USB 2.0 (via Universal Media Bay)


Overview



Front View - 8LFF chassis with Universal media bay and optional 2SFF and optical drive shown

- 1. UID button
- 3. NIC status
- 5. Front display port
- 7. Serial label pull tag
- 9. Optional 2 SFF Drive bay, 2 NVMe shown

- 2. Health LED
- 4. Power On/Standby button and system power LED button
- 6. iLO Front Service Port
- 8. Optional optical drive shown (blank as standard)

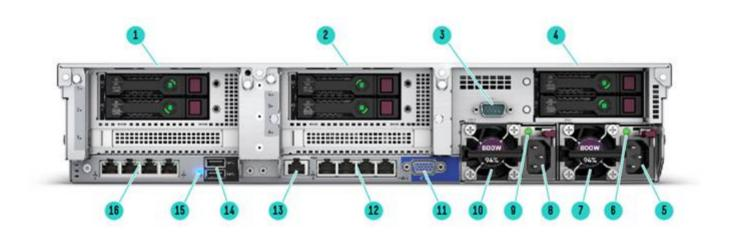


Overview

Internal View 8SFF chassis - with optional 2nd CPU, FlexLOM, Smart array shown

- 1. Fan cage shown with 6 standard Hot-plug fans (High Performance temperature fans optional)
- 3. Optional HPE Smart Storage Battery
- 5. MicroSD card slot (Optional Dual Micro-SD option)
- 7. Chassis intrusion detection connector
- 9. (Under) Hot Plug redundant HPE Flexible Slot Power supplies
- 11. Embedded 4x1Gbe NIC
- 13. Optional Flexible LOM slot
- 15. Clear air baffle

- 2. 2 Processors, heatsink showing
- 4. DDR4 DIMM slots. Shown fully populated in 24 slots (12 per processor)
- 6. Internal USB 3.0 connector
- 8. Optional HPE Smart Array (P408i-a shown)
- Connection for second (optional) riser (Requires second CPU)
- 12. Primary PCIe riser, standard (Optional double wide GPU riser)
- 14. X4 SATA ports (1, 2 and 3)



Rear View - With optional FlexLOM, Rear drives and Serial port shown.

- Primary Riser. PCI Slots (Slots 1-3 top to bottom, riser shipped standard, not shown), optional 2SFF rear drives
- 3. Optional serial port
- 5. Power supply Power connection
- HPE Flexible Slot Power Supply bay 2 (800W shown)
- 9. Power supply Power LED
- 11. VGA connector
- 13. Dedicated iLO management port
- 15. Unit ID LED

- Secondary Riser. PCI Slots (Slots 4-6top to bottom, not shown, requires second riser card, and second processor). Showing optional 2 SFF rear
- Tertiary Riser (Slots 7-8). Optional rear 2 SFF HDD (supported in 24 SFF or 12 LFF front end)
- 6. Power supply Power LED
- 8. Power supply Power connection
- 10. HPE Flexible Slot Power Supply bay 1 (800W shown)
- 12. Embedded 4 x 1GbE Network Adapter
- 14. USB connectors 3.0 (2)
- Optional FlexibleLOM ports (Shown: 4 x 1GbE)

What's New:

Overview

- Greater chassis flexibility with up to 20 NVMe drives supported
- 4 LFF Mid-tray bringing total LFF storage capacity to over 190 TB
- HPE Persistent memory at over 1TB scale
- Expanded GPU support to 3xDW or 5xSW cards
- Additional boot/drive/rear options: SATA M.2; dual uFF SSD (2x M.2 cartridges)
- Intel® Xeon® Processor Scalable Family from 4 28 Cores; 85 205W; 1.8 3.6 GHz
- HPE DDR4 SmartMemory up to 2666 MT/s
- Security features: iLO 5 (Security Root of Trust); Chassis Intrusion Detection; TPM 2.0; digitally signed FW

Platform Information

Form Factor 2U rack

Chassis Types

8 SFF with optional Universal Media Bay, and optional SFF or NVMe options 24 SFF bay with 6SFF rear drive bay options with 30 SFF drive bays total 8 LFF with Universal Media Bay

12 LFF plus optional 4 LFF mid-plane or 3LFF + 2 SFF drives rear with 19 LFF drive

NOTE: The 3 LFF rear drives will consume space for the secondary riser.

NOTE: The 12 LFF chassis also supports 2 SFF rear which allows for the second

NOTE: The 8 NVMe drive option (826689-B21) can only be leveraged in the SFF chassis and replaces Box 1, 2 or 3, however there is a maximum of 20 NVMe drives supported with Partial population of Box1.

NOTE: The Premium cage (826690-B21, 6 SAS/SATA+2 NVMe) can only be leveraged in the SFF chassis and replaces Box 1, 2 or 3.

NOTE: The Universal Media Bay (826708-B21) not available with the LFF chassis or the 24 SFF front end, and can only be populated in Box1.

NOTE: The 8 SFF can be upgraded with a drive cage to 16 or 24 SFF. For optimal upgrade Box2 should be populated second, with Box 3 the last to be populated for a field upgrade to 24 SFF. For CTO builds requiring 24 SFF pluse use the 24 SFF chassis (868704-B21). Note a field upgrade to 24 SFF will require a High Performance fan kit (867810-B21).

NOTE: The 8 LFF chassis cannot be upgraded to 12 LFF front in the field; however the 4-LFF Mid plane (826686-B21) is supported, but will also require a performance fan kit (867810-B21).

NOTE: All models come with the S100i Smart Array Controller with embedded software RAIS support for 12 drives. The S100i uses 14 embedded SATA ports, but only 12 ports are accessible as 2 are leveraged to support the 2 M.2 options on the primary riser.

System Fans

Standard - fan types included

NOTE: 1P models typically ship with 4 standard fans. The second processor option kit contains 2 additional fans.

NOTE: The 12 LFF and 24 SFF chassis ship with 6 High performance fans as

NOTE: High performance fan kit is available to meet ambient temperature environments.

NOTE: High performance fan kits are required for rear drives or NVMe configurations.

Standard Features

Standard Features

Processors - Up to 2 of the following depending on model.

NOTE: For more information regarding Intel Xeon processors, please see the

following http://www.intel.com/xeon.

Intel Xeon Models	CPU Frequency	Cores	L3 Cache	Power	UPI	DDR4	Memory per socket
Platinum Processors							
Platinum 8180M					3 @ 10.4	2666	
Processor	2.5 GHz	28	38.50 MB	205W	GT/s	MT/s	1.5 TB
Platinum 8180					3 @ 10.4	2666	
Processor	2.5 GHz	28	38.50 MB	205W	GT/s	MT/s	768 GB
Platinum 8176M					3 @ 10.4	2666	
Processor	2.1 GHz	28	38.50 MB	165W	GT/s	MT/s	1.5 TB
Platinum 8176					3 @ 10.4	2666	
Processor	2.1 GHz	28	38.50 MB	165W	GT/s	MT/s	768 GB
Platinum 8170M					3 @ 10.4	2666	
Processor	2.1 GHz	26	35.75 MB	165W	GT/s	MT/s	1.5 TB
Platinum 8170					3 @ 10.4	2666	
Processor	2.1 GHz	26	35.75 MB	165W	GT/s	MT/s	768 GB
Platinum 8168					3 @ 10.4	2666	
Processor	2.7 GHz	24	33.00 MB	205W	GT/s	MT/s	768 GB
Platinum 8164					3 @ 10.4	2666	
Processor	2.0 GHz	26	35.75 MB	150W	GT/s	MT/s	768 GB
Platinum 8160M					3 @ 10.4	2666	
Processor	2.1 GHz	24	33.00 MB	150W	GT/s	MT/s	1.5 TB
Platinum 8160					3 @ 10.4	2666	
Processor	2.1 GHz	24	33.00 MB	150W	GT/s	MT/s	768 GB
Platinum 8158					3 @ 10.4	2666	
Processor	3.0 GHz	12	24.75 MB	150W	GT/s	MT/s	768 GB
Platinum 8156					3 @ 10.4	2666	
Processor	3.6 GHz	4	16.50 MB	105W	GT/s	MT/s	768 GB
Platinum 8153					3 @ 10.4	2666	
Processor	2.0 GHz	16	22.00 MB	125W	GT/s	MT/s	768 GB
Gold Processors							
					3 @ 10.4	2666	
Gold 6154 Processor	3.0 GHz	18	24.75 MB	200W	GT/s	MT/s	768 GB
					3 @ 10.4	2666	
Gold 6152 Processor	2.1 GHz	22	30.25 MB	140W	GT/s	MT/s	768 GB
					3 @ 10.4	2666	
Gold 6150 Processor	2.7 GHz	18	24.75 MB	165W	GT/s	MT/s	768 GB
					3 @ 10.4	2666	
Gold 6148 Processor	2.4 GHz	20	27.50 MB	150W	GT/s	MT/s	768 GB
					3 @ 10.4	2666	
Gold 6142M Processor	2.6 GHz	16	22.00 MB	150W	GT/s	MT/s	1.5 TB
					3 @ 10.4	2666	
Gold 6142 Processor	2.6 GHz	16	22.00 MB	150W	GT/s	MT/s	768 GB
					3 @ 10.4	2666	
Gold 6140M Processor	2.3 GHz	18	24.75 MB	140W	GT/s	MT/s	1.5 TB
0.110475.7				,	3 @ 10.4	2666	
Gold 6140 Processor	2.3 GHz	18	24.75 MB	140W	GT/s	MT/s	768 GB
0.110400.5					3 @ 10.4	2666	
Gold 6138 Processor	2.0 GHz	20	27.50 MB	125W	GT/s	MT/s	768 GB
0.110400.5	0.00011	4.0	04.75.45	450.47	3 @ 10.4	2666	700.05
Gold 6136 Processor	3.0 GHz	12	24.75 MB	150W	GT/s	MT/s	768 GB

Standard Features

					3 @ 10.4	2666	
Gold 6134M Processor	3.2 GHz	8	24.75 MB	130W	GT/s	MT/s	1.5 TB
					3 @ 10.4	2666	
Gold 6134 Processor	3.2 GHz	8	24.75 MB	130W	GT/s	MT/s	768 GB
					3 @ 10.4	2666	
Gold 6132 Processor	2.6 GHz	14	19.25 MB	140W	GT/s	MT/s	768 GB
					3 @ 10.4	2666	
Gold 6130 Processor	2.1 GHz	16	22.00 MB	125W	GT/s	MT/s	768 GB
					3 @ 10.4	2666	
Gold 6128 Processor	3.4 GHz	6	19.25 MB	115W	GT/s	MT/s	768 GB
					3 @ 10.4	2666	
Gold 6126 Processor	2.6 GHz	12	19.25 MB	125W	GT/s	MT/s	768 GB
					2 @ 10.4	2666	
Gold 5122 Processor	3.6 GHz	4	16.50 MB	105W	GT/s	MT/s	768 GB
					2 @ 10.4	2400	
Gold 5120 Processor	2.2 GHz	14	19.25 MB	105W	GT/s	MT/s	768 GB
					2 @ 10.4	2400	
Gold 5118 Processor	2.3 GHz	12	16.50 MB	105W	GT/s	MT/s	768 GB
					2 @ 10.4	2400	
Gold 5115 Processor	2.4 GHz	10	13.75 MB	85W	GT/s	MT/s	768 GB
Silver Processors							
					2 @ 9.6	2400	
Silver 4116 Processor	2.1 GHz	12	16.50 MB	85W	GT/s	MT/s	768 GB
					2 @ 9.6	2400	
Silver 4114 Processor	2.2 GHz	10	13.75 MB	85W	GT/s	MT/s	768 GB
					2 @ 9.6	2400	
Silver 4112 Processor	2.6 GHz	4	8.25 MB	85W	GT/s	MT/s	768 GB
					2 @ 9.6	2400	
Silver 4110 Processor	2.1 GHz	8	11.00 MB	85W	GT/s	MT/s	768 GB
					2 @ 9.6	2400	
Silver 4108 Processor	1.8 GHz	8	11.00 MB	85W	GT/s	MT/s	768 GB
Bronze Processors							
					2 @ 9.6	2133	
Bronze 3106 Processor	1.7 GHz	8	11.00 MB	85W	GT/s	MT/s	768 GB
					2 @ 9.6	2133	
Bronze 3104 Processor	1.7 GHz	6	11.00 MB	85W	GT/s	MT/s	768 GB

NOTE: Platinum - 8100 Series -2 Socket supports 2UPI, supports 6-Channel DDR4 @ 2666 MT/s providing up to 768GB memory capacity (1.5 TB on select processor skus). Intel Turbo Boost Technology, Intel Hyper-Threading Technology supported. Intel AVX-512 (2x 512-bit FMA), 48 lanes PCIe 3.0, advanced RAS.

NOTE: Gold - 5100, 6100 Series - 2 Socket supports 2UPI, supports 6-Channel DDR4 @ 2400 MHz (SKU 5122=supports 2666) providing up to 768GB memory capacity (1.5 TB on select skus). Intel Turbo Boost Technology, Intel Hyper-Threading Technology, Intel AVX-512(1x 512-bit FMA) (SKU 5122 supports 2x 512 bit FMA), 48 lanes PCIe 3.0, advanced RAS supported.

NOTE: Silver - 4100 Series - 2 Socket supports 2UPI @ 9.6 GT/s, 6-Channel DDR4 @ 2400 MHz providing up to 768 GB memory capacity. Intel Turbo Boost Technology, Intel Hyper-Threading Technology, Intel AVX-512(1x 512-bit FMA), 48 lanes PCIe 3.0, standard RAS supported.

NOTE: Bronze - 3100 Series - 2 Socket supports 2UPI @ 9.6 GT/s, supports 6-Channel DDR4 @ 2133 MHz providing up to 768GB memory capacity. Intel AVX-512(1x 512-bit FMA), 48 lanes PCIe 3.0, standard RAS supported.

Chipset

Intel C621 Chipset

NOTE: For more information regarding Intel® chipsets, please see the following URL:

http://www.intel.com/products/server/chipsets/



Standard Features

On System Management Chipset

HPE iLO 5 ASIC

NOTE: Read and learn more in the iLO QuickSpecs.

Memory

One of the following depending on model

Type: HPE DDR4 SmartMemory,

Registered (RDIMM), Load Reduced (LRDIMM)

DIMM Slots Available 12 12 DIMM slots per processor, 6 channels per

processor, 2 DIMMs per channel

Maximum capacity (LRDIMM) 1.5 TB 24 x 64 GB LRDIMM @ 2600 MHz Maximum capacity (RDIMM) 768 GB 24 x 32 GB RDIMM @ 2600 MHz

NOTE: The maximum memory by socket is limited by the processor selection.

NOTE: Mixing of RDIMM and LRDIMM memory is not supported.

Memory Protection

For details on the HPE Server Memory Options RAS feature, visit: http://www.hpe.com/docs/memory-ras-feature.

Expansion Slots

Slots #	Technology	Bus Width	Connector Width	Slot Form Factor	Notes
1	PCIe 3.0	X8	X8	Full-height, half-length slot	Proc 1
2	PCIe 3.0	X16	X16	Full-height, full-length slot	Proc 1
3	PCIe 3.0	X8	X8	Full-height, half-length slot	Proc 1

NOTE: Bus Width Indicates the number of physical electrical lanes running to the connector.

NOTE: This riser also supports dual m.2 cards.

Slots #	Technology	Bus Width	Connector Width	Slot Form Factor	Notes
1	PCle 3.0	X8	X8	Full-height, half-length slot	Proc 2
2	PCle 3.0	X16	X16	Full-height, full-length slot	Proc 2
P408 3	PCle 3.0	X8	X8	Full-height, half-length slot	Proc 2

NOTE: Bus Width Indicates the number of physical electrical lanes running to the connector.

NOTE: When populating the second optional riser slot, the second processor must be installed.

NOTE: This only calls out the Standard Riser, and Secondary riser included in WW Predefined skus. Please see riser section for full list of risers.

NOTE: Max 8-PCle slots are available on the DL380-Gen10.

Standard Features

Storage Controllers

The Gen10 controller naming framework has been updated to simplify identification as depicted below. For a more detailed breakout of the available Gen10 Smart Array controllers visit the **HPE Smart Array Gen10 Controllers Data Sheet.**

One of the following depending on model

Software RAID HPE Smart Array S100i SR Gen10 SW RAID

NOTE: HPE Smart Array S100i SR Gen10 SW RAID will operate in UEFI mode only. For legacy support an additional controller will be needed, and for CTO orders please also select the Legacy mode settings part, 758959-B22.

NOTE: HPE Smart Array S100i SR Gen10 SW RAID is off by default and must be enabled.

NOTE: The S100i uses 14 embedded SATA ports, but only 12 ports are accessible as 2 are leveraged to support the 2 M.2 options on the primary riser.

Essential RAID Controller HPE Smart Array E208i-a SR Gen10 Controller

HPE Smart Array E208i-p SR Gen10 Controller HPE Smart Array E208e-p SR Gen10 Controller HPE Smart Array P408i-a SR Gen10 Controller

Performance RAID

Controller HPE Smart Array P408i-p SR Gen10 Controller

HPE Smart Array P408e-p SR Gen10 Controller HPE Smart Array P816i-a SR Gen10 Controller

NOTE: Performance RAID Controllers require the HPE Smart Storage Battery (875241-B21) which is sold separately.

Internal Storage Devices

One of the following depending on model

Optical Drive Ships standard in Performance Models

Optional: DVD-ROM, DVD-RW

Hard Drives None ship standard

Maximum Internal Storage

	CAPACITY	CONFIGURATION
Hot Plug SFF SAS	72.0 TB	24+6 x 2.4 TB* (with optional rear SFF drive cage)
Hot Plug SFF SATA	52.0 TB	24+2 x 2 TB (with optional SFF drive cage)
Hot Plug LFF SAS	197.68 TB	12+4+3 x 10 TB + 2 x 3.84 TB (with optional mid -tray and rear LFF drive cage, plus 2 SFF SSD rear)
Hot Plug LFF SATA	197.68 TB	12+4+3 x 10 TB + 2 x 3.84 TB (with optional mid -tray and rear LFF drive cage, plus 2 SFF SSD rear)
Hot Plug SFF SAS SSD	115.2 TB	24+6 x 3.84 TB (with optional rear SFF drive cage)
Hot Plug LFF SATA SSD	44.16 TB	12+4+3 x 1.92 TB + 2 x 3.84 TB (with optional mid -tray and rear LFF drive cage, plus 2 SFF SSD rear)
Hot Plug SFF NVMe PCle	40 TB NVMe	20 x2 TB NVMe

NOTE: 2.4 TB SFF SAS drives coming 2H 2017.

Power Supply

HPE 500W Flex Slot Platinum Hot Plug Low Halogen Power Supply Kit

NOTE: Available in 94% efficiency.

HPE 800W Flex Slot Platinum Hot Plug Low Halogen Power Supply Kit

Standard Features

NOTE: Available in 94% and 96% efficiency.

NOTE: Also available in -48VDC and 227VAC/380VDC power inputs.

HPE 1600W Flex Slot Platinum Hot Plug Low Halogen Power Supply Kit

NOTE: Available in 94% efficiency.

HPE Flexible Slot (Flex Slot) Power Supplies share a common electrical and physical design that allows for hot plug, tool-less installation into HPE ProLiant Gen10 Performance Servers. Flex Slot power supplies are certified for high-efficiency operation and offer multiple power output options, allowing users to "right-size" a power supply for specific server configurations. This flexibility helps to reduce power waste, lower overall energy costs, and avoid "trapped" power capacity in the data center.

All pre-configured servers ship with a standard 6-foot IEC C-13/C-14 jumper cord (A0K02A). This jumper cord is also included with each standard AC power supply option kit. If a different power cord is required, please check the ProLiant Power Cables web page.

To review the power requirements for your selected system, please use the HPE Power Advisor Tool.

For information on power specifications and technical content visit HPE Server power supplies.

Interfaces

Serial Optional, rear

Display Port 1 (SFF 1 front, optional via Universal Media Bay, 826708-B21), 8 LFF chassis standard

FlexibleLOM Network 4 x 1 Gb ports shipping standard with optional FlexibleLOM or stand up card

Ports

HPE iLO Remote 1 Gb Dedicated

Management Network

Port

Front iLO Service Port 1 standard (Not available on 12 LFF chassis or when SID is ordered)

Micro SD Slot 1 Micro SD

NOTE: The Micro SD slot is not a hot-pluggable device. Customers should not attempt to plug an SD card into the SD slot while the server is powered.

USB 3.0 Up to 5 total: 1 front, 2 rear, 2 internal (secure), 2 optional USB 2.0 front via Universal Media Bay, or standard on 8LFF chassis

SID (Systems Insight Display) Optional

NOTE: Not shipping as standard. Available as a CTO option or as a field upgrade (826703-B21).

Operating Systems and Virtualization Software Support for ProLiant Servers

Windows Server 2012 R2 (Most Recent Version)

Windows Server 2016 (Most Recent Version)

VMware ESXi 6.0 U3

VMware ESXi 6.5 and U1 upon release

Red Hat Enterprise Linux (RHEL) 6.9 and 7.3

SUSE Linux Enterprise Server (SLES) 11 SP4 and 12 SP2

ClearOS

HPE and ClearCenter will help you lower the cost of building on-premise solutions without sacrificing security and ease of use. HPE ProLiant servers with ClearOS give you a simple, secure, and affordable operating system with an intuitive web based graphical user interface that provides a cloud-like experience on- premise, and an Application Marketplace with over 100 apps and growing. Whether you're starting out or scaling, you decide what applications you need and pay as you grow.

Standard Features

NOTE: ClearOS allows you to build a fully functional server that is just right for you at no upfront cost.

For more information on ClearOS, please visit http://www.hpe.com/servers/clearos.

CentOS

NOTE: CentOS not directly supported / Community Supported (Based on RHEL so RHEL testing and enablement applicable to CentOS) CentOS 6.9 / CentOS 7.3.

NOTE: For more information on Hewlett Packard Enterprise Certified and Supported ProLiant Servers for OS and Virtualization Software and latest listing of software drivers available for your server.

http://h20566.www2.hpe.com/portal/site/hpsc/public/psi/home?sp4ts.oid=1010026818.

Industry Standard Compliance

ACPI 6.1 Compliant

PCIe 3.0 Compliant

WOL Support

Microsoft® Logo certifications

PXE Support

VGA Display Port

NOTE: This support is on the optional Universal Media Bay.

USB 3.0 Compliant (internal)

USB 2.0 Compliant (external ports via SUV)

NOTE: This support is on the optional Universal Media Bay.

Energy Star

SMBIOS 3.1

UEFI 2.6

Redfish API

IPMI 2.0

Secure Digital 2.0

Advanced Encryption Standard (AES)

Triple Data Encrytion Standard (3DES)

SNMP v3

TLS 1.2

DMTF Systems Management Architecture for Server Hardware Command Line Protocol (SMASH CLP)

Active Directory v1.0

ASHRAE A3/A4

NOTE: For additional technical thermal details regarding ambient temperatures, humidity and features support please visit:

http://www.hpe.com/servers/ashrae

UEFI (Unified Extensible Firmware Interface Forum)

NOTE: UEFI is the default for the DL380 Gen10. Legacy mode can be selected in the field or as a CTO option (758959-B22).

Graphics

Integrated Video Standard

- Video modes up to 1920 x 1200@60Hz (32 bpp)
- 16MB Video Memory

HPE iLO 5 on system management memory

- 32 MB Flash
- 4 Gbit DDR 3 with ECC protection



Standard Features

HPE Server UEFI/Legacy ROM

Unified Extensible Firmware Interface (UEFI) is an industry standard that provides better manageability and more secured configuration than the legacy ROM while interacting with your server at boot time. HPE ProLiant Gen10 servers have a UEFI Class 2 implementation and support both UEFI Mode (default) and Legacy BIOS Mode.

NOTE: The UEFI System Utilities tool is analogous to the HPE ROM-Based Setup Utility (RBSU) of legacy BIOS. For more information, please visit **http://www.hpe.com/servers/uefi**.

UEFI enables numerous new capabilities specific to HPE ProLiant servers such as:

- Secure Boot and Secure Start enable for enhanced security
- Operating system specific functionality
- Support for > 2.2 TB (using GPT) boot drives
- USB 3.0 Stack
- Embedded UEFI Shell
- Mass Configuration Deployment Tool using iLO RESTful API that is Redfish API Conformant
- PXE boot support for IPv6 networks
- Workload Profiles for simple performance optimization

UEFI Boot Mode only:

- TPM 2.0 Support
- NVMe Boot Support
- Platform Trust Technology (PTT) can be enabled.
- iSCSI Software Initiator Support.
- HTTP/HTTPs Boot support as a PXE alternative.
- Boot support for option cards that only support a UEFI option ROM

NOTE: For UEFI Boot Mode, boot environment and OS image installations should be configured properly to support UEFI.

NOTE: UEFI FIO Setting (758959-B22) can be selected to configure the system in Legacy mode in the factory for your HPE ProLiant Gen10 Server.

Embedded Management

HPE Integrated Lights-Out

(HPE iLO)

Monitor your servers for ongoing management, service alerting, reporting and

remote management with HPE iLO. Learn more at

http://www.hpe.com/info/ilo.

UEFI Configure and boot your servers securely with industry standard Unified

Extensible Firmware Interface (UEFI). Learn more at

http://www.hpe.com/servers/uefi.

Intelligent Provisioning

Hassle free server and OS provisioning for 1 or more servers with Intelligent

Provisioning. Learn more at

http://www.hpe.com/servers/intelligentprovisioning.

iLO RESTful API iLO RESTful API is Redfish API conformance and offers simplified server

management automation such as configuration and maintenance tasks

based on modern industry standards. Learn more at

http://www.hpe.com/info/restfulapi.

Standard Features

Server Utilities

Active Health System

The HPE Active Health System (AHS) is an essential component of the iLO management portfolio that provides continuous, proactive health monitoring of HPE servers. Learn more at http://www.hpe.com/servers/ahs.

Active Health System Viewer

Use the Active Health System Viewer, a web-based portal, to easily read AHS logs and speed problem resolution with HPE self-repair recommendations, to learn more visit: http://www.hpe.com/servers/ahsv.

Smart Update

Keep your servers up to date with the HPE Smart Update solution by using Smart Update Manager (SUM) to optimize the firmware and driver updates of the Service Pack for ProLiant (SPP). Learn more at

http://www.hpe.com/info/smartupdate.

iLO Amplifier Pack

Designed for large enterprise and service provider environments with hundreds of HPE servers, the iLO Amplifier Pack is a free, downloadable open virtual application (OVA) that delivers the power to discover, inventory and update Gen8, Gen9 and Gen10 HPE servers at unmatched speed and scale. Use with an iLO Advanced License to unlock full capabilities. Learn more at http://www.hpe.com/servers/iLOamplifierpack.

HPE iLO Mobile Application

Enables the ability to access, deploy, and manage your server anytime from anywhere from select smartphones and mobile devices. For additional information please visit: http://www.hpe.com/info/ilo/mobileapp.

RESTful Interface

Tool

RESTful Interface tool (iLOREST) is a single scripting tool to provision using iLO RESTful API to discover and deploy servers at scale. Learn more at http://www.hpe.com/info/resttool.

Scripting Tools

Provision one to many servers using your own scripts to discover and deploy with Scripting Tool (STK) for Windows and Linux or Scripting Tools for Windows PowerShell. Learn more at http://www.hpe.com/servers/stk or http://www.hpe.com/servers/powershell.

HPE OneView Standard

HPE OneView Standard can be used for inventory, health monitoring, alerting, and reporting without additional fees. It can monitor multiple HPE server generations. The user interface is similar to the HPE OneView Advanced version, but the software-defined functionality is not available. Learn more at http://www.hpe.com/info/oneview.

HPE Systems Insight Manager (HPE SIM)

Ideal for environments already using HPE SIM, it allows you to monitor the health of your HPE ProLiant Servers and HPE Integrity Servers. Also provides you with basic support for non-HPE servers. HPE SIM also integrates with Smart Update Manager to provide quick and seamless firmware updates. Learn more at http://www.hpe.com/info/hpesim.

Security

UEFI Secure Boot and Secure Start support

Immutable Silicon Root of Trust

FIPS 140-2 validation (iLO 5 certification in progress)

Common Criteria certification (iLO 5 certification in progress)

Configurable for PCI DSS compliance

Advanced Encryption Standard (AES) and Triple Data Encryption Standard (3DES) on browser

Standard Features

Support for Commercial National Security Algorithms (CNSA)

Tamper-free updates - components digitally signed and verified

Secure Recovery - recover critical firmware to known good state on detection of compromised firmware

Ability to rollback firmware

Secure erase of NAND/User data

TPM (Trusted Platform Module) 1.2 option

TPM (Trusted Platform Module) 2.0 option

Bezel Locking Kit option

Chassis Intrusion detection option

Warranty

This product is covered by a global limited warranty and supported by HPE Services and a worldwide network of HPE Authorized Channel Partners resellers. Hardware diagnostic support and repair is available for three years from date of purchase. Support for software and initial setup is available for 90 days from date of purchase. Enhancements to warranty services are available through HPE Care Pack services or customized service agreements. Hard drives have either a one year or three year warranty; refer to the specific hard drive QuickSpecs for details.

NOTE: Server Warranty includes 3-Year Parts, 3-Year Labor, 3-Year Onsite support with next business day response. Warranty repairs may be accomplished through the use of Customer Self Repair (CSR) parts. These parts fall into two categories: 1) Mandatory CSR parts are designed for easy replacement. A travel and labor charge will result when customers decline to replace a Mandatory CSR part; 2) Optional CSR parts are also designed for easy replacement but may involve added complexity. Customers may choose to have Hewlett Packard Enterprise replace Optional CSR parts at no charge. Additional information regarding worldwide limited warranty and technical support is available at:

http://h17007.www1.hpe.com/us/en/enterprise/servers/warranty/

Optional Features

Server Management

HPE iLO Advanced

HPE iLO Advanced licenses offer smart remote functionality without compromise, for all HPE ProLiant servers. The license includes the full integrated remote console, virtual keyboard, video, and mouse (KVM), multi-user collaboration, console record and replay, and GUI-based and scripted virtual media and virtual folders. You can also activate the enhanced security and power management functionality. Learn more about HPE iLO Advanced at http://www.hpe.com/servers/iloadvanced.

HPE iLO Advanced Premium Security Edition

HPE iLO Advanced Premium Security Edition for iLO 5 includes iLO Advanced License plus high-end security modes, unique security capabilities, like Automatic FW recovery; Runtime FW verification, and Secure erase. Learn more about HPE iLO Advanced Premium Security Edition at: http://www.hpe.com/servers/ilopremium.

HPE OneView Advanced

HPE OneView brings a new level of automation to infrastructure management by taking a template driven approach to provisioning, updating, and integrating compute, storage, and networking infrastructure. It provides full-featured licenses which can be purchased for managing Gen8, Gen9 and Gen10 servers. To learn more visit

http://www.hpe.com/info/oneview.

HPE Insight Cluster
Management Utility (CMU)

HPE Insight Cluster Management Utility is a HyperScale management framework that includes software for the centralized provisioning, management and monitoring of nodes and infrastructure. Learn more at http://www.hpe.com/info/cmu.

HPE Insight Control

HPE Insight Control is recommended for current implementation on HPE Servers to deploy, migrate, monitor, remote control, and optimize your IT infrastructure through a single, simple management console. For more information, see http://www.hpe.com/info/insightcontrol.

Accelerator and GPGPU Information

Hewlett Packard Enterprise supports various accelerators on select HPE Proliant servers to support different workloads. The accelerators enable seamless integration of GPU computing with HPE ProLiant servers for high-performance computing, large data center graphics, deep learning and virtual desktop deployments. These accelerators deliver all of the standard benefits of GPU computing while enabling maximum reliability and tight integration with system monitoring and management tools such as HPE Insight Cluster Management Utility.

Rack and Power Infrastructure

The story may end with servers, but it starts with the foundation that makes compute go - and business grow. We've reinvented our entire portfolio of rack and power products to make IT infrastructure more secure, more practical, and more efficient. In other words, we've created a stronger, smarter, and simpler infrastructure to help you get the most out of your IT equipment. As an industry leader, Hewlett Packard Enterprise is uniquely positioned to address the key concerns of power, cooling, cable management and system access.

HPE G2 Advanced and Enterprise Racks are perfect for the server room or today's modern data center with enhanced airflow and thermal management, flexible cable management, and a 10 year Warranty to support higher density computing.

HPE G2 PDUs offer reliable power in flexible form factors that operate at temperatures up to 60°, include color-coded outlets and load segments and a low-profile design for optimal access to the rack and support for dense rack environments.

HPE Uninterruptible Power Systems are cost-effective power protection for any type workload. Some UPSs include options for remote management and extended runtime modules so you're critical dense data center is covered in power outages.

HPE KVM Solutions include a console and switches designed to work with your server and IT equipment reliably. We've got a cost-effective KVM switch for your first rack and multiple connection IP switches

Optional Features

with remote management and security capabilities to keep your data center rack up and running. Learn more about HPE Racks, KVM, PDUs and UPSs at **HPE Rack and Power Infrastructure**.

One Config Simple (SCE)

SCE is a guided self-service tool to help sales and non-technical people provide customers with initial configurations in 3 to 5 minutes. You may then send the configuration on for configuration help, or use in your existing ordering processes. If you require "custom" rack configuration or configuration for products not available in SCE, please contact Hewlett Packard Enterprise Customer Business Center or an Authorized Partner for assistance. https://h22174.www2.hpe.com/SimplifiedConfig/Welcome#



Service and Support

HPE Pointnext - Service and Support

Protect your business beyond warranty with HPE Support Services

HPE Pointnext provides a comprehensive portfolio including Advisory and Transformational, Professional, and Operational Services to help accelerate your digital transformation. From the onset of your transformation journey, Advisory and Transformational Services focus on designing the transformation and creating a solution roadmap. Professional Services specializes in creative configurations with flawless and on-time implementation, and on-budget execution. Finally, operational services provides innovative new approaches like Flexible Capacity and Datacenter Care, to keep your business at peak performance. HPE is ready to bring together all the pieces of the puzzle for you, with an eye on the future, and make the complex simple.

Connect your devices:

Unlock all of the benefits of your technology investment by connecting your products to Hewlett Packard Enterprise. Reduce down time and improve diagnostic accuracy with a single consolidated view of your environment. By connecting, you will receive 24x7monitoring, pre-failure alerts, automatic call logging, and automatic parts dispatch. HPE Proactive Care Service and HPE Datacenter Care Service customers will also benefit from proactive activities to help prevent issues and increase optimization. All of these benefits are already available to you with your server storage and networking products, securely connected to HPE support.

Learn more about getting connected at http://www.hpe.com/services/getconnected

Other related Services

HPE Server Hardware Installation

Provides for the basic hardware installation of HPE branded servers, storage devices and networking options to assist you in bringing your new hardware into operation in a timely and professional manner. https://www.hpe.com/h20195/V2/GetPDF.aspx/5981-9356EN.pdf

HPE Education Services

Keep your IT staff trained making sure they have the right skills to deliver on your business outcomes. Book on a class today and learn how to get the most from your technology investment. http://www.hpe.com/ww/learn

HPE Support Center

The HPE Support Center is a personalized online support portal with access to information, tools and experts to support HPE business products. Submit support cases online, chat with HPE experts, access support resources or collaborate with peers. Learn more http://www.hpe.com/support/hpesc

HPE's Support Center Mobile App* allows you to resolve issues yourself or quickly connect to an agent for live support. Now, you can get access to personalized IT support anywhere, anytime. HPE Insight Remote Support and HPE Support Center are available at no additional cost with a HPE warranty, HPE Support Service or HPE contractual support agreement.

*HPE Support Center Mobile App is subject to local availability.

For more information: http://www.hpe.com/services



Pre-configured Models

	Entry Models					
[SKU	868709-xx1 826564-xx1					
Number]						
Model Name	Entry LFF	Entry SFF				
Processor	3106 (8-Core, 1.7 GHz, 85W)	3106 (8-Core, 1.7 GHz, 85W)				
Number of	One processor	One processor				
Processors						
Memory	16 GB RDIMM DR 2600 MT/s (1x 16 GB)	16 GB RDIMM DR 2600 MT/s (1x 16 GB)				
	NOTE: running at 2133 MT/s due to	NOTE: running at 2133 MT/s due to				
	Processor limitation.	Processor limitation.				
Network	Embedded 4-Port 1GbE	Embedded 4-Port 1GbE				
Controller						
Storage	Embedded 14-Port S100i	Embedded 14-Port S100i				
Controller	NOTE: SATA only.	NOTE: SATA only.				
Hard Drive	None ship as standard	None ship as standard				
Internal	8 LFF chassis, with 2 SFF bays optional	8 SFF Chassis (upgradeable to 24 SFF front)				
Storage						
Optical	Optional via Universal Media Bay (included)	Optional Universal Media Bay (826708-B21)				
Drive Bay						
Optical	None ship as standard	None ship as standard				
Drive						
PCI-Express	3-slots (x8, x16, x8) as standard	3-slots (x8, x16, x8) as standard				
Slots						
Power	1x 500W HPE FlexSlot Power Supply	1x 500W HPE FlexSlot Power Supply				
Supply						
Fans	4-standard fans	4-standard fans				
Management						
	(requires download); HPE iLO Advanced, HPE iLO Advanced Premium Security Edition,					
		PE OneView Advanced				
Enoral Stor		licenses) ertified				
Energy Star						
Form Factor		Rack				
Warranty	3-year parts, 3-year labor, 3-year onsite support with next business day response.					

Pre-configured Models

	Base Models				
[SKU	868710-xx1	826565-xx1			
Number]					
Model Name	Base LFF	Base SFF			
Processor	4110 (8-Core, 2.1 GHz, 85W)	4114 (10-Core, 2.2 GHz, 85W)			
Number of Processors	One processor One processor				
Memory	32 GB RDIMM DR 2600 MT/s (2x 16 GB) NOTE: running at 2400 MT/s due to Processor limitation. 32 GB RDIMM DR 2600 MT/s (2x 16 GB) NOTE: running at 2400 MT/s due Processor limitation.				
Network Controller	Embedded 4-Port 1GbE	Embedded 4-Port 1GbE			
Storage	P816i-a	P408i-a			
Controller	NOTE: 16-Port modular Smart Array. NOTE: Smart Storage battery included.	NOTE: 8-Port modular Smart Array. NOTE: Smart Storage battery included.			
Hard Drive	None ship as standard	None ship as standard			
Internal Storage	8 LFF chassis, with 2 SFF bays optional	8 SFF Chassis (upgradeable to 24 SFF front)			
Optical Drive Bay	Optional via Universal Media Bay Optional Universal Media Bay (826708-1) (included)				
Optical Drive	None ship as standard	None ship as standard			
PCI-Express Slots	3-slots (x8, x16, x8) as standard	3-slots (x8, x16, x8) as standard			
Power Supply	2x 800W HPE FlexSlot power supply	1x 500W HPE FlexSlot power supply			
Fans	6-High Performance fans	4-standard fans			
Management	HPE iLO Standard with Intelligent Provisioning (embedded), HPE OneView Standard (requires download); HPE iLO Advanced, HPE iLO Advanced Premium Security Edition, Insight Control and HPE OneView Advanced (require licenses)				
Energy Star	2.1 c	certified			
Form Factor	2U	Rack			
Warranty	3-year parts, 3-year labor, 3-year onsite	support with next business day response			

Pre-configured Models

	Performance Models	High Perform	nance Models			
[SKU Number]	826566-xx1	826567-xx1	879938-xx1			
Model Name	Performance	High-Perferformance	High-Perferformance			
Processor	5118 (12-Core, 2.3 GHz, 105W)	6130 (16-Core, 2.1 GHz, 120W)	6130 (16-Core, 2.1 GHz, 120W)			
Number of Processors	Two processors	Two processors	Two processors			
Memory	64 GB RDIMM DR 2666 MT/s (2x 32 GB) NOTE: running at 2400 MT/s due to processor limitation.	64 GB RDIMM DR 2666 MT/s (2x 32 GB)	64 GB RDIMM DR 2666 MT/s (2x 32 GB)			
Network Controller	Embedded 4-Port 1GbE, plus HPE Ethernet 10/25 Gb 2- port 640FLR-SFP28 Adapter (817749-B21)	Embedded 4-Port 1GbE, plus HPE Ethernet 10/25 Gb 2- port 640FLR-SFP28 Adapter (817749-B21)	Embedded 4-Port 1GbE, plus HPE Ethernet 25 Gb 2-port 631FLR Adapter (817709- B21)			
Storage Controller	P408i-a NOTE: 8-Port modular Smart Array. NOTE: Smart Storage battery included.	P408i-a NOTE: 8-Port modular Smart Array. NOTE: Smart Storage battery included.	P408i-a NOTE: 8-Port modular Smart Array. NOTE: Smart Storage battery included.			
Hard Drive	None ship as standard	None ship as standard	None ship as standard			
Internal Storage	8 SFF Chassis (upgradeable to 24 SFF front)	8 SFF Chassis (upgradeable to 24 SFF front)	8 SFF Chassis (upgradeable to 24 SFF front)			
Optical Drive Bay	Universal Media Bay (826708-B21)	Universal Media Bay (826708-B21)	Universal Media Bay (826708-B21)			
Optical Drive	DVD-RW	DVD-RW	DVD-RW			
PCI-Express Slots	6 total: 3-slots (x8, x16, x8 with m.2) as standard, plus 3 PCIe (x8, x16, x8)	6 total: 3-slots (x8, x16, x8 with m.2) as standard, plus 3 PCIe (x8, x16, x8)	6 total: 3-slots (x8, x16, x8 with m.2) as standard, plus 3 PCIe (x8, x16, x8)			
Power Supply	2x 800W HPE FlexSlot power supply	2x 800W HPE FlexSlot power supply	2x 800W HPE FlexSlot power supply			
Fans		6-standard fans				
Management	(requires download); HPE il	E iLO Standard with Intelligent Provisioning (embedded), HPE OneView Standard ires download); HPE iLO Advanced, HPE iLO Advanced Premium Security Edition, Insight Control and HPE OneView Advanced (require licenses)				
Energy Star		2.1 certified				
Form Factor		2U Rack				
Warranty		3-3-3				

Country Code xx1 = B21 Worldwide

Key NOTE: The -B21 WW SKU is to be ordered in all countries other than Japan.

xx1 = 291 Japan

Configuration Information - Factory Integrated Models

This section lists some of the steps required to configure a Factory Integrated Model. To ensure only valid configurations are ordered, Hewlett Packard Enterprise recommends the use of an HPE approved configurator. Contact your local sales representative for information on configurable product offerings and requirements.

- 1. Factory Integrated Models must start with a CTO Server.
- 2. FIO indicates that this option is only available as a factory installable option.
- 3. All Factory Integrated Models will be populated with sufficient hard drive blanks based on the number of initial hard drives ordered with the server.
- 4. Some options may not be integrated at the factory. Contact your local sales representative for additional information.

Step 1: Base Configuration (choose one of the following configurable models)

CTO Server	HPE ProLiant	HPE ProLiant DL380	HPE ProLiant	HPE ProLiant DL380		
	DL380 Gen10 8	Gen10 12 LFF CTO	DL380 Gen10 8	Gen10 24 SFF CTO		
	LFF CTO Server	Server	SFF CTO Server	Server		
SKU	868706-B21	868705-B21	868703-B21	868704-B21		
Number						
TAA SKU	875784-B21	875785-B21	875782-B21	875783-B21		
Processor	Not included as	Not included as standard	Not included as	Not included as standard		
1 10003301	standard		standard			
DIMM Slots	24-DIMM slots	24-DIMM slots	24-DIMM slots	24-DIMM slots		
Storage	Embedded SW	RAID with 14 SATA ports, c	hoice of HPE modular	Smart Array and PCle		
Controller		plug-in	controller			
PCIe		Three standard in prim	ary riser (with dual M.	2 support)		
Drive Cage -	8 LFF	12 LFF	8 SFF	24 SFF		
included	O Li i	12 Li i	0 01 1	24 01 1		
Network	Embedd	ed 4x1GbE with optional HPe	e FlexLOM and option	al Standup card		
Controller		*	·	·		
Fans	4-Standard	6-High Performance	4-Standard	6-Performance		
Management	HPE iLO with Intelligent Provisioning (standard), iLO Advances and OneView (optional)					
	1x 3.0 standard	None as standard	1x 3.0 standard	1x 3.0 standard plus iLo		
USB	plus iLo front		plus iLo front	front service port		
	service port		service port			

NOTE: HPE offers multiple Trade Agreement Act (TAA) compliant configurations to meet the needs of US Federal Government customers. These products are either manufactured or substantially transformed in a designated country. TAA compliance is only provided when HPE options are included as part of factory integrated orders (CTO).

NOTE: The HPE ProLiant DL380 Gen10 12 LFF CTO Server ships with the cable required for the P816i-a installation.

Configuration Information - Factory Integrated Models

CTO Server	8 SFF CTO Chassis	24 SFF CTO Chassis	8 LFF CTO Chassis	12 LFF CTO Chassis
Included Drive Cage	8 SFF SAS/SATA	3x 8 SFF SAS/SATA	8 LFF + UMB	12 LFF Chassis
Additional drive cages				
Universal Media Bay	1 Optional	Not available	1 Included	Not available
ODD	1 Optional with UMB	Not available	1 Optional	Not available
8 SFF Drive Cage	Up to 2 Optional	Not available	Not available	Not available
8 NVME/SAS Bay	Up to 3 Optional	Not available	Not available	Not available
8 NVME Cage	Up to 3 Optional	Not available	Not available	Not available
2 SFF SAS/SATA	1 Optional with UMB	Not available	1 Optional	Not available
(Front)				
2 SFF SAS/SATA	Not available	Up to 3 Optional	Not available	Up to 3 Optional
(Rear)				
2 NVMe (Front)	1 Optional with UMB	Not available	1 Optional	Not available
4 LFF Mid-plane	Not available	Not available	1 Optional	1 Optional
3 LFF Rear	Not available	Not available	1 Optional	1 Optional

NOTE: This aplies to CTO configurations, field upgrades may differ depending field configuration. **NOTE:** 3x 8 NVMe option on SFF will only allow for partial population of Box1 to max 20 NVMe.

Step 2a: Choose Required Options - Processors (only one of the following unless otherwise noted)

Please select one -L21 processor required below.

For second processor, please select the same processor model with -B21 from Core Options - HPE Processors section.

For example: first processor, select 874752-L21 then for second processor, select 874752-B21.

NOTE: 1P models typically ship with 4 standard fans. The second processor option kit contains 2 additional fans. 12 LFF and 24 SFF CTO Servers ship with 6 High performance fans as standard. High performance fan kit is available to meet ambient temperature environments are are required for rear drives or NVMe configurations.

NOTE: Maximum memory capacity per processor is dependent on processor models. All processors support up to 768 GB max memory per processor except "M" model processors will support up to 1.5 TB max memory per processor.

NOTE: Mixing of 2 different processor models are NOT allowed.

NOTE: DDR4 speed is the maximum memory speed of the processor. Actual memory speed may depend on the quantity and type of DIMMs installed.

NOTE: Processors with 130W or higher will ship with the High Performance heat sink plus SKUs 8156, 6128, 5122 as noted below. All other will processors will ship with the Standard heat sink.

Processor Option Kits	Required Processor
HPE DL380 Gen10 Intel® Xeon-Platinum 8180M (2.5GHz/28-core/205W) FIO Processor Kit	874752-L21
NOTE: Ships with Performance Heatsink.	
HPE DL380 Gen10 Intel® Xeon-Platinum 8180 (2.5GHz/28-core/205W) FIO Processor Kit	871619-L21
NOTE: Ships with Performance Heatsink.	
HPE DL380 Gen10 Intel® Xeon-Platinum 8176M (2.1GHz/28-core/165W) FIO Processor Kit	874754-L21
NOTE: Ships with Performance Heatsink.	
HPE DL380 Gen10 Intel® Xeon-Platinum 8176 (2.1GHz/28-core/165W) FIO Processor Kit	871618-L21
NOTE: Ships with Performance Heatsink.	

onfiguration Information - Factory Integrated Models	
HPE DL380 Gen10 Intel® Xeon-Platinum 8170M (2.1GHz/26-core/165W) FIO	874756-L21
NOTE: Ships with Performance Heatsink.	
HPE DL380 Gen10 Intel® Xeon-Platinum 8170 (2.1GHz/26-core/165W) FIO Processor Kit	871617-L21
NOTE: Ships with Performance Heatsink.	
HPE DL380 Gen10 Intel® Xeon-Platinum 8168 (2.7GHz/24-core/205W) FIO Processor Kit	869089-L21
NOTE: Ships with Performance Heatsink.	
HPE DL380 Gen10 Intel® Xeon-Platinumn 8164 (2.0GHz/26-core/145W) FIO Processor Kit	869088-L21
NOTE: Ships with Performance Heatsink.	
HPE DL380 Gen10 Intel® Xeon-Platinum 8160M (2.1GHz/24-core/145W) FIO Processor Kit	874758-L21
NOTE: Ships with Performance Heatsink.	
HPE DL380 Gen10 Intel® Xeon-Platinum 8160 (2.1GHz/24-core/150W) FIO Processor Kit	869086-L21
NOTE: Ships with Performance Heatsink.	
HPE DL380 Gen10 Intel® Xeon-Platinum 8158 (3.0GHz/12-core/150W) FIO Processor Kit	869090-L21
NOTE: Ships with Performance Heatsink.	
HPE DL380 Gen10 Intel® Xeon-Platinum 8156 (3.6GHz/4-core/105W) FIO Processor Kit	871616-L21
NOTE: Ships with Performance Heatsink.	
HPE DL380 Gen10 Intel® Xeon-Platinum 8153 (2.0GHz/16-core/125W) FIO Processor Kit	826890-L21
HPE DL380 Gen10 Intel® Xeon-Gold 6154 (3.0GHz/18-core/200W) FIO Processor Kit	826888-L21
NOTE: Ships with Performance Heatsink.	
HPE DL380 Gen10 Intel® Xeon-Gold 6152 (2.1GHz/22-core/140W) FIO Processor Kit	826886-L21
NOTE: Ships with Performance Heatsink.	
HPE DL380 Gen10 Intel® Xeon-Gold 6150 (2.7GHz/18-core/165W) FIO Processor Kit	826884-L21
NOTE: Ships with Performance Heatsink.	
HPE DL380 Gen10 Intel® Xeon-Gold 6148 (2.4GHz/20-core/150W) FIO Processor Kit	826882-L21
NOTE: Ships with Performance Heatsink.	
HPE DL380 Gen10 Intel® Xeon-Gold 6142M (2.6GHz/16-core/150W) FIO Processor Kit	874760-L21
NOTE: Ships with Performance Heatsink.	
HPE DL380 Gen10 Intel® Xeon-Gold 6142 (2.6GHz/16-core/150W) FIO Processor Kit	826880-L21
NOTE: Ships with Performance Heatsink.	
HPE DL380 Gen10 Intel® Xeon-Gold 6140M (2.3GHz/18-core/135W) FIO Processor Kit	874762-L21
NOTE: Ships with Performance Heatsink.	
HPE DL380 Gen10 Intel® Xeon-Gold 6140 (2.3GHz/18-core/150W) FIO Processor Kit	826878-L21

Configuration Information - Factory Integrated Models

NOTE: Ships with Performance Heatsink.	
HPE DL380 Gen10 Intel® Xeon-Gold 6138 (3.2GHz/20-core/125W) FIO Processor Kit	826876-L21
HPE DL380 Gen10 Intel® Xeon-Gold 6136 (3.0GHz/12-core/150W) FIO Processor Kit	826874-L21
NOTE: Ships with Performance Heatsink.	
HPE DL380 Gen10 Intel® Xeon-Gold 6134M (3.2GHz/8-core/130W) FIO Processor Kit	873645-L21
NOTE: Ships with Performance Heatsink.	
HPE DL380 Gen10 Intel® Xeon-Gold 6134 (3.2GHz/8-core/130W) FIO Processor Kit	826872-L21
NOTE: Ships with Performance Heatsink.	
HPE DL380 Gen10 Intel® Xeon-Gold 6132 (2.6GHz/14-core/140W) FIO Processor Kit	826870-L21
NOTE: Ships with Performance Heatsink.	
HPE DL380 Gen10 Intel® Xeon-Gold 6130 (2.1GHz/16-core/120W) FIO Processor Kit	826866-L21
HPE DL380 Gen10 Intel® Xeon-Gold 6128 (3.4GHz/6-core/115W) FIO Processor Kit	826864-L21
NOTE: Ships with Performance Heatsink.	
HPE DL380 Gen10 Intel® Xeon-Gold 6126 (2.6GHz/12-core/120W) FIO Processor Kit	826862-L21
HPE DL380 Gen10 Intel® Xeon-Gold 5122 (3.6GHz/4-core/105W) FIO Processor Kit	826858-L21
NOTE: Ships with Performance Heatsink.	
HPE DL380 Gen10 Intel® Xeon-Gold 5120 (2.2GHz/14-core/105W) FIO Processor Kit	826856-L21
HPE DL380 Gen10 Intel® Xeon-Gold 5118 (2.3GHz/12-core/105W) FIO Processor Kit	826854-L21
HPE DL380 Gen10 Intel® Xeon-Gold 5115 (2.4GHz/10-core/85W) FIO Processor Kit	876562-L21
HPE DL380 Gen10 Intel® Xeon-Silver 4116 (2.1GHz/12-core/85W) FIO Processor Kit	826852-L21
HPE DL380 Gen10 Intel® Xeon-Silver 4114 (2.2GHz/10-core/85W) FIO Processor Kit	826850-L21
HPE DL380 Gen10 Intel® Xeon-Silver 4112 (2.6GHz/4-core/85W) FIO Processor Kit	873647-L21
HPE DL380 Gen10 Intel® Xeon-Silver 4110 (2.1GHz/8-core/85W) FIO Processor Kit	826846-L21
HPE DL380 Gen10 Intel® Xeon-Silver 4108 (1.8GHz/8-core/85W) FIO Processor Kit	826848-L21
HPE DL380 Gen10 Intel® Xeon-Bronze 3106 (1.7GHz/8-core/85W) FIO Processor Kit	873643-L21
HPE DL380 Gen10 Intel® Xeon-Bronze 3104 (1.7GHz/6-core/85W) FIO Processor Kit	873641-L21
NOTE: Processors above 120W use a High Porformance Heatsink, along with the 9156, 6129	and 5122

NOTE: Processors above 130W use a High Performance Heatsink, along with the 8156, 6128 and 5122.

Step 2b: Choose Memory Options

Please select one or more memory from below.

For new Gen10 memory population rule whitepaper and optimal memory performance guidelines, please

Configuration Information - Factory Integrated Models

go to: https://www.hpe.com/docs/memory-population-rules

For Gen10 memory speed table, please go to: https://www.hpe.com/docs/memory-speed-table
For memory Reliability, Accessibility, Serviceability (RAS) features whitepaper like Gen10 Fast Fault Tolerance and legacy mirrored memory feature etc. please go to: <a href="https://www.hpe.com/docs/memory-ntm.nemory

ras-feature

NOTE: Memory DIMM availability with a server platform is dependent upon completion of certification testing.

NOTE: The maximum memory speed is a function of the memory type, memory configuration, and processor model.

HPE 8GB (1x8GB) Single Rank x8 DDR4-2666 CAS-19-19-19 Registered Memory Kit	815097-B21
HPE 16GB (1x16GB) Single Rank x4 DDR4-2666 CAS-19-19-19 Registered Memory Kit	815098-B21
HPE 16GB (1x16GB) Dual Rank x8 DDR4-2666 CAS-19-19-19 Registered Memory Kit	835955-B21
HPE 32GB (1x32GB) Dual Rank x4 DDR4-2666 CAS-19-19-19 Registered Memory Kit	815100-B21
HPE 64GB (1x64GB) Quad Rank x4 DDR4-2666 CAS-19-19-19 Load Reduced Memory Kit	815101-B21

Step 2c: Choose Power Supplies

Select one or two power supplies from below.

NOTE: Mixing of 2 different power supplies is NOT allowed.

HPE 500W Flex Slot Platinum Hot Plug Low Halogen Power Supply Kit	865408-B21
HPE 800W Flex Slot Titanium Hot Plug Low Halogen Power Supply Kit	865438-B21
HPE 800W Flex Slot Universal Hot Plug Low Halogen Power Supply Kit	865428-B21
HPE 800W Flex Slot Platinum Hot Plug Low Halogen Power Supply Kit	865414-B21
HPE 800W Flex Slot -48VDC Hot Plug Low Halogen Power Supply Kit	865434-B21
HPE 1600W Flex Slot Platinum Hot Plug Low Halogen Power Supply Kit	830272-B21

Step 3: Choose Additional Factory Integratable Options

One of the following from each list may be selected if desired at time of factory integration

HPE Unique Options

HPE DL38X Gen10 Slot 1/2 x16/x16 FIO Riser Kit	871674-B21
NOTE: Slot 1 or 2 in Primary location.	
NOTE: Supports Full Height and Full length cards.	
NOTE: Bus width x16, x16, Connector Width x16, x16.	
HPE DL38X Gen10 x16/x16 GPU Slot2/3 FIO Riser Kit	871676-B21
NOTE: Primary Riser, Connector in slot 2 & 3 for GPU support.	
NOTE: Supports Full Height and Full length cards.	
NOTE: Bus width x16, x16, Connector Width x16, x16.	
HPE 4 NVMe Box 1 Instr Spec FIO	878186-B21
HPE DL38X Gen10 x8/x8/x8 1-port 2 NVMe Slim SAS FIO Riser Kit	871673-B21

NOTE: Supports 3x 8 and 1-port for NVMe.

NOTE: Supports Full Height and half-length cards. **NOTE:** Bus width x8, x8, x8 Connector Width x8, x8, x8.

HPE DL38X Gen10 4-port 8 NVMe Slim SAS FIO Riser 867807-B21

NOTE: Riser supporting up to 8 NVMe drives in Primary location.

NOTE: Bus width x8, x8, x8 Connector Width x8, x8, x8.

Configuration Information - Factory Integrated Models

NOTE: This is a factory integrated only option.

NOTE: This will connect a 8SFF NVMe cage to only be connected to 4 drives of

the tertiary riser for max 20 NVMe support.

HPE 2 NVMe Instr Spec FIO 878189-B21

NOTE: This is a factory integrated only option.

NOTE: This will connect 2 SFF cage installed in the front of the chassis to NVMe.

HPE 6+2 NVMe Instr Spec FIO 878192-B21

NOTE: This is a factory integrated only option.

NOTE: Indicates the cage will also have an NVMe connection.

HPE 8SFF Front Remove SPEC Perf FIO 873763-B21

NOTE: This is a factory integrated only option.

NOTE: Will remove the Primary 8SFF cage in Box 3 of the 8SFF and replace with

a Box blank.

HPE Riser Remove SPEC FIO 873766-B21

NOTE: This is a factory integrated only option.

NOTE: Will remove the Primary shipping PCle riser.

HP Legacy FIO Mode Setting 758959-B22

NOTE: UEFI is the default, this FIO part can be used for CTO to enable Legacy

mode.

HPE Insight Software

HPE Insight Control including 1yr 24x7 Support ProLiant ML/DL/BL-bundle Single C6N36A

Server FIO LTU

HPE Insight Control including 1yr 24x7 Support ProLiant ML/DL/BL-bundle FIO E- C6N36ABE

LTU

HPE Converged Infrastructure Management Software

HPE OneView for ProLiant DL Server including 3yr 24x7 Support FIO Bundle E5Y43A

Physical 1-server LTU

HPE OneView w/o iLO including 3yr 24x7 Support 1-server FIO LTU P8B31A

Step 4: Choose additional options for Factory Integration from Core and Additional Options sections below

Core Options

NOTE: Some options may not be integrated at the factory. To ensure only valid configurations are ordered, Hewlett Packard Enterprise recommends the use of an HPE approved configurator. Contact your local sales representative for additional information. Note the **Cabling Matrix** can help to explain the cable routing for each option:

HPE Unique Options

HPE DL38X NVMe 8 Solid State Drive Express Bay Enablement Kit

826689-B21

NOTE: This option provides support for up to 8 NVMe drives, and can only be populated in Box 1, Box 2 and Box 3 of the SFF chassis only, note Box 1 can only be partially populated with four drives.

NOTE: The HPE DL380 Gen10 High Performance fan kit is required for NVMe support (867810-B21).

NOTE: The HPE DL38X Gen10 4-port 8 NVMe Slimline Riser (867807-B21) is requited to support this, with the exception of in Box 1 when the HPE DL38X Gen10 x8/x8/x8 1-port two NVMe Slimline Riser Kit (871673-B21) is required.

NOTE: There are limitations on GPU support with the NVMe bay installed.

HPE DL38X Gen10 Universal Media Bay Kit

826708-B21

NOTE: The HPE DL380 Gen10 Universal Media bay provides front Display Port and 2xUSB 2.0; plus support for 2x SFF front drives (826688-B21) or 2 NVME front drives (826687-B21, riser required) and ODD support (Not included); and can only be located in Box1 in either an 8 SFF or 8+8 SFF model.

NOTE: This is a SFF model option only.

HPE DL38X Gen10 Premium 6 SFF SAS/SATA + 2 NVMe or 8 SFF SAS/SATA Bay Kit

826690-B21

NOTE: This kit can be supported in Box 1, 2 or 3 and provides support for up to 8 SFF SAS/SATA or 6 SAS/SATA + 2 NVMe drives per Box.

NOTE: With NVMe drives a specific riser is required.

NOTE: When adding to Box 1 the addition of the High Performance Fan kit (867810-B21) is required.

HPE DL38X Gen10 High Performance Temperature Fan Kit

867810-B21

NOTE: This kit is required for specific **Ambient temperature environments**, coming in 2H2017.

NOTE: This kit is also required to support Passive GPUs.

NOTE: This is required for NVMe configurations.

NOTE: This kit provides maximum cooling for your Server.

NOTE: This kit is required when Box 1, 2 and 3 are populated.

HPE DL38X Gen10 2SFF HDD SAS/SATA Riser Kit

826688-B21

NOTE: 2 SFF in the rear is only supported with a 24 SFF model or 12 LFF model.

NOTE: In the rear this leaves 1x8 slot accessible.

NOTE: With NVMe drives a specific riser is required.

NOTE: If supporting NVMe drives the addition of the High Performance Fan kit (867810-

B21) is required.

HPE DL38X Gen10 2SFF Premium HDD Front NVMe/SAS/SATA Kit

826687-B21

NOTE: For 2 SFF front in the Universal Media Bay (826708-B21).

NOTE: Can be leveraged for rear 2 SFF drive support.

NOTE: Required an additional riser to support for NVMe drives.

HPE DL38X Gen10 8LFF Front 2SFF SAS/SATA HDD Kit

867805-B21

NOTE: Adds support for 2 SFF in front of 8 LFF chassis (868706-B21).

HPE DL38X Gen10 8LFF Front 2NVMe HDD Bay Kit

873781-B21

NOTE: Adds support for 2 NVMe in front of 8 LFF chassis (868706-B21), required

additional riser.

HPE DL38X Gen10 12Gb SAS Expander Card Kit with Cables

870549-B21

NOTE: SAS expander to enable 24 SFF field upgrade.

NOTE: Primary population in slot 2 or 3 of the primary riser.

Core Options	
HPE DL380 Gen10 SFF Systems Insight Display Kit	826703-B21
NOTE: Systems Insight Display no longer ships as standard but is available as a Factory	020700 B21
Integrated or field upgrade option.	
HPE DL38X Gen10 Rear Serial Cable Kit	873770-B21
HPE Processors	
Processor Option Kits	
HPE DL380 Gen10 Intel® Xeon-Platinum 8180M (2.5GHz/28-core/205W) Processor Kit	874752-B21
NOTE: Ships with Performance Heatsink.	
HPE DL380 Gen10 Intel® Xeon-Platinum 8180 (2.5GHz/28-core/205W) Processor Kit	871619-B21
NOTE: Ships with Performance Heatsink.	
HPE DL380 Gen10 Intel® Xeon-Platinum 8180 (2.5GHz/28-core/205W) Processor Kit	871619-B21
NOTE: Ships with Performance Heatsink.	
HPE DL380 Gen10 Intel® Xeon-Platinum 8176M (2.1GHz/28-core/165W) Processor Kit	874754-B21
NOTE: Ships with Performance Heatsink.	
HPE DL380 Gen10 Intel® Xeon-Platinum 8176 (2.1GHz/28-core/165W) Processor Kit	871618-B21
NOTE: Ships with Performance Heatsink.	
HPE DL380 Gen10 Intel® Xeon-Platinum 8170M (2.1GHz/26-core/165W) Processor Kit	874756-B21
NOTE: Ships with Performance Heatsink.	071017 D01
HPE DL380 Gen10 Intel® Xeon-Platinum 8170 (2.1GHz/26-core/165W) Processor Kit	871617-B21
NOTE: Ships with Performance Heatsink.	000000 D04
HPE DL380 Gen10 Intel® Xeon-Platinum 8168 (2.7GHz/24-core/205W) Processor Kit	869089-B21
NOTE: Ships with Performance Heatsink.	000000 004
HPE DL380 Gen10 Intel® Xeon-Platinum 8164 (2.0GHz/26-core/145W) Processor Kit	869088-B21
NOTE: Ships with Performance Heatsink.	074750 D04
HPE DL380 Gen10 Intel® Xeon-Platinum 8160M (2.1GHz/24-core/145W) Processor Kit NOTE: Ships with Performance Heatsink.	874758-B21
HPE DL380 Gen10 Intel® Xeon-Platinum 8160 (2.1GHz/24-core/150W) Processor Kit	869086-B21
NOTE: Ships with Performance Heatsink.	009000-D21
HPE DL380 Gen10 Intel® Xeon-Platinum 8158 (3.0GHz/12-core/150W) Processor Kit	869090-B21
NOTE: Ships with Performance Heatsink.	003030-B21
HPE DL380 Gen10 Intel® Xeon-Platinum 8156 (3.6GHz/4-core/105W) Processor Kit	871616-B21
HPE DL380 Gen10 Intel® Xeon-Platinum 8153 (2.0GHz/16-core/125W) Processor Kit	826890-B21
HPE DL380 Gen10 Intel® Xeon-Gold 6154 (3.0GHz/18-core/200W) Processor Kit	826888-B21
NOTE: Ships with Performance Heatsink.	020000 32 :
HPE DL380 Gen10 Intel® Xeon-Gold 6152 (2.1GHz/22-core/140W) Processor Kit	826886-B21
NOTE: Ships with Performance Heatsink.	0_0000
HPE DL380 Gen10 Intel® Xeon-Gold 6150 (2.7GHz/18-core/165W) Processor Kit	826884-B21
NOTE: Ships with Performance Heatsink.	
HPE DL380 Gen10 Intel® Xeon-Gold 6148 (2.4GHz/20-core/150W) Processor Kit	826882-B21
NOTE: Ships with Performance Heatsink.	
HPE DL380 Gen10 Intel® Xeon-Gold 6142M (2.6GHz/16-core/150W) Processor Kit	874760-B21
NOTE: Ships with Performance Heatsink.	
HPE DL380 Gen10 Intel® Xeon-Gold 6142 (2.6GHz/16-core/150W) Processor Kit	826880-B21
NOTE: Ships with Performance Heatsink.	
HPE DL380 Gen10 Intel® Xeon-Gold 6140M (2.3GHz/18-core/135W) Processor Kit	874762-B21
NOTE: Ships with Performance Heatsink.	
HPE DL380 Gen10 Intel® Xeon-Gold 6140 (2.3GHz/18-core/150W) Processor Kit	826878-B21
NOTE: Ships with Performance Heatsink.	
HPE DL380 Gen10 Intel® Xeon-Gold 6138 (3.2GHz/20-core/125W) Processor Kit	826876-B21

Core Options

HPE DL380 Gen10 Intel® Xeon-Gold 6136 (3.0GHz/12-core/150W) Processor Kit	826874-B21
NOTE: Ships with Performance Heatsink.	
HPE DL380 Gen10 Intel® Xeon-Gold 6134M (3.2GHz/8-core/130W) Processor Kit	873645-B21
NOTE: Ships with Performance Heatsink.	
HPE DL380 Gen10 Intel® Xeon-Gold 6134 (3.2GHz/8-core/130W) Processor Kit	826872-B21
NOTE: Ships with Performance Heatsink.	
HPE DL380 Gen10 Intel® Xeon-Gold 6132 (2.6GHz/14-core/140W) Processor Kit	826870-B21
NOTE: Ships with Performance Heatsink.	
HPE DL380 Gen10 Intel® Xeon-Gold 6130 (2.1GHz/16-core/120W) Processor Kit	826866-B21
HPE DL380 Gen10 Intel® Xeon-Gold 6128 (3.4GHz/6-core/115W) Processor Kit	826864-B21
NOTE: Ships with Performance Heatsink.	
HPE DL380 Gen10 Intel® Xeon-Gold 6126 (2.6GHz/12-core/120W) Processor Kit	826862-B21
HPE DL380 Gen10 Intel® Xeon-Gold 5122 (3.6GHz/4-core/105W) Processor Kit	826858-B21
NOTE: Ships with Performance Heatsink.	
HPE DL380 Gen10 Intel® Xeon-Gold 5120 (2.2GHz/14-core/105W) Processor Kit	826856-B21
HPE DL380 Gen10 Intel® Xeon-Gold 5118 (2.3GHz/12-core/105W) Processor Kit	826854-B21
HPE DL380 Gen10 Intel® Xeon-Gold 5115 (2.4GHz/10-core/85W) Processor Kit	876562-B21
HPE DL380 Gen10 Intel® Xeon-Silver 4116 (2.1GHz/12-core/85W) Processor Kit	826852-B21
HPE DL380 Gen10 Intel® Xeon-Silver 4114 (2.2GHz/10-core/85W) Processor Kit	826850-B21
HPE DL380 Gen10 Intel® Xeon-Silver 4112 (2.6GHz/4-core/85W) Processor Kit	873647-B21
HPE DL380 Gen10 Intel® Xeon-Silver 4110 (2.1GHz/8-core/85W) Processor Kit	826846-B21
HPE DL380 Gen10 Intel® Xeon-Silver 4108 (1.8GHz/8-core/85W) Processor Kit	826848-B21
HPE DL380 Gen10 Intel® Xeon-Bronze 3106 (1.7GHz/8-core/85W) Processor Kit	873643-B21
HPE DL380 Gen10 Intel® Xeon-Bronze 3104 (1.7GHz/6-core/85W) Processor Kit	873641-B21
NATE II CO. ALL D. C. ALL	

NOTE: Up to two processors supported. Performance Models include two processors.

NOTE: HT indicates that the processor model supports Intel® Hyper-Threading Technology.

NOTE: Turbo2: Intel® Turbo Boost Technology 2.0 provides more computing power when you need it with performance that adapts to spikes in your workload and delivers more performance upside than then previous generation turbo technology.

NOTE: DDR4 speed is the maximum memory speed of the processor. Actual memory speed may depend on the quantity and type of DIMMs installed.

NOTE: The xxxxxx-L21 is the first processor shipped, the xxxxxx-B21 is the 2nd processor and ships with 2 additional fans for factory of field installation.

NOTE: Maximum memory per socket depends on the processor selected.

NOTE: Processors above 130W use a High Performance Heatsink, along with the 8156, 6128 and 5122.

Memory Selection

To streamline the configuration process for HPE ProLiant Gen10 servers and to provide the best product availability, HPE recommends memory from the list located here:

http://www.hpe.com/products/recommend.

Best product availability is limited to US, Canada, and Latin America at this time.

HPE Memory

HPE 8GB (1x8GB) Single Rank x8 DDR4-2666 CAS-19-19-19 Registered Memory Kit	815097-B21
HPE 16GB (1x16GB) Single Rank x4 DDR4-2666 CAS-19-19-19 Registered Memory Kit	815098-B21
HPE 32GB (1x32GB) Dual Rank x4 DDR4-2666 CAS-19-19-19 Registered Memory Kit	815100-B21
HPE 64GB (1x64GB) Quad Rank x4 DDR4-2666 CAS-19-19-19 Load Reduced Memory	815101-B21
Kit	

HPE 16GB (1x16GB) Dual Rank x8 DDR4-2666 CAS-19-19-19 Registered Memory Kit

NOTE: Memory DIMM availability with a server platform is dependent upon completion of certification testing.

NOTE: The maximum memory speed is a function of the memory type, memory configuration, and processor model.

835955-B21

Core Options

HPE Optical Drives	
HP 9.5mm SATA DVD-ROM JackBlack Gen9 Optical Drive	726536-B21
NOTE: The Universal Media Bay (826708-B21) is required for this option on a SFF model.	
No support in 12 LFF or 24 SFF models.	
HP 9.5mm SATA DVD-RW JackBlack G9 Optical Drive	726537-B21
NOTE: The Universal Media Bay (826708-B21) is required for this option on a SFF model.	
No support in 12 LFF or 24 SFF models.	
HP Mobile USB Non Leaded System DVD RW Drive	701498-B21
NOTE: This is only supported on USB 3.0 ports.	
HPE Drives	
Enterprise - 12G SAS - SFF Drives	
HPE 300GB SAS 12G Enterprise 15K SFF (2.5in) SC 3yr Wty Digitally Signed Firmware	
HDD	870753-B21
HPE 300GB SAS 12G Enterprise 10K SFF (2.5in) SC 3yr Wty Digitally Signed Firmware	
HDD	872475-B21
HPE 600GB SAS 12G Enterprise 15K SFF (2.5in) SC 3yr Wty Digitally Signed Firmware	
HDD	870757-B21
HPE 600GB SAS 12G Enterprise 15K SFF (2.5in) SC 3yr Wty 512e Digitally Signed	
Firmware HDD	870763-B21
HPE 600GB SAS 12G Enterprise 10K SFF (2.5in) SC 3yr Wty Digitally Signed Firmware	070477 004
HDD	872477-B21
HPE 900GB SAS 12G Enterprise 15K SFF (2.5in) SC 3yr Wty Digitally Signed Firmware HDD	870759-B21
HPE 900GB SAS 12G Enterprise 15K SFF (2.5in) SC 3yr Wty 512e Digitally Signed	070739-BZ1
Firmware HDD	870765-B21
HPE 900GB SAS 12G Enterprise 10K SFF (2.5in) SC 3yr Wty HDD	785069-B21
HPE 1.2TB SAS 12G Enterprise 10K SFF (2.5in) SC 3yr Wty Digitally Signed Firmware	700000 521
HDD	872479-B21
HPE 1.8TB SAS 12G Enterprise 10K SFF (2.5in) SC 3yr Wty 512e Digitally Signed	
Firmware HDD	872481-B21
Midline - 12G SAS - SFF Drives	
HPE 1TB SAS 12G Midline 7.2K SFF (2.5in) SC 1yr Wty HDD	832514-B21
HPE 1TB SAS 12G Midline 7.2K SFF (2.5in) SC 1yr Wty 512e HDD	765464-B21
HPE 2TB SAS 12G Midline 7.2K SFF (2.5in) SC 1yr Wty 512e HDD	765466-B21
Midline - 12G SAS - LFF Drives	
HPE 1TB SAS 12G Midline 7.2K LFF (3.5in) SC 1yr Wty HDD	846524-B21
HPE 2TB SAS 12G Midline 7.2K LFF (3.5in) SC 1yr Wty HDD	818365-B21
HPE 2TB SAS 12G Midline 7.2K LFF (3.5in) SC 1yr Wty Digitally Signed Firmware HDD	872485-B21
HPE 3TB SAS 12G Midline 7.2K LFF (3.5in) SC 1yr Wty HDD	846528-B21
HPE 4TB SAS 12G Midline 7.2K LFF (3.5in) SC 1yr Wty HDD	818367-B21
HPE 4TB SAS 12G Midline 7.2K LFF (3.5in) SC 1yr Wty 512e HDD	861756-B21
HPE 4TB SAS 12G Midline 7.2K LFF (3.5in) SC 1yr Wty Digitally Signed Firmware HDD	872487-B21
HPE 6TB SAS 12G Midline 7.2K LFF (3.5in) SC 1yr Wty HDD	846514-B21
HPE 6TB SAS 12G Midline 7.2K LFF (3.5in) SC 1yr Wty 512e HDD	861754-B21
HPE 8TB SAS 12G Midline 7.2K LFF (3.5in) SC 1yr Wty 512e HDD	861590-B21
HPE 8TB SAS 12G Midline 7.2K LFF (3.5in) SC 1yr Wty 512e HDD	819201-B21
HPE 10TB SAS 12G Midline 7.2K LFF (3.5in) SC 1yr Wty 512e HDD	857644-B21
Midline - 6G SATA - SFF Drives	
HPE 1TB SATA 6G Midline 7.2K SFF (2.5in) SC 1yr Wty Digitally Signed Firmware HDD	655710-B21

Core Options

HPE 1TB SATA 6G Midline 7.2K SFF (2.5in) SC 1yr Wty 512e Digitally Signed Firmware HDD	765453-B21
HPE 2TB SATA 6G Midline 7.2K SFF (2.5in) SC 1yr Wty 512e Digitally Signed Firmware HDD	765455-B21
Midline - 6G SATA - LFF Drives	
HPE 1TB SATA 6G Midline 7.2K LFF (3.5in) SC 1yr Wty HDD	861691-B21
HPE 2TB SATA 6G Midline 7.2K LFF (3.5in) SC 1yr Wty HDD	861676-B21
HPE 2TB SATA 6G Midline 7.2K LFF (3.5in) SC 1yr Wty Digitally Signed Firmware HDD	872489-B21
HPE 3TB SATA 6G Midline 7.2K LFF (3.5in) SC 1yr Wty Digitally Signed Firmware HDD	861693-B21
HPE 4TB SATA 6G Midline 7.2K LFF (3.5in) SC 1yr Wty HDD	861678-B21
HPE 4TB SATA 6G Midline 7.2K LFF (3.5in) SC 1yr Wty 512e HDD	861752-B21
HPE 4TB SATA 6G Midline 7.2K LFF (3.5in) SC 1yr Wty Digitally Signed Firmware HDD	872491-B21
HPE 6TB SATA 6G Midline 7.2K LFF (3.5in) SC 1yr Wty Digitally Signed Firmware HDD	846510-B21
HPE 6TB SATA 6G Midline 7.2K LFF (3.5in) SC 1yr Wty 512e HDD	861750-B21
HPE 8TB SATA 6G Midline 7.2K LFF (3.5in) SC 1yr Wty 512e Digitally Signed Firmware	
HDD	819203-B21
HPE 8TB SATA 6G Midline 7.2K LFF (3.5in) SC 1yr Wty Helium 512e Digitally Signed	
Firmware HDD	861594-B21
HPE 10TB SATA 6G Midline 7.2K LFF (3.5in) SC 1yr Wty Helium 512e Digitally Signed	057040 D04
Firmware HDD	857648-B21

SSD Selection

To streamline the configuration process for HPE ProLiant Gen10 servers and to provide the best product availability, HPE recommends SSDs from the list located here:

http://www.hpe.com/products/recommend.

Best product availability is limited to US, Canada, and Latin America at this time.

To further assist with configuration, HPE also offers an SSD Selector Tool located here: http://ssd.hpe.com.

Write Intensive - 6G SATA - SFF - Solid State Drives

HPE 400GB SATA 6G Write Intensive SFF (2.5in) SC 3yr Wty Digitally Signed Firmware		
SSD	872355-B21	
HPE 400GB SATA 6G Write Intensive LFF (3.5in) SCC 3yr Wty Digitally Signed Firmware		
SSD	872357-B21	
HPE 800GB SATA 6G Write Intensive SFF (2.5in) SC 3yr Wty Digitally Signed Firmware	070050 D04	
SSD	872359-B21	
HPE 800GB SATA 6G Write Intensive LFF (3.5in) SCC 3yr Wty Digitally Signed Firmware SSD	872361-B21	
HPE 1.6TB SATA 6G Write Intensive SFF (2.5in) SC 3yr Wty Digitally Signed Firmware	0/2301-021	
SSD	872363-B21	
HPE 1.6TB SATA 6G Write Intensive LFF (3.5in) SCC 3yr Wty Digitally Signed Firmware	0.2000 52.	
SSD	872365-B21	
Vrite Intensive - PCIe/NVMe - SFF - Solid State Drives		
HPE 400GB NVMe x4 Lanes Write Intensive SFF (2.5in) SCN 3yr Wty SSD	736936-B21	
HPE 800GB NVMe x4 Lanes Write Intensive SFF (2.5in) SCN 3yr Wty SSD	736939-B21	
HPE 1.6TB NVMe x4 Lanes Write Intensive SFF (2.5in) SCN 3yr Wty SSD	764892-B21	
HPE 2TB NVMe x4 Lanes Write Intensive SFF(2.5in) SCN 3yr Wty SSD	764894-B21	
NOTE: An NIVME (926690 D21 or 972791 D21) or Dromium (926600 D21) drive open ore		

NOTE: An NVME (826689-B21 or 873781-B21) or Premium (826690-B21) drive cage are required to support these drives in conjunction with a NVMe riser kit.

NOTE: HPE has qualified the NVMe drive portfolio using the Operating System inbox

drivers, full detail on the HPE Solid State Drive QuickSpecs.

NOTE: With NVMe support only 1x Double Wide Graphics card is supported.

Read Intensive - 6G SATA - SFF - Solid State Drives

Core Options	
HPE 150GB SATA 6G Read Intensive SFF (2.5in) SC 3yr Wty Digitally Signed Firmware	
SSD	869374-B21
HPE 240GB SATA 6G Read Intensive SFF (2.5in) SC 3yr Wty Digitally Signed Firmware SSD	869376-B21
HPE 240GB SATA 6G Read Intensive SFF (2.5in) SC 3yr Wty Digitally Signed Firmware	009370-B21
SSD	868814-B21
HPE 480GB SATA 6G Read Intensive SFF (2.5in) SC 3yr Wty Digitally Signed Firmware	
SSD	869378-B21
HPE 480GB SATA 6G Read Intensive SFF (2.5in) SC 3yr Wty Digitally Signed Firmware SSD	868818-B21
HPE 960GB SATA 6G Read Intensive SFF (2.5in) SC 3yr Wty Digitally Signed Firmware	000010-B21
SSD	869384-B21
HPE 960GB SATA 6G Read Intensive SFF (2.5in) SC 3yr Wty Digitally Signed Firmware	
SSD	868822-B21
HPE 1.6TB SATA 6G Read Intensive SFF (2.5in) SC 3yr Wty Digitally Signed Firmware SSD	869386-B21
HPE 1.92TB SATA 6G Read Intensive SFF (2.5in) SC 3yr Wty Digitally Signed Firmware	000000 B21
SSD	868826-B21
HPE 3.8TB SATA 6G Read Intensive SFF (2.5in) SC 3yr Wty Digitally Signed Firmware	
SSD	868830-B21
Read Intensive - 6G SATA - LFF - Solid State Drives	
HPE 480GB SATA 6G Read Intensive LFF (3.5in) SCC 3yr Wty Digitally Signed Firmware SSD	869380-B21
HPE 1.6TB SATA 6G Read Intensive LFF (3.5in) SCC 3yr Wty Digitally Signed Firmware	000000 221
SSD	869388-B21
Read Intensive - 6G SATA - M.2 - Solid State Drives	
LIDE CACOD CATA CO.D. LL. C. M.C.COCC. Mr. COD	
HPE 340GB SATA 6G Read Intensive M.2 2280 3yr Wty SSD	777264-B21
HPE 340GB SATA 6G Read Intensive M.2 2280 3yr Wty SSD HPE 340GB SATA 6G Read Intensive 3yr Wty M.2 Kit	777264-B21 835563-B21
, ,	
HPE 340GB SATA 6G Read Intensive 3yr Wty M.2 Kit HPE 340GB SATA 6G Read Intensive 3yr Wty Dual M.2 Kit NOTE: M.2 drives go in the Primary Riser and use S100i SATA controller only.	835563-B21
HPE 340GB SATA 6G Read Intensive 3yr Wty M.2 Kit HPE 340GB SATA 6G Read Intensive 3yr Wty Dual M.2 Kit	835563-B21
HPE 340GB SATA 6G Read Intensive 3yr Wty M.2 Kit HPE 340GB SATA 6G Read Intensive 3yr Wty Dual M.2 Kit NOTE: M.2 drives go in the Primary Riser and use S100i SATA controller only.	835563-B21
HPE 340GB SATA 6G Read Intensive 3yr Wty M.2 Kit HPE 340GB SATA 6G Read Intensive 3yr Wty Dual M.2 Kit NOTE: M.2 drives go in the Primary Riser and use S100i SATA controller only. NOTE: M.2 supports Software RAID only. Read Intensive - 6G SATA - M.2 - uFF - Solid State Drives HPE 340GB SATA 6G Read Intensive UFF 3yr Wty Dual M.2 Kit	835563-B21
HPE 340GB SATA 6G Read Intensive 3yr Wty M.2 Kit HPE 340GB SATA 6G Read Intensive 3yr Wty Dual M.2 Kit NOTE: M.2 drives go in the Primary Riser and use S100i SATA controller only. NOTE: M.2 supports Software RAID only. Read Intensive - 6G SATA - M.2 - uFF - Solid State Drives HPE 340GB SATA 6G Read Intensive UFF 3yr Wty Dual M.2 Kit HPE 340GB SATA 6G Read Intensive UFF 3yr Wty M.2 Kit	835563-B21 835565-B21
HPE 340GB SATA 6G Read Intensive 3yr Wty M.2 Kit HPE 340GB SATA 6G Read Intensive 3yr Wty Dual M.2 Kit NOTE: M.2 drives go in the Primary Riser and use S100i SATA controller only. NOTE: M.2 supports Software RAID only. Read Intensive - 6G SATA - M.2 - uFF - Solid State Drives HPE 340GB SATA 6G Read Intensive UFF 3yr Wty Dual M.2 Kit HPE 340GB SATA 6G Read Intensive UFF 3yr Wty M.2 Kit NOTE: M.2 drives go in the Primary Riser and use S100i SATA controller only.	835563-B21 835565-B21 815605-B21
HPE 340GB SATA 6G Read Intensive 3yr Wty M.2 Kit HPE 340GB SATA 6G Read Intensive 3yr Wty Dual M.2 Kit NOTE: M.2 drives go in the Primary Riser and use S100i SATA controller only. NOTE: M.2 supports Software RAID only. Read Intensive - 6G SATA - M.2 - uFF - Solid State Drives HPE 340GB SATA 6G Read Intensive UFF 3yr Wty Dual M.2 Kit HPE 340GB SATA 6G Read Intensive UFF 3yr Wty M.2 Kit NOTE: M.2 drives go in the Primary Riser and use S100i SATA controller only. NOTE: M.2 supports Software RAID only.	835563-B21 835565-B21 815605-B21
HPE 340GB SATA 6G Read Intensive 3yr Wty M.2 Kit HPE 340GB SATA 6G Read Intensive 3yr Wty Dual M.2 Kit NOTE: M.2 drives go in the Primary Riser and use S100i SATA controller only. NOTE: M.2 supports Software RAID only. Read Intensive - 6G SATA - M.2 - uFF - Solid State Drives HPE 340GB SATA 6G Read Intensive UFF 3yr Wty Dual M.2 Kit HPE 340GB SATA 6G Read Intensive UFF 3yr Wty M.2 Kit NOTE: M.2 drives go in the Primary Riser and use S100i SATA controller only. NOTE: M.2 supports Software RAID only. Read Intensive - NVMe - SFF - Solid State Drives	835563-B21 835565-B21 815605-B21
HPE 340GB SATA 6G Read Intensive 3yr Wty M.2 Kit HPE 340GB SATA 6G Read Intensive 3yr Wty Dual M.2 Kit NOTE: M.2 drives go in the Primary Riser and use S100i SATA controller only. NOTE: M.2 supports Software RAID only. Read Intensive - 6G SATA - M.2 - uFF - Solid State Drives HPE 340GB SATA 6G Read Intensive UFF 3yr Wty Dual M.2 Kit HPE 340GB SATA 6G Read Intensive UFF 3yr Wty M.2 Kit NOTE: M.2 drives go in the Primary Riser and use S100i SATA controller only. NOTE: M.2 supports Software RAID only. Read Intensive - NVMe - SFF - Solid State Drives HPE 400GB NVMe x4 Lanes Read Intensive SFF (2.5in) SCN 3yr Wty SSD	835563-B21 835565-B21 815605-B21 815606-B21 764904-B21
HPE 340GB SATA 6G Read Intensive 3yr Wty M.2 Kit HPE 340GB SATA 6G Read Intensive 3yr Wty Dual M.2 Kit NOTE: M.2 drives go in the Primary Riser and use S100i SATA controller only. NOTE: M.2 supports Software RAID only. Read Intensive - 6G SATA - M.2 - uFF - Solid State Drives HPE 340GB SATA 6G Read Intensive UFF 3yr Wty Dual M.2 Kit HPE 340GB SATA 6G Read Intensive UFF 3yr Wty M.2 Kit NOTE: M.2 drives go in the Primary Riser and use S100i SATA controller only. NOTE: M.2 supports Software RAID only. Read Intensive - NVMe - SFF - Solid State Drives HPE 400GB NVMe x4 Lanes Read Intensive SFF (2.5in) SCN 3yr Wty SSD HPE 1.2TB NVMe x4 Lanes Read Intensive SFF (2.5in) SCN 3yr Wty SSD	835563-B21 835565-B21 815605-B21 815606-B21
HPE 340GB SATA 6G Read Intensive 3yr Wty M.2 Kit HPE 340GB SATA 6G Read Intensive 3yr Wty Dual M.2 Kit NOTE: M.2 drives go in the Primary Riser and use S100i SATA controller only. NOTE: M.2 supports Software RAID only. Read Intensive - 6G SATA - M.2 - uFF - Solid State Drives HPE 340GB SATA 6G Read Intensive UFF 3yr Wty Dual M.2 Kit HPE 340GB SATA 6G Read Intensive UFF 3yr Wty M.2 Kit NOTE: M.2 drives go in the Primary Riser and use S100i SATA controller only. NOTE: M.2 supports Software RAID only. Read Intensive - NVMe - SFF - Solid State Drives HPE 400GB NVMe x4 Lanes Read Intensive SFF (2.5in) SCN 3yr Wty SSD HPE 1.2TB NVMe x4 Lanes Read Intensive SFF (2.5in) SCN 3yr Wty SSD Mixed Use - 6G SATA - SFF - Solid State Drives	835563-B21 835565-B21 815605-B21 815606-B21 764904-B21
HPE 340GB SATA 6G Read Intensive 3yr Wty M.2 Kit HPE 340GB SATA 6G Read Intensive 3yr Wty Dual M.2 Kit NOTE: M.2 drives go in the Primary Riser and use S100i SATA controller only. NOTE: M.2 supports Software RAID only. Read Intensive - 6G SATA - M.2 - uFF - Solid State Drives HPE 340GB SATA 6G Read Intensive UFF 3yr Wty Dual M.2 Kit HPE 340GB SATA 6G Read Intensive UFF 3yr Wty M.2 Kit NOTE: M.2 drives go in the Primary Riser and use S100i SATA controller only. NOTE: M.2 supports Software RAID only. Read Intensive - NVMe - SFF - Solid State Drives HPE 400GB NVMe x4 Lanes Read Intensive SFF (2.5in) SCN 3yr Wty SSD HPE 1.2TB NVMe x4 Lanes Read Intensive SFF (2.5in) SCN 3yr Wty SSD Mixed Use - 6G SATA - SFF - Solid State Drives HPE 480GB SATA 6G Mixed Use SFF (2.5in) SC 3yr Wty Digitally Signed Firmware SSD	835563-B21 835565-B21 815605-B21 815606-B21 764904-B21
HPE 340GB SATA 6G Read Intensive 3yr Wty M.2 Kit HPE 340GB SATA 6G Read Intensive 3yr Wty Dual M.2 Kit NOTE: M.2 drives go in the Primary Riser and use S100i SATA controller only. NOTE: M.2 supports Software RAID only. Read Intensive - 6G SATA - M.2 - uFF - Solid State Drives HPE 340GB SATA 6G Read Intensive UFF 3yr Wty Dual M.2 Kit HPE 340GB SATA 6G Read Intensive UFF 3yr Wty M.2 Kit NOTE: M.2 drives go in the Primary Riser and use S100i SATA controller only. NOTE: M.2 supports Software RAID only. Read Intensive - NVMe - SFF - Solid State Drives HPE 400GB NVMe x4 Lanes Read Intensive SFF (2.5in) SCN 3yr Wty SSD HPE 1.2TB NVMe x4 Lanes Read Intensive SFF (2.5in) SCN 3yr Wty SSD Mixed Use - 6G SATA - SFF - Solid State Drives HPE 480GB SATA 6G Mixed Use SFF (2.5in) SC 3yr Wty Digitally Signed Firmware SSD HPE 480GB SATA 6G Mixed Use LFF (3.5in) SCC 3yr Wty Digitally Signed Firmware SSD	835563-B21 835565-B21 815605-B21 815606-B21 764904-B21 764906-B21
HPE 340GB SATA 6G Read Intensive 3yr Wty M.2 Kit HPE 340GB SATA 6G Read Intensive 3yr Wty Dual M.2 Kit NOTE: M.2 drives go in the Primary Riser and use S100i SATA controller only. NOTE: M.2 supports Software RAID only. Read Intensive - 6G SATA - M.2 - uFF - Solid State Drives HPE 340GB SATA 6G Read Intensive UFF 3yr Wty Dual M.2 Kit HPE 340GB SATA 6G Read Intensive UFF 3yr Wty M.2 Kit NOTE: M.2 drives go in the Primary Riser and use S100i SATA controller only. NOTE: M.2 supports Software RAID only. Read Intensive - NVMe - SFF - Solid State Drives HPE 400GB NVMe x4 Lanes Read Intensive SFF (2.5in) SCN 3yr Wty SSD HPE 1.2TB NVMe x4 Lanes Read Intensive SFF (2.5in) SCN 3yr Wty SSD Mixed Use - 6G SATA - SFF - Solid State Drives HPE 480GB SATA 6G Mixed Use SFF (2.5in) SC 3yr Wty Digitally Signed Firmware SSD	835563-B21 835565-B21 815605-B21 815606-B21 764904-B21 764906-B21 872344-B21
HPE 340GB SATA 6G Read Intensive 3yr Wty M.2 Kit HPE 340GB SATA 6G Read Intensive 3yr Wty Dual M.2 Kit NOTE: M.2 drives go in the Primary Riser and use S100i SATA controller only. NOTE: M.2 supports Software RAID only. Read Intensive - 6G SATA - M.2 - uFF - Solid State Drives HPE 340GB SATA 6G Read Intensive UFF 3yr Wty Dual M.2 Kit HPE 340GB SATA 6G Read Intensive UFF 3yr Wty M.2 Kit NOTE: M.2 drives go in the Primary Riser and use S100i SATA controller only. NOTE: M.2 supports Software RAID only. Read Intensive - NVMe - SFF - Solid State Drives HPE 400GB NVMe x4 Lanes Read Intensive SFF (2.5in) SCN 3yr Wty SSD HPE 1.2TB NVMe x4 Lanes Read Intensive SFF (2.5in) SCN 3yr Wty SSD Mixed Use - 6G SATA - SFF - Solid State Drives HPE 480GB SATA 6G Mixed Use SFF (2.5in) SC 3yr Wty Digitally Signed Firmware SSD HPE 960GB SATA 6G Mixed Use LFF (3.5in) SCC 3yr Wty Digitally Signed Firmware SSD HPE 960GB SATA 6G Mixed Use SFF (2.5in) SC 3yr Wty Digitally Signed Firmware SSD HPE 960GB SATA 6G Mixed Use SFF (2.5in) SC 3yr Wty Digitally Signed Firmware SSD	835563-B21 835565-B21 815605-B21 815606-B21 764904-B21 764906-B21 872344-B21 872346-B21 872350-B21 872348-B21
HPE 340GB SATA 6G Read Intensive 3yr Wty M.2 Kit HPE 340GB SATA 6G Read Intensive 3yr Wty Dual M.2 Kit NOTE: M.2 drives go in the Primary Riser and use S100i SATA controller only. NOTE: M.2 supports Software RAID only. Read Intensive - 6G SATA - M.2 - uFF - Solid State Drives HPE 340GB SATA 6G Read Intensive UFF 3yr Wty Dual M.2 Kit HPE 340GB SATA 6G Read Intensive UFF 3yr Wty M.2 Kit NOTE: M.2 drives go in the Primary Riser and use S100i SATA controller only. NOTE: M.2 supports Software RAID only. Read Intensive - NVMe - SFF - Solid State Drives HPE 400GB NVMe x4 Lanes Read Intensive SFF (2.5in) SCN 3yr Wty SSD HPE 1.2TB NVMe x4 Lanes Read Intensive SFF (2.5in) SCN 3yr Wty SSD Mixed Use - 6G SATA - SFF - Solid State Drives HPE 480GB SATA 6G Mixed Use SFF (2.5in) SC 3yr Wty Digitally Signed Firmware SSD HPE 480GB SATA 6G Mixed Use LFF (3.5in) SCC 3yr Wty Digitally Signed Firmware SSD HPE 960GB SATA 6G Mixed Use SFF (2.5in) SC 3yr Wty Digitally Signed Firmware SSD HPE 960GB SATA 6G Mixed Use SFF (2.5in) SC 3yr Wty Digitally Signed Firmware SSD HPE 960GB SATA 6G Mixed Use SFF (2.5in) SC 3yr Wty Digitally Signed Firmware SSD HPE 1.92TB SATA 6G Mixed Use SFF (2.5in) SC 3yr Wty Digitally Signed Firmware SSD	835563-B21 835565-B21 815605-B21 815606-B21 764904-B21 764906-B21 872344-B21 872346-B21 872350-B21
HPE 340GB SATA 6G Read Intensive 3yr Wty M.2 Kit HPE 340GB SATA 6G Read Intensive 3yr Wty Dual M.2 Kit NOTE: M.2 drives go in the Primary Riser and use S100i SATA controller only. NOTE: M.2 supports Software RAID only. Read Intensive - 6G SATA - M.2 - uFF - Solid State Drives HPE 340GB SATA 6G Read Intensive UFF 3yr Wty Dual M.2 Kit HPE 340GB SATA 6G Read Intensive UFF 3yr Wty M.2 Kit NOTE: M.2 drives go in the Primary Riser and use S100i SATA controller only. NOTE: M.2 supports Software RAID only. Read Intensive - NVMe - SFF - Solid State Drives HPE 400GB NVMe x4 Lanes Read Intensive SFF (2.5in) SCN 3yr Wty SSD HPE 1.2TB NVMe x4 Lanes Read Intensive SFF (2.5in) SCN 3yr Wty SSD Mixed Use - 6G SATA - SFF - Solid State Drives HPE 480GB SATA 6G Mixed Use SFF (2.5in) SCC 3yr Wty Digitally Signed Firmware SSD HPE 960GB SATA 6G Mixed Use LFF (3.5in) SCC 3yr Wty Digitally Signed Firmware SSD HPE 960GB SATA 6G Mixed Use SFF (2.5in) SC 3yr Wty Digitally Signed Firmware SSD HPE 960GB SATA 6G Mixed Use SFF (2.5in) SC 3yr Wty Digitally Signed Firmware SSD HPE 1.92TB SATA 6G Mixed Use SFF (2.5in) SC 3yr Wty Digitally Signed Firmware SSD Mixed Use - NVMe - SFF - Solid State Drives	835563-B21 835565-B21 815605-B21 815606-B21 764904-B21 764906-B21 872344-B21 872346-B21 872350-B21 872348-B21 872352-B21
HPE 340GB SATA 6G Read Intensive 3yr Wty M.2 Kit HPE 340GB SATA 6G Read Intensive 3yr Wty Dual M.2 Kit NOTE: M.2 drives go in the Primary Riser and use \$100i SATA controller only. NOTE: M.2 supports Software RAID only. Read Intensive - 6G SATA - M.2 - uFF - Solid State Drives HPE 340GB SATA 6G Read Intensive UFF 3yr Wty Dual M.2 Kit HPE 340GB SATA 6G Read Intensive UFF 3yr Wty M.2 Kit NOTE: M.2 drives go in the Primary Riser and use \$100i SATA controller only. NOTE: M.2 supports Software RAID only. Read Intensive - NVMe - SFF - Solid State Drives HPE 400GB NVMe x4 Lanes Read Intensive SFF (2.5in) SCN 3yr Wty SSD HPE 1.2TB NVMe x4 Lanes Read Intensive SFF (2.5in) SCN 3yr Wty SSD Mixed Use - 6G SATA - SFF - Solid State Drives HPE 480GB SATA 6G Mixed Use SFF (2.5in) SC 3yr Wty Digitally Signed Firmware SSD HPE 960GB SATA 6G Mixed Use LFF (3.5in) SCC 3yr Wty Digitally Signed Firmware SSD HPE 960GB SATA 6G Mixed Use SFF (2.5in) SC 3yr Wty Digitally Signed Firmware SSD HPE 960GB SATA 6G Mixed Use SFF (2.5in) SC 3yr Wty Digitally Signed Firmware SSD HPE 1.92TB SATA 6G Mixed Use SFF (2.5in) SC 3yr Wty Digitally Signed Firmware SSD Mixed Use - NVMe - SFF - Solid State Drives HPE 400GB NVMe x4 Lanes Mixed Use SFF (2.5in) SCN 3yr Wty SSD	835563-B21 835565-B21 815605-B21 815606-B21 764904-B21 764906-B21 872344-B21 872346-B21 872348-B21 872348-B21 872352-B21 765034-B21
HPE 340GB SATA 6G Read Intensive 3yr Wty M.2 Kit HPE 340GB SATA 6G Read Intensive 3yr Wty Dual M.2 Kit NOTE: M.2 drives go in the Primary Riser and use S100i SATA controller only. NOTE: M.2 supports Software RAID only. Read Intensive - 6G SATA - M.2 - uFF - Solid State Drives HPE 340GB SATA 6G Read Intensive UFF 3yr Wty Dual M.2 Kit HPE 340GB SATA 6G Read Intensive UFF 3yr Wty M.2 Kit NOTE: M.2 drives go in the Primary Riser and use S100i SATA controller only. NOTE: M.2 supports Software RAID only. Read Intensive - NVMe - SFF - Solid State Drives HPE 400GB NVMe x4 Lanes Read Intensive SFF (2.5in) SCN 3yr Wty SSD HPE 1.2TB NVMe x4 Lanes Read Intensive SFF (2.5in) SCN 3yr Wty SSD Mixed Use - 6G SATA - SFF - Solid State Drives HPE 480GB SATA 6G Mixed Use SFF (2.5in) SC 3yr Wty Digitally Signed Firmware SSD HPE 960GB SATA 6G Mixed Use LFF (3.5in) SCC 3yr Wty Digitally Signed Firmware SSD HPE 960GB SATA 6G Mixed Use SFF (2.5in) SC 3yr Wty Digitally Signed Firmware SSD HPE 960GB SATA 6G Mixed Use SFF (2.5in) SC 3yr Wty Digitally Signed Firmware SSD HPE 1.92TB SATA 6G Mixed Use SFF (2.5in) SC 3yr Wty Digitally Signed Firmware SSD Mixed Use - NVMe - SFF - Solid State Drives HPE 400GB NVMe x4 Lanes Mixed Use SFF (2.5in) SCN 3yr Wty SSD HPE 800GB NVMe x4 Lanes Mixed Use SFF (2.5in) SCN 3yr Wty SSD	835563-B21 835565-B21 815605-B21 815606-B21 764904-B21 764906-B21 872344-B21 872346-B21 872350-B21 872348-B21 872352-B21 765034-B21 765036-B21
HPE 340GB SATA 6G Read Intensive 3yr Wty M.2 Kit HPE 340GB SATA 6G Read Intensive 3yr Wty Dual M.2 Kit NOTE: M.2 drives go in the Primary Riser and use S100i SATA controller only. NOTE: M.2 supports Software RAID only. Read Intensive - 6G SATA - M.2 - uFF - Solid State Drives HPE 340GB SATA 6G Read Intensive UFF 3yr Wty Dual M.2 Kit HPE 340GB SATA 6G Read Intensive UFF 3yr Wty M.2 Kit NOTE: M.2 drives go in the Primary Riser and use S100i SATA controller only. NOTE: M.2 supports Software RAID only. Read Intensive - NVMe - SFF - Solid State Drives HPE 400GB NVMe x4 Lanes Read Intensive SFF (2.5in) SCN 3yr Wty SSD HPE 1.2TB NVMe x4 Lanes Read Intensive SFF (2.5in) SCN 3yr Wty SSD Mixed Use - 6G SATA - SFF - Solid State Drives HPE 480GB SATA 6G Mixed Use SFF (2.5in) SC 3yr Wty Digitally Signed Firmware SSD HPE 480GB SATA 6G Mixed Use LFF (3.5in) SCC 3yr Wty Digitally Signed Firmware SSD HPE 960GB SATA 6G Mixed Use LFF (3.5in) SC 3yr Wty Digitally Signed Firmware SSD HPE 960GB SATA 6G Mixed Use SFF (2.5in) SC 3yr Wty Digitally Signed Firmware SSD HPE 1.92TB SATA 6G Mixed Use SFF (2.5in) SC 3yr Wty Digitally Signed Firmware SSD HPE 1.92TB SATA 6G Mixed Use SFF (2.5in) SC 3yr Wty Digitally Signed Firmware SSD HPE 400GB NVMe x4 Lanes Mixed Use SFF (2.5in) SCN 3yr Wty SSD HPE 800GB NVMe x4 Lanes Mixed Use SFF (2.5in) SCN 3yr Wty SSD HPE 1.6TB NVMe x4 Lanes Mixed Use SFF (2.5in) SCN 3yr Wty SSD	835563-B21 835565-B21 815605-B21 815606-B21 764904-B21 764906-B21 872344-B21 872346-B21 872350-B21 872352-B21 765034-B21 765036-B21 765038-B21
HPE 340GB SATA 6G Read Intensive 3yr Wty M.2 Kit HPE 340GB SATA 6G Read Intensive 3yr Wty Dual M.2 Kit NOTE: M.2 drives go in the Primary Riser and use S100i SATA controller only. NOTE: M.2 supports Software RAID only. Read Intensive - 6G SATA - M.2 - uFF - Solid State Drives HPE 340GB SATA 6G Read Intensive UFF 3yr Wty Dual M.2 Kit HPE 340GB SATA 6G Read Intensive UFF 3yr Wty M.2 Kit NOTE: M.2 drives go in the Primary Riser and use S100i SATA controller only. NOTE: M.2 supports Software RAID only. Read Intensive - NVMe - SFF - Solid State Drives HPE 400GB NVMe x4 Lanes Read Intensive SFF (2.5in) SCN 3yr Wty SSD HPE 1.2TB NVMe x4 Lanes Read Intensive SFF (2.5in) SCN 3yr Wty SSD Mixed Use - 6G SATA - SFF - Solid State Drives HPE 480GB SATA 6G Mixed Use SFF (2.5in) SC 3yr Wty Digitally Signed Firmware SSD HPE 480GB SATA 6G Mixed Use LFF (3.5in) SC 3yr Wty Digitally Signed Firmware SSD HPE 960GB SATA 6G Mixed Use SFF (2.5in) SC 3yr Wty Digitally Signed Firmware SSD HPE 960GB SATA 6G Mixed Use SFF (2.5in) SC 3yr Wty Digitally Signed Firmware SSD HPE 1.92TB SATA 6G Mixed Use SFF (2.5in) SC 3yr Wty Digitally Signed Firmware SSD HPE 400GB NVMe x4 Lanes Mixed Use SFF (2.5in) SCN 3yr Wty SSD HPE 400GB NVMe x4 Lanes Mixed Use SFF (2.5in) SCN 3yr Wty SSD HPE 1.6TB NVMe x4 Lanes Mixed Use SFF (2.5in) SCN 3yr Wty SSD HPE 2TB NVMe x4 Lanes Mixed Use SFF (2.5in) SCN 3yr Wty SSD	835563-B21 835565-B21 815605-B21 815606-B21 764904-B21 764906-B21 872344-B21 872346-B21 872350-B21 872348-B21 872352-B21 765034-B21 765036-B21
HPE 340GB SATA 6G Read Intensive 3yr Wty M.2 Kit HPE 340GB SATA 6G Read Intensive 3yr Wty Dual M.2 Kit NOTE: M.2 drives go in the Primary Riser and use S100i SATA controller only. NOTE: M.2 supports Software RAID only. Read Intensive - 6G SATA - M.2 - uFF - Solid State Drives HPE 340GB SATA 6G Read Intensive UFF 3yr Wty Dual M.2 Kit HPE 340GB SATA 6G Read Intensive UFF 3yr Wty M.2 Kit NOTE: M.2 drives go in the Primary Riser and use S100i SATA controller only. NOTE: M.2 supports Software RAID only. Read Intensive - NVMe - SFF - Solid State Drives HPE 400GB NVMe x4 Lanes Read Intensive SFF (2.5in) SCN 3yr Wty SSD HPE 1.2TB NVMe x4 Lanes Read Intensive SFF (2.5in) SCN 3yr Wty SSD Mixed Use - 6G SATA - SFF - Solid State Drives HPE 480GB SATA 6G Mixed Use SFF (2.5in) SC 3yr Wty Digitally Signed Firmware SSD HPE 480GB SATA 6G Mixed Use LFF (3.5in) SCC 3yr Wty Digitally Signed Firmware SSD HPE 960GB SATA 6G Mixed Use LFF (3.5in) SC 3yr Wty Digitally Signed Firmware SSD HPE 960GB SATA 6G Mixed Use SFF (2.5in) SC 3yr Wty Digitally Signed Firmware SSD HPE 1.92TB SATA 6G Mixed Use SFF (2.5in) SC 3yr Wty Digitally Signed Firmware SSD HPE 1.92TB SATA 6G Mixed Use SFF (2.5in) SC 3yr Wty Digitally Signed Firmware SSD HPE 400GB NVMe x4 Lanes Mixed Use SFF (2.5in) SCN 3yr Wty SSD HPE 800GB NVMe x4 Lanes Mixed Use SFF (2.5in) SCN 3yr Wty SSD HPE 1.6TB NVMe x4 Lanes Mixed Use SFF (2.5in) SCN 3yr Wty SSD	835563-B21 835565-B21 815605-B21 815606-B21 764904-B21 764906-B21 872344-B21 872346-B21 872350-B21 872352-B21 765034-B21 765036-B21 765038-B21

Core Options

NOTE: HPE has qualified the NVMe drive portfolio using the Operating System inbox

drivers, full detail on the HPE Solid State Drive QuickSpecs.

NOTE: With NVMe support only 1x Double Wide Graphics card is supported.

NOTE: Not supported by HPE Smart Array controllers.

NOTE: NVMe drives require the addition of the High Performance Fan kit (867810-B21).

Hard Drive Blank Kits

HPE Large Form Factor Hard Drive Blank Kit

HPE Small Form Factor Hard Drive Blank Kit

666986-B21

666987-B21

Hard Drive Kits

HPE DL38X Gen10 3LFF Rear SAS/SATA Drive Kit 826685-B21

NOTE: This is supported in the LFF model only.

NOTE: 3 LFF rear drives will consume the 2nd riser expansion slot.

HPE DL38X Gen10 4LFF Midplane SAS/SATA HDD Kit

NOTE: Supported with both the 8 and 12 LFF model.

NOTE: Ships with low profile HeatSink for installation. Supporting processors below 125W.

NOTE: No support for the 8156, 6128 or the 5122 Processors.

NOTE: With this mid-tray only single-wide (8.5-inch cards with connections or less) cards are supported.

NOTE: This drive does support hot-swap drives.

NOTE: This requires High Performance Fans (867810-B21).

HPE DL38X Gen10 2SFF Premium HDD Front NVMe/SAS/SATA Kit

826687-B21

826686-B21

NOTE: Supports 2SFF SAS/SATA/NVMe in Universal Media bay (826708-B21).

NOTE: NVMe drives require the addition of the High Performance Fan kit (867810-B21).

NOTE: NVMe drives require the addition of an NVMe capable riser.

NOTE: Drive cage can be used in the rear of the chassis, but will not support NVMe drives

rear.

HPE DL38X Gen10 2SFF HDD SAS/SATA Riser Kit

826688-B21

NOTE: Supports 2 SFF rear in Riser1 or 2 location - max 2 supported SFF model.

NOTE: Supports 2 SFF rear in Riser1 or 2 location in LFF model. Note is 3 LFF rear option is selected maximum of one in riser 1 location.

HPE DL38X NVMe 8 Solid State Drive Express Bay Enablement Kit

826689-B21

NOTE: This option provides support for up to 8NVMe drives, and can be populated in all Boxes in the 8 SFF model.

NOTE: A maximum of 20 NVMe drives only are supported., this will mean partial population (4 drives) when the 3rd cage is populated in Box 1.

NOTE: This will require the HPE DL38X Gen10 4-port 8 NVMe Slimline Riser (867807-

NOTE: NVMe drives require the addition of the High Performance Fan kit (867810-B21).

HPE DL38X Gen10 Premium 6 SFF SAS/SATA + 2 NVMe or 8 SFF SAS/SATA Bay Kit

826690-B21

NOTE: This option provides supports up to 8 SAS/SATA SFF drives or a combination of 6 SAT/SATA and 2 NVMe drives in the same cage, and can be populated in all Boxes in the SFF model.

NOTE: For support of the 2 NVMe drives this will require the addition of the HPE DL38X Gen10 x8/x8/x8 1-port 2 NVMe Slimline Riser (867806-B21); or the HPE DL38X Gen10 2-port 4 NVMe Slim SAS Riser (867808-B21).

NOTE: NVMe drives require the addition of the High Performance Fan kit (867810-B21).

HPE DL38X Gen10 SFF Box1/2 Cage/Backplane Kit

826691-B21

NOTE: Supports 8 SAS/SAFA SFF drives in Box 1 or 2 to a max of 24 SFF SAS/SATA

HPE DL380 Gen10 LFF 1U SAS/SATA Kit

NOTE: For 2 SFF SAS/SATA in UMB on 8 LFF model only.

867805-B21

LIDE DI COVICIO ACCUSE E LA CANDARA LIDE DI LOS

HPE DL38X Gen10 8LFF Front 2NVMe HDD Bay Kit 873781-B21

Core Options

NOTE: Supports 2 NVMe in the Universal Media bay (included) on the 8 LFF model.

NOTE: For support of the 2 NVMe drives this will require the addition of the HPE DL38X

Gen10 x8/x8/x8 1-port 2 NVMe Slimline Riser (867806-B21); or the HPE DL38X Gen10 2-

port 4 NVMe Slim SAS Riser (867808-B21).

NOTE: NVMe drives require the addition of the High Performance Fan kit (867810-B21).

Media Bay Kits

HPE DL38X Gen10 Universal Media Bay Kit

826708-B21

NOTE: The Universal Media Bay offers front Display port 2x USB 2.0, plus ability to add

optional Optical drive, and 2 SFF, either SAS/SATA or NVMe.

NOTE: This is only compatible with the SFF model and can be populated in Box1 only.

HPE Networking

1 Gigabit Ethernet adapters

HPE Ethernet 1Gb 4-port 331T Adapter	647594-B21
HPE Ethernet 1Gb 2-port 332T Adapter	615732-B21
HPE Ethernet 1Gb 2-port 361T Adapter	652497-B21
HPE Ethernet 1Gb 4-port 366T Adapter	811546-B21
HPE Ethernet 10Gb 2-port 530T Adapter	656596-B21
HPE Ethernet 10Gb 2-port 535T Adapter	813661-B21

25 Gigabit Ethernet adapters

HPE Ethernet 4x25Gb 1-port 620QSFP28 Adapter	817762-B21
HPE Ethernet 10/25Gb 2-port 631SFP28 Adapter	817718-B21
HPE Ethernet 10/25Gb 2-port 640SFP28 Adapter	817753-B21

NOTE: The DL380 Gen10 ships with 4x 1 Gb Embedded.

NOTE: A minimum of two Gigabytes (2 GB) of server memory is required per each

adapter.

NOTE: Direct Attach Cable (DAC) for copper environments or fiber transceivers and cables for fiber-optic environments must be purchased separately. Please see the related NIC QuickSpecs for Technical Specifications and additional information:

http://www.hpe.com/us/en/product-catalog/servers/server-adapters.hits-12.html

FlexibleLOM adapters

HPE Ethernet 1Gb 4-port 366FLR Adapter	665240-B21
HPE Ethernet 10Gb 2-port 530SFP Adapter	652503-B21
HPE FlexFabric 10Gb 2-port 533FLR-T Adapter	700759-B21
HPE FlexFabric 10Gb 2-port 534FLR-SFP+ Adapter	700751-B21
HPE Ethernet 10Gb 2-port 535FLR-T Adapter	817721-B21
HPE FlexFabric 10Gb 4-port 536FLR-T Adapter	764302-B21
HPE Ethernet 10Gb 2-port 562FLR-SFP+ Adapter	727054-B21
HPE Ethernet 10Gb 2-port 562SFP+ Adapter	727055-B21
HPE Ethernet 10/25Gb 2-port 631FLR-SFP28 Adapter	817709-B21
HPE Ethernet 10/25Gb 2-port 640FLR-SFP28 Adapter	817749-B21

NOTE: The DL380 Gen10 chassis ships with 4x 1 Gb embedded.

NOTE: Only one FlexibleLOM can be added to the server. These options are upgradeable and can be changed from the original configuration after the server is shipped. **NOTE:** Direct Attach Cable (DAC) for copper environments or fiber transceivers and

cables for fiber-optic environments must be purchased separately. Please see the related

NIC QuickSpecs for Technical Specifications and additional information:

http://www.hpe.com/us/en/product-catalog/servers/server-adapters.hits-12.html

HPE InfiniBand

HPE InfiniBand FDR/Ethernet 10Gb/40Gb 2-port 544+QSFP Adapter

764284-B21

Core Options HPE InfiniBand FDR/Ethernet 10Gb/40Gb 2-port 544+FLR-QSFP Adapter HPE InfiniBand EDR/Ethernet 100Gb 1-port 840QSFP28 Adapter HPE InfiniBand EDR/Ethernet 100Gb 2-port 840QSFP28 Adapter	764285-B21 825110-B21 825111-B21
HPE I/O Expansion Options	
NOTE: The Primary Riser shipping default in the chassis is a x8 FH, HL, x16 FH, FL and	
x8 FH, HL with m.2 support.	
NOTE: For a Secondary/Tertiary riser the second processor is required.	
HPE DL38X Gen10 x16/x16 Riser Kit	826694-B21
NOTE: Slot 1 or 2 in Primary or Secondary location.	
NOTE: Supports Full Height and Full length cards.	
NOTE: Bus width x16, x16, Connector Width x16, x16.	
HPE DL Gen10 x8/x16/x8 Riser Kit	870548-B21
NOTE: Slot 1 or 2 in Primary or Secondary location.	
NOTE: No M.2 support on this riser.	
NOTE: Supports Full Height, Half- length cards; Full Height, Full-length cards and Full	
Height, Half- length cards.	
NOTE: Bus width x8, x16, x8, Connector Width x8, x16, x8. HPE DL Gen10 x16/x16 GPU Riser Kit	826704-B21
	0207U4-DZ1
NOTE: Primary or Secondary Riser, Connector in slot 2 & 3 for GPU support. NOTE: Supports Full Height and Full length cards.	
NOTE: Bus width x16, x16, Connector Width x16, x16.	
HPE DL38X Gen10 2SFF HDD SAS/SATA Riser Kit	826688-B21
NOTE: Premium bay supporting SFF SAS/SATA and NVMe.	020000-D21
NOTE: Available in Primary or Secondary Riser location.	
NOTE: Will leave 1 x16 Connector available in bottom slot.	
HPE DL38X Gen10 x8/x8/x8 1-port 2 NVMe Slim SAS Riser	867806-B21
NOTE: Supports NVMe drives in Primary or Secondary location.	007000 B21
NOTE: Supports Full Height and half-length cards.	
NOTE: Bus width x8, x8, x8 Connector Width x8, x8, x8.	
HPE DL38X Gen10 2-port 4 NVMe Slim SAS Riser	867808-B21
NOTE: Supports up to 4 NVMe drives in Tertiary location.	
NOTE: Bus width x8, x8 Connector Width x8, x8.	
HPE DL38X Gen10 4-port 8 NVMe Slim SAS Secondary Riser	873732-B21
NOTE: Riser supporting up to 8 NVMe drives in Secondary location.	
NOTE: Bus width x8, x8, x8, x8 Connector Width x8, x8, x8, x8.	
HPE DL38X Gen10 2 x8 PCIe Tertiary Riser Kit	875780-B21
NOTE: Supports 2x 8 slots in the Tertiary location.	
HPE DL38X Gen10 x16 Tertiary Riser Kit	826700-B21
NOTE: Supports 1x 16 slot in the Tertiary location.	
NOTE: Supports Full Height and full-length card.	
NOTE: Bus width x16 Connector Width x16.	
HPE Power Supplies	
HPE 500W Flex Slot Platinum Hot Plug Low Halogen Power Supply Kit	865408-B21
NOTE: Flex Slot Platinum power supplies support power efficiency of up to 94% and	
include a standard	
C-14 power inlet connector.	
HPE 800W Flex Slot Titanium Hot Plug Low Halogen Power Supply Kit	865438-B21

Core Options

NOTE: Flex Slot Titanium power supplies support power efficiency of up to 96% and include a standard

C-14 power inlet connector.

HPE 800W Flex Slot Universal Hot Plug Low Halogen Power Supply Kit

865428-B21

NOTE: Flex Slot universal power supplies support power efficiency of up to 94% and support both 277VAC/380VDC power inputs.

HPE 800W Flex Slot Platinum Hot Plug Low Halogen Power Supply Kit

865414-B21

NOTE: Flex Slot Platinum power supplies support power efficiency of up to 94% and

include a standard

C-14 power inlet connector.

HPE 800W Flex Slot -48VDC Hot Plug Low Halogen Power Supply Kit

865434-B21

NOTE: Flex Slot -48VDC power supplies support power efficiency of up to 94%.

HPE 1600W Flex Slot Platinum Hot Plug Low Halogen Power Supply Kit

830272-B21

NOTE: Flex Slot Platinum Plus power supplies support power efficiency of up to 94% and include a C-14 power inlet connector that can support HPE Power Discovery Services

(blue connector).

GPGPU	Informatio	on						1 200	f:	-4! - u-		
					DL380 configuration							
Part number	Card	Qty support	Processor support	PCIe speed	8SFF	8LFF	16 SFF +UMB with 2 SFF	16 SFF + 8 NVMe	24 SFF	24 SFF+2 SFF rear	12 LFF	12 LFF+2 SFF rear
Q0J62A	NVIDIA Tesla M10 4 GB Module ²	2	All	Gen2/3	35C	35C	35C	25C ¹	35C	35C	30C	30C ¹
Q0V79A	NVIDIA Tesla P4 8 GB Module	5	All	Gen3	35C	35C	35C	35C ¹	35C	35C ¹	35C	35C ¹
Q0V80A	HPE NVIDIA Tesla P40 24 GB Module	3	All	Gen3	35C	35C	25C	25C ¹	25C	25C ¹	20C	20C ¹
Q0E21A	NVIDIA Tesla P100 PCIe 16 GB Module	2	All	Gen3	30C	25C	30C	25C ¹	25C	25C ¹	20C	20C ¹
Q0V77A	NVIDIA Quadro P2000 GPU Module	5	All	Gen3	35C	35C	35C	35C ¹	35C	35C ¹	35C	35C ¹
Q0V78A	NVIDIA Quadro P4000 GPU Module	5	All	Gen3	35C	35C	35C	35C ¹	35C	35C ¹	35C	35C ¹

Core Options

Q0V76A	NVIDIA Quadro P6000 PCIe GPU Adapter	2	All	Gen3	35C	35C	35C	25C ¹	35C	35C ¹	35C	35C ¹	
--------	---	---	-----	------	-----	-----	-----	------------------	-----	------------------	-----	------------------	--

NOTE: 1x 1400W PS recommended, but this card will work with 1x800W PS (per GPU). However check the

power usage via the HPE Power Advisor Tool located at http://www.hpe.com/info/hppoweradvisor.

NOTE: Performance fans (867810-B21) are required for all GPU installations (Note theseship as standard with the 24SFF and 12LFF models).

NOTE: Mixing of GPUs is not supported.

NOTE: With the Standard Primary Riser the top x8 PCle Slot connector will not be accessible with the installation of a doublewide GPU.

NOTE: The P100, M10, P6000 and P40 cards are not supported with Processors over 160W.

NOTE: Only 2 SFF rear drives supported over Power Supply as would require Riser 1 and Riser 2 for GPU support.

NOTE: 4 LFF mid-tray will not support DW cards.

NOTE: 1 Invalid configuration or no HW support may apply to multiple GPUs installed. HW limitation may

not be a thermal limitation.

Q0V77A
Q0V78A
Q0V76A

NOTE: This required the HPE DL380 Gen10 8P Cable Kit 871828-B21. NVIDIA Tesla M10 Quad GPU Module

NOTE: This required the HPE DL380 Gen10 8P Cable Kit 871828-B21.

NOTE: Only 2x M10 can be supported (on any x16 slot 2, 5 or 7) due to system running out

of PCIe lanes.

HPE NVIDIA Tesla P4 8GB Module
HPE NVIDIA Tesla P40 24GB Module

NOTE: This required the HPE DL380 Gen10 8P Keyed Cable Kit 871829-B21.

HPE NVIDIA Tesla P100 PCIE 16GB Module

NOTE: This required the HPE DL380 Gen10 8P Keyed Cable Kit 871829-B21.

Graphics Cable Kits

HPE GPU 6px6p Y-Power Cable Kit	874212-B21
HPE DL380 Gen10 8-pin Cable Kit	871828-B21
HPE DL380 Gen10 8-pin Keyed Cable Kit	871829-B21
HPE DL380 Gen10 8x 6-pin Cable Kit	871830-B21

HPE Cooling Options

HPE DL38X Gen10 High Performance Temperature Fan Kit

NOTE: This kit is required for specific **Ambient temperature environments**, coming in

2H2017.

NOTE: High Performance fan kit consists of 6 fans, these will need to replace all the standard fans in the unit, and fill all 6 fan cages.

NOTE: The 12 LFF and 24 SFF models (including field upgrades to 24 SFF) will already

include 6 High Performance fan kits.

NOTE: The High Performance fan kit is needed to support certain Passive GPGPU

(Graphics cards) configurations; or ASHRAE operating environments.

NOTE: For elevated ambient temperature support please see:

http://www.hpe.com/servers/ashrae.

Q0J62A

Q0V79A

Q0V80A

Q0E21A

867810-B21

Additional Options

NOTE: Some options may not be integrated at the factory. To ensure only valid configurations are ordered, Hewlett Packard Enterprise recommends the use of an HPE approved configurator. Contact your local sales representative for additional information.

HPE Insight Software

HPE Insight Control

HPE Insight Control including 1yr 24x7 Technical Support and Updates 1-server LTU C6N27A C6N28ABE HPE Insight Control including 1yr 24x7 TSU E-LTU C6N31A HPE Insight Management Media Kit

NOTE: Electronic and Flexible-Quantity licenses can be used to purchase multiple licenses with a single activation key.

NOTE: Customer will receive a license entitlement certificate. The license entitlement certificate must be redeemed online or via fax in order to obtain the license activation kev(s). Includes one year of 24 x 7 HPE Software Technical Support and Update Service. NOTE: Licenses ship without media. The HPE Insight Control Media Kit can be ordered separately, or can be downloaded at: https://www.hpe.com/info/insightmanagement. NOTE: For additional license options please see the HPE Insight Control QuickSpecs.

NOTE: For additional license options please see the QuickSpecs at:

https://www.hpe.com/h20195/v2/GetHTML.aspx?docname=c04123391.

Embedded Management

Licensed Features

		 _	_	_		_	
	\mathbf{n}	 $\overline{}$				nced	ı
н	-	 	4	n۱	/ar	חמחר	ı

HPE iLO Advanced	
HPE iLO Advanced including 1yr 24x7 Technical Support and Updates E-LTU	E6U59ABE
HPE iLO Advanced including 1yr 24x7 Technical Support and Updates 1-server LTU	512485-B21
HPE iLO Advanced including 1yr 24x7 Technical Support and Updates Flexible Quantity LTU	512486-B21
HPE iLO Advanced including 1yr 24x7 Technical Support and Updates Tracking LTU	512487-B21
HPE iLO Advanced including 3yr 24x7 Technical Support and Updates E-LTU	E6U64ABE
HPE iLO Advanced including 3yr 24x7 Tech Support and Updates 1-server LTU	BD505A
HPE iLO Advanced including 3yr 24x7 Tech Support and Updates Flexible Quantity LTU	BD506A
HPE iLO Advanced including 3yr 24x7 Tech Support and Updates Tracking LTU	BD507A
HPE iLO Advanced Security	
HPE iLO Advanced Premium Security Edition License with 1yr Support on Licensed Features	Q7E31A
HPE iLO Advanced Premium Security Flex Qty License with 1yr Support on Licensed Features	Q7E32A
HPE iLO Advanced Premium Security Edition Electronic License with 1yr Support on Licensed Features	Q7E32AAE
HPE iLO Advanced Premium Security AKA Tracking License with 1yr Support on Licensed Features	Q7E35A
HPE iLO Adv Security Upg Elc Lic 3yr Sup	Q7E12AAE
HPE iLO Advanced Premium Security Edition License with 3yr Support on Licensed Features	Q7E33A
HPE iLO Advanced Premium Security Flex Qty License with 3yr Support on Licensed Features	Q7E34A
HPE iLO Advanced Premium Security Edition Electronic License with 3yr Support on Licensed Features	Q7E34AAE
HPE iLO Advanced Premium Security AKA Tracking License with 1yr Support on	Q7E36A



Additional Options

HPE OneView Physical Media Kit LTU	E5Y37 <i>F</i>
HPE OneView including 3yr 24x7 Support Physical 1-server LTU	E5Y34/
HPE OneView including 3yr 24x7 Support Track 1-server LTU	E5Y36A
HPE OneView including 3yr 24x7 Support Flexible Quantity E-LTU	E5Y35AAE
HPE OneView Upgrade from Insight Management 3yr 24x7 Support 1-server LTU	F6Q91/
HPE OneView w/o iLO including 3yr 24x7 Support 1-server LTU	P8B24/
HPE OneView w/o iLO including 3yr 24x7 Support Track 1-server LTU	P8B25/
HPE OneView w/o iLO Advance including 3yr 24x7 Support Track 1-server LTU	E5Y40 <i>A</i>
HPE OneView w/o iLO including 3yr 24x7 Support Flexible Quantity E-LTU	P8B26AAE
NOTE: Full licenses of HPE OneView Advanced also provide the right-to-use HPE Insight Control without additional charge.	
NOTE: Server provisioning (via 'HPE Insight Control server provisioning') is licensed as part of HPE OneView Advanced and provides multi-server OS and driver provisioning. Media kit #BD883A can be ordered for a physical copy of this software (USB flash drive).	
NOTE: Licenses ship without media. The HPE OneView Media Kit can be ordered separately, or can be downloaded.	

HP

HPE 800GB NVMe Write Intensive HH/HL PCIe Workload Accelerator	803195-B21
HPE 1.6TB NVMe Write Intensive HH/HL PCIe Workload Accelerator	803197-B21
HPE 800GB NVMe Mixed Use HH/HL PCIe Workload Accelerator	803200-B21
HPE 1.6TB NVMe Mixed Use HH/HL PCIe Workload Accelerator	803202-B21
HPE 2.0TB NVMe Mixed Use HH/HL PCIe Workload Accelerator	803204-B21

HPE Security

HPE Gen10 20 Bezel Kit	867809-B21
HPE Bezel Lock Kit	875519-B21
HPE Gen10 Chassis Intrusion Detection Kit	867824-B21

NOTE: This provides a physical connection from the chassis board and hood and detects any physical intrusion into the chassis, providing security during the entire supply chain process of shipping, receiving, distribution, and operation.

HPE Trusted Platform Module 2.0 Kit 872108-B21

NOTE: HPE Trusted Platform Module 2.0 option works with Gen10 servers with UEFI Mode not Legacy Mode. It is not compatible with HPE ProLiant Gen8 servers or earlier generation variants.

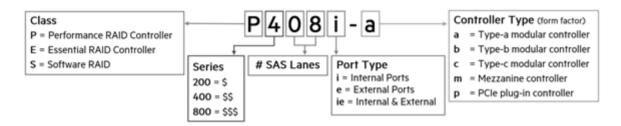
NOTE: HPE server systems can have a TPM module (of any type) installed only once. It cannot be replaced with any other TPM module.

NOTE: There is a FIO setting to allow this TPM module to operate in a TPM 1.2 mode (872108-B21).

Additional Options

HPE Smart Array Controllers

The Gen10 controller naming framework has been updated to simplify identification as depicted below. For a more detailed breakout of the available Gen10 Smart Array controllers visit the HPE Smart Array Gen10 Controllers Data Sheet.



Performance RAID Controllers

NOTE: All performance RAID controllers are supported by the HPE Smart Storage Battery (875241-B21), which supports multiple devices and is sold separately.

HPE Smart Array P816i-a SR Gen10 (16 Internal Lanes/4GB Cache/SmartCache) 12G 804338-B21 SAS Modular Controller

NOTE: Does not occupy a PCIe expansion slot and includes SmartCache license.

NOTE: The P816i-a cable ships in the 12LFF chassis only (868705-B21).

HPE Smart Array P408i-a SR Gen10 (8 Internal Lanes/2GB Cache) 12G SAS Modular 804331-B21 Controller

NOTE: Does not occupy a PCle expansion slot.

HPE Smart Array P408i-p SR Gen10 (8 Internal Lanes/2GB Cache) 12G SAS PCIe Plugin Controller 830824-B21

HPE Smart Array P408e-p SR Gen10 (8 External Lanes/4GB Cache) 12G SAS PCIe 804405-B21 Plug-in Controller

Essential RAID Controllers

HPE Smart Array E208i-a SR Gen10 (8 Internal Lanes/No Cache) 12G SAS Modular 804326-B21

NOTE: Does not occupy a PCIe expansion slot.

HPE Smart Array E208i-p SR Gen10 (8 Internal Lanes/No Cache) 12G SAS PCIe Plug-in 804394-B21

HPE Smart Array E208e-p SR Gen10 (8 External Lanes/No Cache) 12G SAS PCIe Plugin Controller 804398-B21

HPE Cable Options

HPE DL380 SFF Smart Array HBA H200/P400 Series SAS Cable Kit

HPE DL380 Gen10 Mini SAS 3POS Cable Kit

HPE DL38X Gen10 2 Drive NVMe Slim SAS Cable Kit

826709-B21

871827-B21

NOTE: For details on cabling options, additional information available here: Cabling

Matrix.

Optional Software

HPE Smart Array Secure Encryption/Data at Rest Encryption/per Server Entitlement E-	Q2F26AAE
LTU	
HPE SmartCache No Media 24x7 Technical Support 1-server LTU	D7S26A
HPE SmartCache No Media 24x7 Technical Support Flexible LTU	D7S27A
HPE SmartCache No Media 24x7 Technical Support E-LTU	D7S27AAE

Additional Options

NOTE: SmartCache is offered on HPE Smart Array performance RAID controllers and comes standard (no licensing is required) if the HPE Smart Array P816i-a SR Gen10 Controller is installed in the server.

Optional Upgrades

HPE 96W Smart Storage Battery (up to 20 Devices/145mm Cable) Kit

875241-B21

NOTE: Provides backup power for multiple HPE Smart Array controllers or other devices. Is required with performance RAID controllers.

HPE Tape Backup

NOTE: For the complete range of tape drives, autoloaders, libraries and media see: https://www.hpe.com/us/en/storage/storeever-tape-storage.html. For hardware and software compatibility of Hewlett Packard Enterprise tape backup products http://www.hpe.com/storage/BURAcompatibility.

HPE Storage Options

Emulex Fibre Channel HBAs

HPE StoreFabric SN1200E 16Gb Single Port Fibre Channel Host Bus Adapter	Q0L13A
HPE StoreFabric SN1200E 16Gb Dual Port Fibre Channel Host Bus Adapter	Q0L14A
HPE StoreFabric SN1600E 32Gb Single Port Fibre Channel Host Bus Adapter	Q0L11A
HPE StoreFabric SN1600E 32Gb Dual Port Fibre Channel Host Bus Adapter	Q0L12A
QLogic Fibre Channel HBAs	
HPE StoreFabric SN1100Q 16Gb Single Port Fibre Channel Host Bus Adapter	P9D93A
HPE StoreFabric SN1100Q 16Gb Dual Port Fibre Channel Host Bus Adapter	P9D94A
HPE StoreFabric SN1600Q 32Gb Single Port Fibre Channel Host Bus Adapter	P9M75A
HPE StoreFabric SN1600Q 32Gb Dual Port Fibre Channel Host Bus Adapter	P9M76A
Converged Network Adapters	
HPE StoreFabric CN1100R Dual Port Converged Network Adapter	QW990A
HPE StoreFabric CN1100R 10GBASE-T Dual Port Converged Network Adapter	N3U52A
HPE StoreFabric CN1200E 10Gb Converged Network Adapter	E7Y06A
HPE StoreFabric CN1200E 10GBASE-T Dual Port Converged Network Adapter	N3U51A
NOTE: For the complete listing of Fibre Channel Host Bus Adapters for Windows 2000, W	indows Server

HPE Racks

adapters.hits-12.html

NOTE: Please see the **HPE Advanced Series Racks QuickSpecs** for information on additional racks options and rack specifications.

2003 and Linux, please see: https://www.hpe.com/us/en/product-catalog/storage/storage-

NOTE: Please see the **HPE Enterprise Series Racks QuickSpecs** for information on additional racks options and rack specifications.

NOTE: Please see the **HPE Standard Series Racks QuickSpecs** for information on additional racks options and rack specifications.

HPE Power Distribution Units (PDUs)

NOTE: Please see the **HPE Basic Power Distribution Units (PDU) QuickSpecs** for information on these products and their specifications.

NOTE: Please see the **HPE Metered Power Distribution Units (PDU) QuickSpecs** for information on these products and their specifications.

Additional Options

NOTE: Please see the **HPE Intelligent Power Distribution Unit (PDU) QuickSpecs** for information on these products and their specifications.

NOTE: Please see the HPE Metered and Switched Power Distribution Units (PDU)

QuickSpecs for information on these products and their specifications.

HPE Uninterruptible Power Systems (UPS)

NOTE: To learn more, please visit the HPE Uninterruptible Power Systems (UPS) web

NOTE: Please see the HPE DirectFlow Three Phase Uninterruptible Power System

QuickSpecs for information on these products and their specifications.

NOTE: Please see the **HPE Line Interactive Single Phase UPS QuickSpecs** for information on these products and their specifications.

HPE Rack Options

NOTE: Please see the **HPE KVM Switches web page** for information on these products and their specifications.

Rail Kits

NOTE: Ball bearing and Easy Install rail kits contain telescoping rails which allow for in-rack serviceability.

NOTE: To assist in the installation of the server into the rack an optional installation tool is available by contacting your local services representative (695539-001).

CAUTION: Hewlett Packard Enterprise recommends that a minimum of two people are required for all Rack Server installations. Please refer to your installation instructions for proper tools and number of people to use for any installation.

proper tools and number of people to use for any installation.	
HP 2U Small Form Factor Easy Install Rail Kit	733660-B21
NOTE: Does not include CMA (733664-B21).	
HP 2U Large Form Factor Easy Install Rail Kit	733662-B21
NOTE: Does not include CMA (733664-B21).	
HP 2U Cable Management Arm for Easy Install Rail Kit	733664-B21
HPE 2U Small Form Factor Ball Bearing Rail Kit	720863-B21
NOTE: Does not include CMA (720865-B21).	
HPE 2U Large Form Factor Ball Bearing Rail Kit	720864-B21
NOTE: Does not include CMA (720865-B21).	
HPE 2U Cable Management Arm for Ball Bearing Rail Kit	720865-B21
HPE Other Options	
HPE Rack LED Light Kit	BW939A
HP Kit LCD 1.83m Latch Display Port Cable	G7T29A

HPE USB and SD Options

HPE Enterprise Mainstream Flash Media Kits for Memory Cards

HPE 32GB microSD Mainstream Flash Media Kit	700139-B21
HPE 8GB microSD Enterprise Mainstream Flash Media Kit	726116-B21
HP 8GB USB Enterprise Mainstream Flash Media Drive Key Kit	737953-B21
HP Dual 8GB microSD Enterprise Midline USB Kit	741279-B21



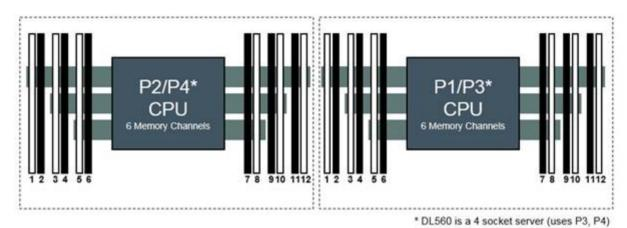
Additional Options

Memory

Memory Population guidelines

HPE Gen10 DL360 / DL380 / DL560* Servers

2 Slots per Channel



Front of Server

HPE				Ger opu					r Cl	PU		
1 DIMM								8				
2 DMMs	-							8		10		
3 DIMMs								В		10		12
4 DRAMS			3		5			В		10		Г
5 DMMs *			3		5			8		:0		12
6 DMMs	4		3		5			8		:0		12
7 DMMs "	1		3		δ		7	8		10		:2
BDMMs			3	4	6	6	7	В	9	10		
9 DRAMS *	1		3		5		7	В	9	10	11	12
10 DMMs *	1		3	4	5	6	7	8	9	18		12
11 DMMs *	1		3	4	5	6	7	8	9	:0	11	12
12 DIMMs	1	2	3	4	δ	6	7	8	9	10	11	12

General Memory Population Rules and Guidelines:

- . Install DIMMs only if the corresponding processor is installed.
- . If only one processor is installed in a two-processor system, only half of the DIMM slots are available.
- . To maximize performance, it is recommended to balance the total memory capacity between all installed processors.
- . When two processors are installed, balance the DIMMs across the two processors.
- . White DIMM slots denote the first slot to be populated in a channel.
- . Mixing of DIMM types (UDIMM, RDIMM, and LRDIMM) is not supported.
- . The maximum memory speed is a function of the memory type, memory configuration, and processor model.
- . The maximum memory capacity is a function of the number of DIMM slots on the platform, the largest DIMM capacity qualified on the platform, the number and model of installed processors qualified on the platform.

Memory

- . For details on the HPE Server Memory Options Population Rules, visit: http://www.hpe.com/docs/memory-population-rules
- . To realize the performance memory capabilities listed in this document, HPE DDR4 SmartMemory is required. For additional information, please see the **HPE DDR4 SmartMemory QuickSpecs**.

DIMM Type	Register DIMM (RDIMM)						
HPE SKU P/N	815097-B21	815098-B21	835955-B21	815100-B21			
SKU Description	HPE 8GB 1Rx8 PC4-2666V-R Kit	HPE 16GB 1Rx4 PC4-2666V-R Kit	HPE 16GB 2Rx8 PC4-2666V-R Kit	HPE 32GB 2Rx4 PC4- 2666V-R Kit			
DIMM Rank ->	Single Rank (1R)	Single Rank (1R)	Dual Rank (2R)	Dual Rank (2R)			
DIMM Capacity ->	8GB	16GB	16GB	32GB			
Voltage	1.2V	1.2V	1.2V	1.2V			
DRAM depth [bit]	1G	2G	1G	2G			
DRAM Width [bit]	x8	x4	x8	x4			
DRAM Density	8Gb	8Gb	8Gb	8Gb			
CAS Latency	19-19-19	19-19-19	19-19-19	19-19-19			
DIMM Native Speed (MT/s)	2666 MT/s	2666 MT/s	2666 MT/s	2666 MT/s			
Intel Xeon®Platinum 8	1xx Processors Office	cially Supported Mei	mory Speed (MT/s)				
1 DIMM Per Channel	2666 MT/s	2666 MT/s	2666 MT/s	2666 MT/s			
2 DIMM Per Channel	2666 MT/s	2666 MT/s	2666 MT/s	2666 MT/s			
Intel Xeon®Platinum 4	1xx/51xx/61xx Proce	ssors Officially Sup	ported Memory Spee	ed (MT/s)			
1 DIMM Per Channel	2400 MT/s	2400 MT/s	2400 MT/s	2400 MT/s			
2 DIMM Per Channel	2400 MT/s	2400 MT/s	2400 MT/s	2400 MT/s			
Intel Xeon®Platinum 3	1xx Processors Office	cially Supported Mei	mory Speed (MT/s)				
1 DIMM Per Channel	2133 MT/s	2133 MT/s	2133 MT/s	2133 MT/s			
2 DIMM Per Channel	2133 MT/s	2133 MT/s	2133 MT/s	2133 MT/s			
HPE Server Memory S	peed (MT/s): Intel Xe	on®Platinum 81xx I	Processors *				
1 DIMM Per Channel	2666 MT/s	2666 MT/s	2666 MT/s	2666 MT/s			
2 DIMM Per Channel	2666 MT/s	2666 MT/s	2666 MT/s	2666 MT/s			
HPE Server Memory S	peed (MT/s): Intel Xe	on®Platinum 41xx/5	51xx/61xx Processor	'S *			
1 DIMM Per Channel	2400 MT/s	2400 MT/s	2400 MT/s	2400 MT/s			
2 DIMM Per Channel	2400 MT/s	2400 MT/s	2400 MT/s	2400 MT/s			
HPE Server Memory S							
1 DIMM Per Channel	2133 MT/s	2133 MT/s	2133 MT/s	2133 MT/s			
2 DIMM Per Channel	2133 MT/s	2133 MT/s	2133 MT/s	2133 MT/s			

NOTE: The maximum memory speed is a function of the memory type, memory configuration, and processor model.

For details on the HPE Server Memory speed, visit: https://www.hpe.com/docs/memory-speed-table

Memory

DIMM Type	Load Reduced (LRDIMM)				
HPE SKU P/N	815101-B21	815102-B21			
	HPE 64GB 4Rx4 PC4-2666V-L	HPE 128GB 8Rx4 PC4-2666V-			
SKU Description	Kit	L Kit			
DIMM Rank ->	Quad Rank (4R)	Octal Rank (8R)			
DIMM Capacity ->	64GB	128GB			
Voltage	1.2V	1.2V			
DRAM depth [bit]	2G	2G			
DRAM Width [bit]	x4	x4			
DRAM Density	8Gb	8Gb			
CAS Latency	19-19-19	22-19-19			
DIMM Native Speed (MT/s)	2666	2666			
Intel Xeon® Platinum 81xx Prod	cessors Officially Supported Memor	ry Speed (MT/s)			
1 DIMM Per Channel	2666 MT/s	2666 MT/s			
2 DIMM Per Channel	2666 MT/s	2666 MT/s			
Intel Xeon® Gold/Silver 41xx/51	Ixx/61xx Processors Officially Supp	oorted Memory Speed (MT/s)			
1 DIMM Per Channel	2400 MT/s	2400 MT/s			
2 DIMM Per Channel	2400 MT/s	2400 MT/s			
Intel Xeon® Bronze 31xx Proce	ssors Officially Supported Memory	Speed (MT/s)			
1 DIMM Per Channel	2133 MT/s	2133 MT/s			
2 DIMM Per Channel	2133 MT/s	2133 MT/s			
HPE Server Memory Speed (M7	r/s): Intel Xeon® Platinum 81xx Pro	cessors *			
1 DIMM Per Channel	DIMM Per Channel 2666 MT/s 2666 MT				
2 DIMM Per Channel	2666 MT/s	2666 MT/s			
HPE Server Memory Speed (M7	T/s): Intel Xeon® Gold/Silver41xx/51	xx/61xx Processors *			
1 DIMM Per Channel	2400	2400			
2 DIMM Per Channel	2400	2400			
HPE Server Memory Speed (M	Г/s): Intel Xeon® Bronze 31xx Proc	essors *			
1 DIMM Per Channel	2133 MT/s	2133 MT/s			
2 DIMM Per Channel	2133 MT/s	2133 MT/s			

NOTE: The maximum memory speed is a function of the memory type, memory configuration, and processor model.

For details on the HPE Server Memory speed, visit: https://www.hpe.com/docs/memory-speed-table

Standard and Maximum Memory Capacity (Pre-configured Models)

Pre Configured Models	Standard Memory	Maximum Memory Plus Optional Memory	Standard Memory Replaced with Optional Memory
3106	16 GB (1x16 GB RDIMM DR)	384 GB (24x 16 GB)	3072 GB (24x 128 GB)
4110	32 GB (2x16 GB RDIMM DR)	384 GB (24x 16 GB)	3072 GB (24x 128 GB)
4114	32 GB (2x16 GB RDIMM DR)	384 GB (24x 16 GB)	3072 GB (24x 128 GB)
5118	64 GB (2x32 GB RDIMM DR)	768 GB (24x 32 GB)	3072 GB (24x 128 GB)
6130	64 GB (2x32 GB RDIMM DR)	768 GB (24x 32 GB)	3072 GB (24x 128 GB)

Memory

NOTE: 128 GB coming 2H 2017.

DDR4 memory options part number decoder

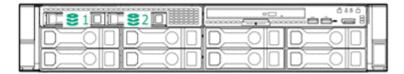
NOTE: Capacity references are rounded to the common gigabyte (GB) values.

- 8GB = 8,192 MB
- 16GB = 16,384 MB
- 32GB = 32,768 MB
- 64GB = 65,536 MB

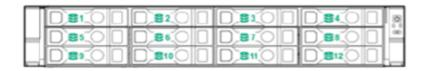
For more information on memory, please see the Memory Quickspecs: HPE DDR4 SmartMemory

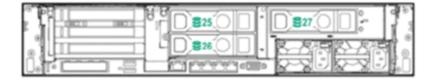
Storage

8LFF chassis with Universal media bay and optional 2SFF and optical drive shown

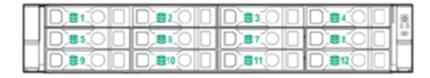


12 LFF + 3 rear LFF drives



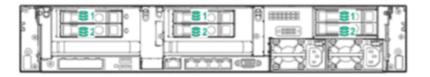


12 LFF + 2 rear SFF drives





6 rear SFF drives



Storage

24 SFF + rear 2 SFF drives





Technical Specifications

System Unit

Dimensions 8.73 x 44.55 x 67.94

cm 3.44 x 17.54 x

26.75 in

8.73 x 44.55 x 73.02

cm 3.44 x 17.54 x

28.75 in

Weight (approximate) 14.9 kg Minimum: 8 SFF chassis with 1x SFF HDD and 7 HDD

32.75 lb

blanks, 2x Drive Bay blanks, 1x processor including

standard heatsink, 1x power supply (plus blank), 1x Smart

Array, 1x Riser installed, cables for the above)

23.6 kg Maximum: 12 LFF hard drives (no rear drives), 2x

SFF Drives:

LFF Drives:

51.5 lb

processors, 2x power supplies, 1x Smart Array, 2x Risers

installed)

Input Requirements

(per power supply)

Rated Line Voltage

100 to 120 VAC

200 to 240 VAC

BTU Rating

Maximum

For 800W Power Supply: 3207 BTU/hr (at 100 VAC), 3071 BTU/hr (at 200 VAC), 3112 BTU/hr (at 240 VAC) for China

Only

For 500W Power Supply: 1979 BTU/hr (at 100 VAC), 1911 BTU/hr (at 200 VAC), 1965 BTU/hr (at 240 VAC) for China

Only

Power Supply Output

(per power supply)

Rated Steady-State

Power

For 1400W Power Supply: 1400W (at 240 VAC), 1400W

(at 240 VAC)

For 800W Power Supply: 800W (at 100 VAC), 800W (at 240 VAC), 800W (at 240 VAC) input for China only For 500W Power Supply: 500W (at 100 VAC), 500W (at

240 VAC), 500W (at 240 VAC) input for China only

Maximum Peak

Power

For 1400W Power Supply: 1400W (at 200 to 240 1VAC),

1400W (at 240 VAC) input for China only

For 800W Power Supply: 800W (at 100 to 127 VAC), 800W (at 200 to 240 1VAC), 800W (at 240 VAC) input for

China only

For 500W Power Supply: 500W (at 100 to 127 VAC), 500W (at 200 to 240 VAC), 500W (at 240 VAC) input for

China only

System Inlet Temperature

Standard Operating

Temperature

10° to 35°C (50° to 95°F)at sea level with an altitude derating of 1.0°C per every 305 m (1.8°F per every 1000 ft) above sea level to a maximum of 3050 m (10,000 ft), no direct sustained sunlight. Maximum rate of change is 20°C/hr (36°F/hr). The upper limit and rate of change may be limited by the type and number of options installed.

System performance during standard operating support may be reduced if operating with a fan fault or above 30°C

(86°F).

Extended Ambient

Operating Temperature

For approved hardware configurations, the supported system inlet range is extended to be: 5° to 10°C (41° to 50°F) and 35° to 40°C (95° to 104°F) at sea level with an altitude derating of 1.0°C per every 175 m (1.8°F per every 574 ft) above 900 m (2953 ft) to a maximum of 3050 m (10,000 ft). The approved hardware configurations for this

Technical Specifications

system are listed at the URL:

http://www.hpe.com/servers/ashrae

For approved hardware configurations, the supported system inlet range is extended to be: 40° to 45°C (104° to 113°F) at sea level with an altitude derating of 1.0°C per every 125 m (1.8°F per every 410 ft) above 900 m (2953 ft) to a maximum of 3050 m (10,000 ft). The approved hardware configurations for this system are listed at the URL:

http://www.hpe.com/servers/ashrae

System performance may be reduced if operating in the extended ambient operating range or with a fan fault.

Non-operating -30° to 60°C (-22° to 140°F). Maximum rate of change is

20°C/hr (36°F/hr).

Relative Humidity Operating 8% to 90% - Relative humidity (Rh), 28°C maximum wet

bulb temperature, non-condensing.

(non-condensing) Non-operating 5 to 95% relative humidity (Rh), 38.7°C (101.7°F)

maximum wet bulb temperature, non-condensing..

Altitude Operating 3050 m (10,000 ft). This value may be limited by the type

and number of options installed. Maximum allowable altitude change rate is 457 m/min (1500 ft/min).

Non-operating 9144 m (30,000 ft). Maximum allowable altitude change

rate is 457 m/min (1500 ft/min).

Acoustic Noise

Listed are the declared A-Weighted sound power levels (L_{WAd}) and declared average bystander position A-Weighted sound pressure levels (L_{pAm}) when the product is operating in a 23°C ambient environment. Noise emissions were measured in accordance with ISO 7779 (ECMA 74) and declared in accordance with ISO 9296 (ECMA 109). The listed sound levels apply to standard shipping configurations. Additional options may result in increased sound levels. Please have your HPE representative provide information from the HPE EMESC website for further technical details regarding the configurations listed below.

Idle

LWAd 4.7 B Entry

4.9 B Base

4.8 B Perf

LpAm 31 dBA Entry

34 dBA Base

33 dBA Perf

Operating

LWAd 4.7 B Entry

4.9 B Base

4.8 B Perf

LpAm 31 dBA Entry

34 dBA Base

33 dBA Perf

NOTE: Acoustics levels presented here are generated by the test configuration only. Acoustics levels will vary depending on system configuration. Values are subject to change without notification and are for reference only.

NOTE: Product conformance to cited product specifications is based on sample

Technical Specifications

(type) testing, evaluation, or assessment. This product or family of products is eligible to bear the appropriate compliance logos and statements.

NOTE: The Listed sound levels apply to standard shipping configurations.

Additional options may result in increased sound levels.

Emissions Classification (EMC) -Regulatory Information To view the regulatory information for your product, view the Safety and Compliance Information for Server, Storage, Power, Networking, and Rack Products, available at the Hewlett Packard Enterprise Support Center:

http://www.hpe.com/support/Safety-Compliance-EnterpriseProducts

For information on the HPE Smart Array E208i-a SR Gen10 Controller please refer to their **QuickSpecs**.

For information on the HPE Smart Array E208i-p SR Gen10 Controller please refer to their **QuickSpecs**.

For information on the HPE Smart Array E208e-p SR Gen10 Controller please refer to their **QuickSpecs**.

For information on the HPE Smart Array P408i-a SR Gen10 Controller please refer to their **QuickSpecs**.

For information on the HPE Smart Array P408i-p SR Gen10 Controller please refer to their **QuickSpecs**.

For information on the HPE Smart Array P408e-p SR Gen10 Controller please refer to their **QuickSpecs**.

For information on the HPE Smart Array P816i-a SR Gen10 Controller please refer to their **QuickSpecs**.

Environmentfriendly Products and Approach

End-of-life Management and Recycling Hewlett Packard Enterprise offers <u>end-of-life product return</u>, <u>trade-in</u>, <u>and recycling programs</u>, in many geographic areas, for our products. Products returned to Hewlett Packard Enterprise will be recycled, recovered or disposed of in a responsible manner.

The EU WEEE directive (2002/95/EC) requires manufacturers to provide treatment information for each product type for use by treatment facilities. This information (product disassembly instructions) is posted on the Hewlett Packard Enterprise web site. These instructions may be used by recyclers and other WEEE treatment facilities as well as Hewlett Packard Enterprise OEM customers who integrate and re-sell Hewlett Packard Enterprise equipment.

Summary of Changes

Date	Version History	Action	Description of Change
11-Jul-2017	Version 1	New	New QuickSpecs.



© Copyright 2017 Hewlett Packard Enterprise Development LP. The information contained herein is subject to change without notice. The only warranties for Hewlett Packard Enterprise products and services are set forth in the express warranty statements accompanying such products and services. Nothing herein should be construed as constituting an additional warranty. Hewlett Packard Enterprise shall not be liable for technical or editorial errors or omissions contained herein.

Intel® and Xeon® are registered trademarks of Intel Corporation in the U.S. and other countries.

Microsoft®, Windows®, and Windows Server® are U.S. registered trademarks of the Microsoft group of companies.

For hard drives, 1GB = 1 billion bytes. Actual formatted capacity is less

a00008180 - 15930 - Worldwide - V1 - 11-July-2017

