

ZD510







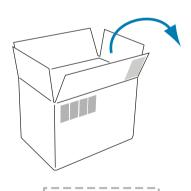
www.zebra.com/setup

Download and Install Zebra Setup Utilities Includes Windows Printer Driver Files





Setup Your Printer http://www.zebra.com/zd510-info

















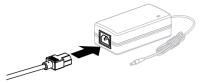






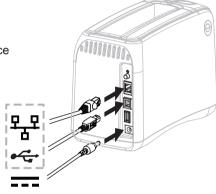








Connect power and interface

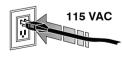




Connect to AC and power ON







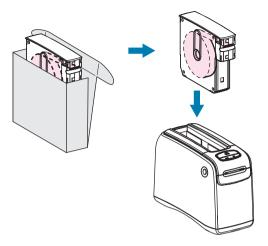








Load Media



Operation



= Ready



Pause/Feed

Eject



Media Low





Media Out =



Special Conditions



= Preparing to Print



= 2 Blinks = Paused



= WiFi Option Connected, Good Signal



= WiFi Option Connected, Weak Signal

If Cartridge is manually ejected

Don't Pull



Cut



See User Guide for other conditions

http://www.zebra.com/zd510-info

Learn About Genuine Zebra Supplies



http://www.zebra.com/supplies









